PZT

Invesco New York AMT-Free Municipal Bond ETF

Invesco

Fund description

The Invesco New York AMT-Free Municipal Bond ETF (Fund) is based on The ICE BofAML New York Long-Term Core Plus Municipal Securities Index (Index). The Fund generally will invest at least 80% of its total assets in municipal securities that comprise the Index and that also are exempt from the federal alternative minimum tax. The Index is composed of US dollar-denominated, investment grade, tax-exempt debt publicly issued by New York or any US territory, or their political subdivisions, in the US domestic market with a term of at least 15 years remaining to final maturity. The Index is adjusted monthly and its constituents are capitalization-weighted based on their current amount outstanding. The Fund does not purchase all of the securities in the Index; instead, the Fund utilizes a "sampling" methodology to seek to achieve its investment objective. The Fund and the Index are rebalanced and reconstituted monthly.

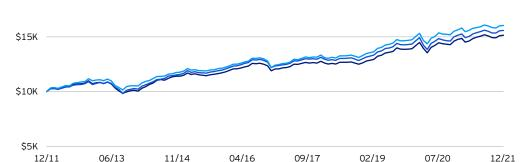
ETF Information

Fund Name	Invesco N	ew York AMT-Free
	N	Junicipal Bond ETF
Fund Ticker		PZT
CUSIP		46138E529
Intraday NAV		PZTIV
30 Day SEC Unsubsi	dized Yield	1.20%
30 day SEC Yield		1.20%
Holdings		82
Management Fee		0.28%
Total Expense Ratio		0.28%
Effective duration (Y	rs.)	8.60
Listing Exchange	·	NYSE Arca

Underlying I	ndex Data
Index Provide	er ICE Data Indices, LLC
Index	ICE BofA New York Long-Term Core
Name	Plus Municipal Securities Index
Index Ticker	UNYP

Growth of \$10,000

- Invesco New York AMT-Free Municipal Bond ETF: \$15,149
- ICE BofA New York Long-Term Core Plus Municipal Securities Index: \$15,597
- Bloomberg Municipal 20 Year Bond Index: \$16,046



Data beginning 10 years prior to the ending date of December 31, 2021. Fund performance shown at NAV. ICE BofAML New York Long-Term Core Plus Municipal Securities Index performance prior to 5/29/2009 reflects that of the original Underlying Index, BofA Merrill Lynch New York Insured Long-Term Core Municipal Securities Index. From 5/29/2009 to 7/7/2014, performance reflects that of the previous Underlying Index, The BofA Merrill Lynch New York Insured Long-Term Core Plus Municipal Securities Index. From 7/8/2014 forward, performance reflects that of the Underlying Index, The ICE BofAML New York Long-Term Core Plus Municipal Securities Index AND IS NOT INTENDED FOR ANY THIRD PARTY USE. Blended index performance applies only to the Growth of \$10,000.

Performance as at December 31, 2021

Performance (%)						Fund
	YTD	1Y	3Y	5Y	10Y	Inception
ETF - NAV	2.52	2.52	5.78	4.65	4.24	4.08
ETF - Market Price	2.32	2.32	5.79	4.57	4.22	4.00
Underlying Index	2.89	2.89	5.81	4.79	-	-
Benchmark ¹	2.53	2.53	5.97	5.27	4.84	5.17

Calendar year performance (%)

	2021	2020	2019	2018	2017	2016	2015	2014	2013	2012
ETF - NAV	2.52	6.10	8.81	0.23	5.82	1.06	3.82	14.41	-6.27	7.23
Underlying Index	2.89	5.69	8.93	0.25	6.39	1.14	4.52	14.06	-	-
Benchmark ¹	2.53	6.19	9.29	1.08	7.47	0.49	3.93	13.03	-4.42	10.01

Returns less than one year are cumulative. Performance data quoted represents past performance. Past performance is not a guarantee of future results; current performance may be higher or lower than performance quoted. Investment returns and principal value will fluctuate and Shares, when redeemed, may be worth more or less than their original cost. See invesco.com to find the most recent month-end performance numbers. Market returns are based on the midpoint of the bid/ask spread at 4 p.m. ET and do not represent the returns an investor would receive if shares were traded at other times. Fund performance reflects fee waivers, absent which, performance data quoted would have been lower.

Fund inception: October 11, 2007

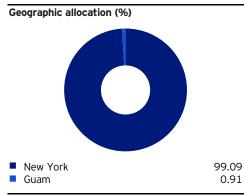
Not a Deposit Not FDIC Insured Not Guaranteed by the Bank May Lose Value Not Insured by any Federal Government Agency

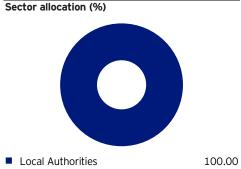
Shares are not individually redeemable and owners of the Shares may acquire those Shares from the Fund and tender those Shares for redemption to the Fund in Creation Unit aggregations only, typically consisting of 50,000 Shares.

Index returns do not represent Fund returns. An investor cannot invest directly in an index. Neither the underlying Index nor the benchmark indexes charge management fees or brokerage expenses, and no such fees or expenses were deducted from the performance shown; nor do any of the indexes lend securities, and no revenues from securities lending were added to the performance shown. In addition, the results actual investors might have achieved would have differed from those shown because of differences in the timing, amounts of their investments, and fees and expenses associated with an investment in the Fund. The ICE BofAML New York Long-Term Core Plus Municipal Securities Index is composed of US dollar-denominated, investment grade, tax-exempt debt publicly issued by New York or any US territory, or their political subdivisions, in the US domestic market with a term of at least 15 years remaining to final maturity. The Index is adjusted monthly and its constituents are capitalization-weighted based on their current amount outstanding.

The BofA Merrill Lynch New York Insured Long-Term Core Municipal Securities Index is designed to track the performance of US dollar-denominated, investment- grade, insured, tax-exempt debt publicly issued by New York or Puerto Rico or their political subdivisions.

 1 Bloomberg Municipal Bond 20 Year Index is an unmanaged index of municipal bonds with remaining maturities of 17 to 22 years.





Top ETF holdings (%)		(Total hold	ings: 82)
Name	Coupon	Maturity	Weight
New York State Dormitory Authority	4.00	Feb 15, 2044	4.02
Triborough Bridge & Tunnel Authority	5.00	Nov 15, 2051	2.79
Battery Park City Authority	5.00	Nov 01, 2049	2.79
City of New York NY	5.00	Jun 15, 2048	2.26
City of New York NY	5.00	Oct 01, 2039	2.21
Utility Debt Securitization Authority	5.00	Dec 15, 2038	2.16
Triborough Bridge & Tunnel Authority	4.00	May 15, 2046	2.07
New York State Urban Development Corp	4.00	Mar 15, 2044	2.07
Brooklyn Arena Local Development Corp	5.00	Jul 15, 2042	2.05
City of New York NY	4.00	Dec 01, 2043	1.99
Please see the website for complete holdings information	Holdings are subject t	o change Cash is evol	ludod

Please see the website for complete holdings information. Holdings are subject to change. Cash is excluded from the credit rating quality allocations table below.

Credit ratings (%)		Maturity (%)	
AAA	17.72	> 5 years	100.00
AA	63.38		
A	13.87		
BBB	2.51		
BB	2.52		

nvestment risk

There are risks involved with investing in ETFs, including possible loss of money. Shares are not actively managed and are subject to risks similar to those of stocks, including those regarding short selling and margin maintenance requirements. Ordinary brokerage commissions apply. The Fund's return may not match the return of the Underlying Index. The Fund is subject to certain other risks. Please see the current prospectus for more information regarding the risk associated with an investment in the Fund.

There is no guarantee that the Fund's income will be exempt from federal and state income taxes.

An issuer may be unable to meet interest and/or principal payments, thereby causing its instruments to decrease in value and lowering the issuer's credit rating.

Reinvestment risk is the risk that a bond's cash flows (coupon income and principal repayment) will be reinvested at an interest rate below that on the original bond.

Municipal securities are subject to the risk that legislative or economic conditions could affect an issuer's ability to make payments of principal and/ or interest. Municipal insurance doesn't protest against losses in the Fund.

Investments focused in a particular industry or sector are subject to greater risk, and are more greatly impacted by market volatility, than more diversified investments.

The Fund currently intends to effect creations and redemptions principally for cash, rather than principally inkind because of the nature of the Fund's investments. As such, investments in the Fund may be less tax efficient than investments in ETFs that create and redeem in-kind.

New York's economic problems increase the risk of investing in New York municipal obligations, including the risk of potential issuer default, heightens the risk that the prices of New York municipal obligations, and the Fund's net asset value, will experience greater volatility. See the prospectus for more information.

Interest rate risk refers to the risk that bond prices generally fall as interest rates rise and vice versa.

The Fund's use of a representative sampling approach will result in its holding a smaller number of securities than are in the underlying Index, and may be subject to greater volatility.

The Fund is non-diversified and may experience greater volatility than a more diversified investment.

Important information

"ICE BofAML," "The ICE BofAML New York Insured Long-Term Core Plus Municipal Securities Index^{SMII} and "ICE BofAML New York Long-Term Core Plus Municipal Securities Index" are reprinted with permission. $^{\circ}$ Copyright 2017 ICE Data Indices, LLC ("ICE BofAML"). All rights reserved. "ICE BofAML," "The ICE BofAML New York Insured Long-Term Core Plus Municipal Securities Index^{SMII} and "ICE BofAML New York Long-Term Core Plus Municipal Securities Index" are service marks of ICE BofAML and/or its affiliates and have been licensed for use for certain purposes by Invesco on behalf of the Invesco New York AMT-Free Municipal Bond ETF that is based on The ICE BofAML New York Long-Term Core Plus Municipal Securities IndexSM, and is not issued, sponsored, endorsed or promoted by ICE BofAML and/or ICE BofAML's affiliates nor is ICE BofAML and/or ICE BofAML's affiliates an adviser to the Invesco New York AMT-Free Municipal Bond ETF. ICE BofAML and ICE BofAML's affiliates make no representation, express or implied, regarding the advisability of investing in the Invesco New York AMT-Free Municipal Bond ETF or The ICE BofAML New York Long-Term Core Plus Municipal Securities Index[™] and do not quarantee the quality, accuracy or completeness of The ICE BofAML New York Long-Term Core Plus Municipal Securities IndexSM, index values or any index related data included herein, provided herewith or derived therefrom and assume no liability in connection with their use. As the index provider, ICE BofAML is licensing certain trademarks, The ICE BofAML New York Long- Term Core Plus Municipal Securities IndexSM and trade names that are composed by ICE BofAML without regard to Invesco, the Invesco New York AMT-Free Municipal Bond ETF or any investor. ICE BofAML and ICE BofAML's affiliates do not provide investment advice to Invesco or the Invesco New York AMT-Free Municipal Bond ETF and are not responsible for the performance of the Invesco New York AMT-Free Municipal Bond ETF.

The ICE BofAML New York Insured Long-Term Core Plus Municipal Securities Index and the ICE BofAML New York Insured Long-Term Core Plus Municipal Securities Index are designed to track the performance of US dollar-denominated, investment-grade, insured tax-exempt debt publicly issued by New York or US territories, including Puerto Rico or their political subdivisions in the US domestic market. The Bloomberg Barclays Municipal Bond 20 Year Index is an unmanaged index of municipal bonds with a remaining maturity of 17 to 22 years.

This does not constitute a recommendation of any investment strategy or product for a particular investor. Investors should consult a financial professional before making any investment decisions.

Before investing, investors should carefully read the prospectus and consider the investment objectives, risks, charges and expenses. For this and more complete information about the fund, investors should ask their financial professionals for a prospectus or download one at invesco.com

Note: Not all products available through all firms or in all jurisdictions.

Glossary

30 Day SEC Unsubsidized Yield reflects the 30-day yield if the investment adviser were not waiving all or part of its fee or reimbursing the fund for part of its expenses. Total return would have also been lower in the absence of these temporary reimbursements or waivers.

30 Day SEC Yield is based on a 30-day period and is computed by dividing the net investment income per share earned during the period by the maximum offering price per share on the last day of the period.

Credit ratings are assigned by Nationally Recognized Statistical Rating Organizations based on assessment of the credit worthiness of the underlying bond issuers. The ratings range from AAA (highest) to D (lowest) and are subject to change. Not rated indicates the debtor was not rated, and should not be interpreted as indicating low quality. Futures and other derivatives are not eligible for assigned credit ratings by any NRSRO and are excluded from quality allocations. For more information on rating methodologies, please visit the following NRSRO websites: standardandpoors.com and select "Understanding Ratings" under Rating Resources and moodys.com and select "Rating Methodologies" under Research and Ratings. Source: Standard & Poor's and Moody's, as applicable.

Effective Duration is a measure of a bond's sensitivity to interest rate changes that reflects the change in a bond's price given a change in yield. This duration measure is appropriate for bonds with embedded options.

Intraday NAV is a symbol representing estimated fair value based on the most recent intraday price of underlying assets.