

### **2020 Prospectus**

#### iShares, Inc.

• iShares MSCI Germany ETF | EWG | NYSE ARCA

Beginning on January 1, 2021, as permitted by regulations adopted by the Securities and Exchange Commission ("SEC"), paper copies of the Fund's shareholder reports will no longer be sent by mail, unless you specifically request paper copies of the reports from your financial intermediary, such as a broker-dealer or bank. Instead, the reports will be made available on a website, and you will be notified by mail each time a report is posted and provided with a website link to access the report.

If you already elected to receive shareholder reports electronically, you will not be affected by this change and you need not take any action. If you hold accounts through a financial intermediary, you may contact your financial intermediary to enroll in electronic delivery. Please note that not all financial intermediaries may offer this service.

You may elect to receive all future reports in paper free of charge. If you hold accounts through a financial intermediary, you can follow the instructions included with this disclosure, if applicable, or contact your financial intermediary to request that you continue to receive paper copies of your shareholder reports. Please note that not all financial intermediaries may offer this service. Your election to receive reports in paper will apply to all funds held with your financial intermediary.

The SEC has not approved or disapproved these securities or passed upon the adequacy of this prospectus. Any representation to the contrary is a criminal offense.



iShares, Inc. iShares Trust

Supplement dated May 3, 2021 (the "Supplement") to the Summary Prospectus (the "Summary Prospectus"),
Prospectus (the "Prospectus") and
Statement of Additional Information ("SAI")
for each of the Funds listed below (each, a "Fund")

The information in this Supplement updates information in, and should be read in conjunction with, each Fund's Summary Prospectus, Prospectus and SAI.

Change in each Fund's "Principal Investment Strategies"

The following paragraph of the section of the Summary Prospectus and Prospectus entitled "Principal Investment Strategies" for each of the Funds listed in Appendix A, except for the iShares ESG Advanced MSCI EAFE ETF, iShares ESG Aware MSCI EAFE ETF, iShares ESG Advanced MSCI EM ETF, iShares ESG MSCI EM Leaders ETF and iShares ESG Aware MSCI EM ETF, shall be deleted in its entirety and replaced with the following:

The Fund generally will invest at least 80% of its assets in the component securities of its underlying index and in investments that have economic characteristics that are substantially identical to the component securities of its Underlying Index (*i.e.*, depositary receipts representing securities of the Underlying Index) and may invest up to 20% of its assets in certain futures, options and swap contracts, cash and cash equivalents, including shares of money market funds advised by BFA or its affiliates ("BlackRock Cash Funds"), as well as in securities not included in the Underlying Index, but which BFA believes will help the Fund track the Underlying Index. The Fund seeks to track the investment results of the Underlying Index before fees and expenses of the Fund

Change in each Fund's "Summary of Principal Risks"

The "Tracking Error Risk" paragraph of the section of the Summary Prospectus and Prospectus entitled "Summary of Principal Risks" for each of the Funds shall be amended to add the following:

Tracking error may occur due to differences between the methodologies used in calculating the index value and determining the Fund's NAV.

Change in each Fund's "Further Discussion of Principal Risks"

The paragraph entitled "Tracking Error Risk" in the section of the Prospectus entitled "Further Discussion of Principal Risks" for each of the Funds shall be amended to add the following:

Tracking error may occur due to differences between the methodologies used in calculating the index value and determining the Fund's NAV.

Change in each Fund's "Shareholder Information"

The paragraphs entitled "Determination of Net Asset Value" of the section of the Prospectus entitled "Shareholder Information" for each of the Funds shall be deleted in its entirety and replaced with the following:

Determination of Net Asset Value. The NAV of the Fund normally is determined once daily Monday through Friday, generally as of the close of regular trading hours of the New York Stock Exchange ("NYSE") (normally 4:00 p.m., Eastern time) on each day that the NYSE is open for trading, based on prices at the time of closing, provided that any Fund assets or liabilities denominated in currencies other than the U.S. dollar are translated into U.S. dollars at the prevailing market rates on the date of valuation as quoted by one or more data service providers. The NAV of the Fund is calculated by dividing the value of the net assets of the Fund (i.e., the value of its total assets less total liabilities) by the total number of outstanding shares of the Fund, generally rounded to the nearest cent.

The value of the securities and other assets and liabilities held by the Fund are determined pursuant to valuation policies and procedures approved by the Board.

Equity securities and other equity instruments for which market quotations are readily available are valued at market value, which is generally determined using the last reported official closing price or, if a reported closing price is not available, the last traded price on the exchange or market on which the security or instrument is primarily traded at the time of valuation. Shares of underlying open-end funds (including money market funds) are valued at net asset value. Shares of underlying exchange-traded closed-end funds or other ETFs are valued at their most recent closing price.

Generally, trading in non-U.S. securities and money market instruments is substantially completed each day at various times prior to the close of

business on the NYSE. The values of such securities used in computing the NAV of the Fund are determined as of such times.

When market quotations are not readily available or are believed by BlackRock to be unreliable, the Fund's investments are valued at fair value. Fair value determinations are made by BlackRock in accordance with policies and procedures approved by the Board. BlackRock may conclude that a market quotation is not readily available or is unreliable if a security or other asset or liability does not have a price source due to its lack of trading or other reasons, if a market quotation differs significantly from recent price quotations or otherwise no longer appears to reflect fair value, where the security or other asset or liability is thinly traded, when there is a significant event subsequent to the most recent market quotation, or if the trading market on which a security is listed is suspended or closed and no appropriate alternative trading market is available. A "significant event" is deemed to occur if BlackRock determines, in its reasonable business judgment prior to or at the time of pricing the Fund's assets or liabilities, that the event is likely to cause a material change to the closing market price of one or more assets held by, or liabilities of, the Fund.

For certain foreign assets, a third-party vendor supplies evaluated, systematic fair value pricing based upon the movement of a proprietary multi-factor model after the relevant foreign markets have closed. This systematic fair value pricing methodology is designed to correlate the prices of foreign assets in one or more non-U.S. markets following the close of the local markets to the prices that might have prevailed as of a Fund's pricing time.

Fair value represents a good faith approximation of the value of an asset or liability. The fair value of an asset or liability held by the Fund is the amount the Fund might reasonably expect to receive from the current sale of that asset or the cost to extinguish that liability in an arm's-length transaction. Valuing the Fund's investments using fair value pricing will result in prices that may differ from current market valuations and that may not be the prices at which those investments could have been sold during the period in which the particular fair values were used. Use of fair value prices and certain current market valuations could result in a difference between the prices used to calculate the Fund's NAV and the prices used by the Underlying Index, which, in turn, could result in a difference between the Fund's performance and the performance of the Underlying Index.

Change in each Fund's "Determination of Net Asset Value"

The section entitled "Determination of Net Asset Value" of the SAI for each of the Funds shall be deleted in its entirety and replaced with the following:

#### **Determination of Net Asset Value**

**Valuation of Shares.** The NAV for each Fund is generally calculated as of the close of regular trading hours on the New York Stock Exchange ("NYSE") NYSE (currently 4:00 p.m. Eastern Time) on each business day the NYSE is open. Valuation of assets held by a Fund is as follows:

**Equity Investments.** Equity securities traded on a recognized securities exchange (e.g., NYSE), on separate trading boards of a securities exchange or through a market system that provides contemporaneous transaction pricing information (each an "Exchange") are valued using information obtained via independent pricing services, generally at the closing price or if an Exchange closing price is not available, the last traded price on that Exchange prior to the time as of which the assets or liabilities are valued. However, under certain circumstances, other means of determining current market value may be used. If an equity security is traded on more than one Exchange, the current market value of the security where it is primarily traded generally will be used. In the event that there are no sales involving an equity security held by a Fund on a day on which a Fund values such security, the prior day's price will be used, unless BlackRock determines that such prior day's price no longer reflects the fair value of the security, in which case such asset would be treated as a Fair Valued Asset (as defined below).

Fixed-Income Investments. Fixed-income securities for which market quotations are readily available are generally valued using such securities' current market value. A Fund values fixed-income portfolio securities using the last available bid prices or current market quotations provided by dealers or prices (including evaluated prices) supplied by the Fund's approved independent third-party pricing services, each in accordance with the policies and procedures approved by the Funds' Board (the "Valuation Procedures"). The pricing services may use matrix pricing or valuation models that utilize certain inputs and assumptions to derive values, including transaction data (e.g., recent representative bids and offers), credit quality information, perceived market movements, news, and other relevant information and by other methods, which may include consideration of: yields or prices of securities of comparable quality, coupon, maturity and type; indications as to values from dealers; general market conditions; and/or

other factors and assumptions. Pricing services generally value fixed-income securities assuming orderly transactions of an institutional round lot size, but the Fund may hold or transact in such securities in smaller, odd lot sizes. Odd lots may trade at lower prices than institutional round lots. The amortized cost method of valuation may be used with respect to debt obligations with 60 days or less remaining to maturity unless such method does not represent fair value. Certain fixed-income investments, including asset-backed and mortgage related securities, may be valued based on valuation models that consider the estimated cash flows of each tranche of the issuer, establish a benchmark yield and develop an estimated tranche specific spread to the benchmark yield based on the unique attributes of the tranche.

Options, Futures, Swaps and Other Derivatives. Exchange-traded equity options for which market quotations are readily available are valued at the mean of the last bid and ask prices as quoted on the Exchange or the board of trade on which such options are traded. In the event that there is no mean price available for an exchange traded equity option held by a Fund on a day on which the Fund values such option, the last bid (long positions) or ask (short positions) price, if available, will be used as the value of such option. If no bid or ask price is available on a day on which a Fund values such option, the prior day's price will be used, unless BlackRock determines that such prior day's price no longer reflects the fair value of the option, in which case such option will be treated as a fair value asset. OTC derivatives may be valued using a mathematical model which may incorporate a number of market data factors. Financial futures contracts and options thereon, which are traded on exchanges, are valued at their last sale price or settle price as of the close of such exchanges. Swap agreements and other derivatives are generally valued daily based upon quotations from market makers or by a pricing service in accordance with the Valuation Procedures.

**Underlying Funds.** Shares of underlying open-end funds (including money market funds) are valued at NAV. Shares of underlying exchange-traded closed-end funds or other ETFs will be valued at their most recent closing price.

#### General Valuation Information

Prices obtained from independent third-party pricing services, broker-dealers or market makers to value each Fund's securities and other assets and liabilities are based on information available at the time the Fund values its assets and liabilities. In the event that a pricing service quotation is revised or updated subsequent to the day on which the Fund valued such security, the revised pricing service quotation

generally will be applied prospectively. Such determination will be made considering pertinent facts and circumstances surrounding the revision.

The price the Fund could receive upon the sale of any particular portfolio investment may differ from the Fund's valuation of the investment, particularly for assets that trade in thin or volatile markets or that are valued using a fair valuation methodology or a price provided by an independent pricing service. As a result, the price received upon the sale of an investment may be less than the value ascribed by the Fund, and the Fund could realize a greater than expected loss or lesser than expected gain upon the sale of the investment. The Fund's ability to value its investment may also be impacted by technological issues and/or errors by pricing services or other third-party service providers.

All cash, receivables and current payables are carried on a Fund's books at their fair value.

In the event that application of the methods of valuation discussed above result in a price for a security which is deemed not to be representative of the fair market value of such security, the security will be valued by, under the direction of or in accordance with a method approved by the Fund's Board as reflecting fair value. All other assets and liabilities (including securities for which market quotations are not readily available) held by a Fund (including restricted securities) are valued at fair value as determined in good faith by the Board or BlackRock's Valuation Committee (the "Valuation Committee") (its delegate) pursuant to the Valuation Procedures. Any assets and liabilities which are denominated in a foreign currency are translated into U.S. dollars at the prevailing market rates.

Use of fair value prices and certain current market valuations could result in a difference between the prices used to calculate a Fund's NAV and the prices used in its Underlying Index, which, in turn, could result in a difference between a Fund's performance and the performance of its Underlying Index.

Fair Value. When market quotations are not readily available or are believed by BlackRock to be unreliable, a Fund's investments are valued at fair value ("Fair Value Assets"). Fair Value Assets are valued by BlackRock in accordance with the Valuation Procedures. BlackRock may reasonably conclude that a market quotation is not readily available or is unreliable if, among other things, a security or other asset or liability does not have a price source due to its complete lack of trading, if BlackRock believes a market quotation from a broker-dealer or other source is unreliable (e.g., where it varies significantly from a recent

trade, or no longer reflects the fair value of the security or other asset or liability subsequent to the most recent market quotation), or where the security or other asset or liability is only thinly traded or due to the occurrence of a significant event subsequent to the most recent market quotation. For this purpose, a "significant event" is deemed to occur if BlackRock determines, in its reasonable business judgment, that an event has occurred after the close of trading for an asset or liability but prior to or at the time of pricing a Fund's assets or liabilities, is likely to cause a material change to the last exchange closing price or closing market price of one or more assets held by, or liabilities of, the Fund. On any day the NYSE is open and a foreign market or the primary exchange on which a foreign asset or liability is traded is closed, such asset or liability will be valued using the prior day's price, provided that BlackRock is not aware of any significant event or other information that would cause such price to no longer reflect the fair value of the asset or liability, in which case such asset or liability would be treated as a Fair Value Asset. For certain foreign assets, a third-party vendor supplies evaluated, systematic fair value pricing based upon the movement of a proprietary multi-factor model after the relevant foreign markets have closed. This systematic fair value pricing methodology is designed to correlate the prices of foreign assets in one or more non-U.S. markets following the close of the local markets to the prices that might have prevailed as of a Fund's pricing time.

BlackRock, with input from portfolio management, will submit its recommendations regarding the valuation and/or valuation methodologies for Fair Value Assets to the Valuation Committee. The Valuation Committee may accept, modify or reject any recommendations. In addition, the Funds' accounting agent periodically endeavors to confirm the prices it receives from all third-party pricing services, index providers and broker-dealers, and, with the assistance of BlackRock, to regularly evaluate the values assigned to the securities and other assets and liabilities of the Funds. The pricing of all Fair Value Assets is subsequently reported to the Board or a committee thereof.

When determining the price for a Fair Value Asset, the Valuation Committee will seek to determine the price that a Fund might reasonably expect to receive from the current sale of that asset or liability in an arm's-length transaction on the date on which the asset or liability is being valued, and does not seek to determine the price a Fund might reasonably expect to receive for selling an asset or liability at a later time or if it holds the asset or liability to maturity. Fair value determinations will be based upon all available factors that the Valuation Committee deems relevant at the time of the determination.

and may be based on analytical values determined by BlackRock using proprietary or third-party valuation models.

Fair value represents a good faith approximation of the value of an asset or liability. When determining the fair value of an investment, one or more fair value methodologies may be used (depending on certain factors, including the asset type). For example, the investment may be initially priced based on the original cost of the investment or, alternatively, using proprietary or third-party models that may rely upon one or more unobservable inputs. Prices of actual, executed or historical transactions in the relevant investment (or comparable instruments) or, where appropriate, an appraisal by a third-party experienced in the valuation of similar instruments, may also be used as a basis for establishing the fair value of an investment.

The fair value of one or more assets or liabilities may not, in retrospect, be the price at which those assets or liabilities could have been sold during the period in which the particular fair values were used in determining a Fund's NAV. As a result, a Fund's sale or redemption of its shares at NAV, at a time when a holding or holdings are valued at fair value, may have the effect of diluting or increasing the economic interest of existing shareholders.

Each Fund's annual audited financial statements, which are prepared in accordance with accounting principles generally accepted in the United States of America ("US GAAP"), follow the requirements for valuation set forth in Financial Accounting Standards Board Accounting Standards Codification Topic 820, "Fair Value Measurements and Disclosures" ("ASC 820"), which defines and establishes a framework for measuring fair value under US GAAP and expands financial statement disclosure requirements relating to fair value measurements.

Generally, ASC 820 and other accounting rules applicable to funds and various assets in which they invest are evolving. Such changes may adversely affect a Fund. For example, the evolution of rules governing the determination of the fair market value of assets or liabilities, to the extent such rules become more stringent, would tend to increase the cost and/or reduce the availability of third-party determinations of fair market value. This may in turn increase the costs associated with selling assets or affect their liquidity due to a Fund's inability to obtain a third-party determination of fair market value. The SEC recently adopted new Rule 2a-5 under the 1940 Act, which will establish an updated regulatory framework for registered investment company valuation practices and may impact the Fund's valuation policies. The Fund will not be required to comply with the new rule until September 8, 2022.

### Appendix A

#### iShares Funds

Supplement to the Summary Prospectus and Prospectus both dated as of July 31, 2020 (as revised August 17, 2020), and to the Statement of Additional Information dated as of July 31, 2020 (as revised January 28, 2021):

iShares Currency Hedged JPX-Nikkei 400 ETF

Supplement to the Summary Prospectus and Prospectus both dated as of July 31, 2020 (as revised August 17, 2020), and to the Statement of Additional Information dated as of July 31, 2020 (as revised April 19, 2021):

iShares Asia 50 ETF
iShares Global 100 ETF
iShares Global Comm Services ETF
iShares Global Consumer Discretionary ETF
iShares Global Healthcare ETF
iShares Global Materials ETF
iShares Global Tech ETF
iShares Global Timber & Forestry ETF
iShares India 50 ETF
iShares Latin America 40 ETF

Supplement to the Summary Prospectus and Prospectus both dated as of July 31, 2020 (as revised October 30, 2020), and to the Statement of Additional Information dated as of July 31, 2020 (as revised April 19, 2021):

iShares Emerging Markets Infrastructure ETF

Supplement to the Summary Prospectus and Prospectus both dated as of July 31, 2020 (as revised December 17, 2020), and to the Statement of Additional Information dated as of July 31, 2020 (as revised April 19, 2021):

iShares International Dividend Growth ETF

Supplement to the Summary Prospectus and Prospectus both dated as of July 31, 2020 (as revised August 17, 2020), and to the Statement of Additional Information dated as of July 31, 2020 (as revised May 3, 2021):

iShares Europe ETF
iShares Global Consumer Staples ETF
iShares Global Energy ETF
iShares Global Financials ETF
iShares Global Industrials ETF
iShares Global Infrastructure ETF
iShares International Developed Property ETF
iShares International Preferred Stock ETF
iShares JPX-Nikkei 400 ETF
iShares North American Natural Resources ETF

Supplement to the Summary Prospectus, Prospectus and Statement of Additional Information all dated as of July 31, 2020 (as revised April 19, 2021):

iShares Global Clean Energy ETF

Supplement to the Summary Prospectus, Prospectus and Statement of Additional Information all dated as of July 31, 2020 (as revised May 3, 2021):

iShares Global Utilities ETF

Supplement to the Summary Prospectus, Prospectus and the Statement of Additional Information all dated as of September 1, 2020 (as revised September 30, 2020):

iShares Asia/Pacific Dividend FTF

Supplement to the Summary Prospectus and Prospectus both dated as of September 1, 2020 (as revised November 23, 2020), and to the Statement of Additional Information dated as of September 1, 2020 (as revised January 14, 2021):

iShares Emerging Markets Dividend ETF

Supplement to the Summary Prospectus and Prospectus both dated as of September 1, 2020, and to the Statement of Additional Information dated as of September 1, 2020 (as revised January 14, 2021):

iShares Global RFIT FTF

Supplement to the Summary Prospectus dated as of September 1, 2020 and Prospectus dated as of September 1, 2020 (as revised December 7, 2020), and to the Statement of Additional Information dated as of September 1, 2020 (as revised January 14, 2021):

iShares International Select Dividend ETF

Supplement to the Summary Prospectus and Prospectus both dated as of September 1, 2020, and to the Statement of Additional Information dated as of September 1, 2020 (as April 19, 2021):

iShares International Developed Real Estate ETF

Supplement to the Summary Prospectus dated as of September 30, 2020, and to the Prospectus dated as of September 22, 2020, and to the Statement of Additional Information dated as of September 22, 2020 (as revised January 14, 2021):

iShares Virtual Work and Life Multisector ETF

Supplement to the Summary Prospectus, Prospectus and the Statement of Additional Information all dated as of December 1, 2020:

iShares Core MSCI Europe ETF iShares Core MSCI Pacific ETF iShares MSCI Kokusai FTF

Supplement to the Summary Prospectus and Prospectus both dated as of December 1, 2020, and to the Statement of Additional Information dated as of December 1, 2020 (as revised December 17, 2020):

iShares China Large-Cap ETF

iShares MSCI EAFE ETF

iShares MSCLEAFF Growth FTF

iShares MSCI EAFE Min Vol Factor ETF

iShares MSCI EAFE Small-Cap ETF

iShares MSCI EAFE Value ETF

iShares MSCI Europe Financials ETF

iShares MSCI Europe Small-Cap ETF

iShares MSCI Intl Momentum Factor ETF

iShares MSCLIntl Multifactor FTF

iShares MSCI Intl Quality Factor ETF

iShares MSCI Intl Size Factor ETF

iShares MSCI Intl Small-Cap Multifactor ETF

#### iShares MSCI Intl Value Factor FTF

Supplement to the Summary Prospectus and Prospectus both dated as of December 1, 2020, and to the Statement of Additional Information dated as of December 1, 2020 (as revised January 14, 2021):

iShares Core MSCI EAFE ETF

iShares Core MSCI International Developed Markets ETF

iShares Core MSCI Total International Stock ETF

iShares Cybersecurity and Tech ETF

iShares Exponential Technologies ETF

iShares Genomics Immunology and Healthcare ETF

iShares MSCI ACWI ETF

iShares MSCI ACWI ex U.S. ETF

iShares MSCI ACWI Low Carbon Target ETF

iShares MSCI All Country Asia ex Japan ETF

iShares MSCI China A ETF

iShares MSCI Global Multifactor ETF

iShares Robotics and Artificial Intelligence Multisector ETF

iShares Self-Driving EV and Tech ETF

Supplement to the Summary Prospectus and Prospectus both dated as of December 1, 2020, and to the Statement of Additional Information dated as of December 1, 2020 (as revised January 28, 2021):

iShares Adaptive Currency Hedged MSCI EAFE ETF iShares Currency Hedged MSCI ACWI ex U.S. ETF iShares Currency Hedged MSCI EAFE ETF iShares Currency Hedged MSCI EAFE Small-Cap ETF

Supplement to the Summary Prospectus and Prospectus both dated as of December 30, 2020, and to the Statement of Additional Information dated as of December 30, 2020 (as revised May 3, 2021):

iShares ESG Advanced MSCI EAFE ETF

iShares ESG Aware MSCI EAFE ETF

iShares MSCI Denmark ETF

iShares MSCI Finland ETF

iShares MSCI Germany Small-Cap ETF

iShares MSCI Indonesia ETF

iShares MSCI Ireland ETF

iShares MSCI Japan Equal Weighted ETF

iShares MSCI Japan Value ETF
iShares MSCI New Zealand ETF
iShares MSCI Norway ETF
iShares MSCI Poland ETF
iShares MSCI United Kingdom ETF
iShares MSCI United Kingdom Small-Cap ETF

Supplement to the Summary Prospectus and Prospectus both dated as of December 30, 2020, and to the Statement of Additional Information all dated as of December 30, 2020 (as revised April 9, 2021:

iShares MSCI Australia ETF

iShares MSCI Austria ETF

iShares MSCI Belgium ETF

iShares MSCI Canada ETF

iShares MSCI Eurozone ETF

iShares MSCI France ETF

iShares MSCI Germany ETF

iShares MSCI Israel ETF

iShares MSCI Italy ETF

iShares MSCI Japan ETF

iShares MSCI Japan Small-Cap ETF

iShares MSCI Mexico ETF

iShares MSCI Netherlands ETF

iShares MSCI Pacific ex Japan ETF

iShares MSCI Russia ETF

iShares MSCI Singapore ETF

iShares MSCI South Africa ETF

iShares MSCI Spain ETF

iShares MSCI Sweden ETF

iShares MSCI Switzerland ETF

iShares MSCI Thailand ETF

iShares MSCI Turkey ETF

iShares MSCI World ETF

Supplement to the Summary Prospectus dated as of December 30, 2020, and Prospectus dated as of December 30, 2020 (as revised January 7, 2021), and to the Statement of Additional Information dated as of December 30, 2020 (as revised May 3, 2021):

iShares MSCI Philippines ETF

Supplement to the Summary Prospectus dated as of December 30, 2020, and Prospectus dated as of December 30, 2020 (as revised

## January 7, 2021), and to the Statement of Additional Information dated as of December 30, 2020 (as revised April 9, 2021):

iShares MSCI Hong Kong ETF

Supplement to the Summary Prospectus and Prospectus both dated as of December 30, 2020, and to the Statement of Additional Information dated as of December 30, 2020 (as revised January 14, 2021):

iShares ESG Advanced MSCI EM ETF

iShares ESG MSCI EM Leaders ETF

iShares MSCI Argentina and Global Exposure ETF

iShares MSCI Brazil Small-Cap ETF

iShares MSCI China ETF

iShares MSCI China Small-Cap ETF

iShares MSCI Emerging Markets ex China ETF

iShares MSCI Global Impact ETF

iShares MSCI India ETF

iShares MSCI India Small-Cap ETF

iShares MSCI Kuwait ETF

iShares MSCI Peru ETF

iShares MSCI Oatar ETF

iShares MSCI Saudi Arabia ETF

iShares MSCI UAE ETF

Supplement to the Summary Prospectus and Prospectus both dated as of December 30, 2020, and to the Statement of Additional Information dated as of December 30, 2020 (as revised January 28, 2021):

iShares Currency Hedged MSCI Canada ETF

iShares Currency Hedged MSCI Emerging Markets ETF

iShares Currency Hedged MSCI Eurozone ETF

iShares Currency Hedged MSCI Germany ETF

iShares Currency Hedged MSCI Japan ETF

iShares Currency Hedged MSCI Mexico ETF

iShares Currency Hedged MSCI United Kingdom ETF

Supplement to the Summary Prospectus and Prospectus both dated as of December 30, 2020, and to the Statement of Additional Information dated as of December 30, 2020 (as revised April 9, 2021):

iShares Core MSCI Emerging Markets ETF

iShares ESG Aware MSCI EM ETF

iShares MSCI Brazil ETF

iShares MSCI BRIC ETF

iShares MSCI Chile ETF

iShares MSCI Colombia ETF

iShares MSCI Emerging Markets Asia ETF

iShares MSCI Emerging Markets ETF

iShares MSCI Emerging Markets Min Vol Factor ETF

iShares MSCI Emerging Markets Multifactor ETF

iShares MSCI Emerging Markets Small-Cap ETF

iShares MSCI Global Agriculture Producers ETF

iShares MSCI Global Energy Producers ETF

iShares MSCI Global Gold Miners ETF

iShares MSCI Global Metals & Mining Producers ETF

iShares MSCI Global Min Vol Factor ETF

iShares MSCI Global Silver and Metals Miners ETF

iShares MSCI Malaysia ETF

iShares MSCI South Korea ETF

iShares MSCI Taiwan ETF

Supplement to the Summary Prospectus and Prospectus both dated as of December 30, 2020 (as revised March 1, 2021), and to the Statement of Additional Information dated as of December 30, 2020 (as revised April 9, 2021):

iShares MSCI Frontier and Select EM ETF

Supplement to the Summary Prospectus dated March 24, 2021, and to the Prospectus and the Statement of Additional Information both dated as of March 16. 2021:

iShares International Developed Small Cap Value Factor ETF

If you have any questions, please call 1-800-iShares (1-800-474-2737).

iShares® is a registered trademark of BlackRock Fund Advisors and its affiliates.

IS-A-MSFV-0521



## iShares<sup>®</sup>

## iShares, Inc. iShares Trust

Supplement dated March 10, 2021 (the "Supplement") to the Summary Prospectus (the "Summary Prospectus"),
Prospectus (the "Prospectus") and
Statement of Additional Information ("SAI")
for each of the funds listed below (each, a "Fund")

The information in this Supplement updates information in, and should be read in conjunction with, each Fund's Summary Prospectus, Prospectus, and SAI.

As of March 10, 2021, Rachel Aguirre is no longer a Portfolio Manager for the Fund. All references to Ms. Aguirre in the Summary Prospectus, Prospectus, and SAI are hereby removed.

#### **iShares Funds**

Supplement to the Summary Prospectus and Prospectus both dated as of July 31, 2020 (as revised August 17, 2020), and to the Statement of Additional Information dated as of July 31, 2020 (as revised January 25, 2021):

iShares Core S&P 500 ETF

iShares Core S&P Mid-Cap ETF

iShares Core S&P Small-Cap ETF

iShares Core S&P Total U.S. Stock Market ETF

iShares Core S&P U.S. Growth ETF

iShares Core S&P U.S. Value ETF

iShares Europe ETF

iShares Expanded Tech Sector ETF

iShares Expanded Tech-Software Sector ETF

iShares Factors US Blend Style ETF

iShares Factors US Growth Style ETF

iShares Factors US Mid Blend Style ETF

iShares Factors US Small Blend Style ETF

iShares Factors US Value Style ETF

iShares Focused Value Factor ETF

iShares Global Consumer Staples ETF

iShares Global Energy ETF

iShares Global Financials ETF

iShares Global Industrials FTF

iShares Global Infrastructure ETF

iShares Global Utilities ETF

iShares International Developed Property ETF

iShares International Preferred Stock ETF

iShares JPX-Nikkei 400 ETF

iShares Micro-Cap ETF

iShares Mortgage Real Estate ETF

iShares Nasdag Biotechnology ETF

iShares North American Natural Resources ETF

iShares North American Tech-Multimedia Networking ETF

iShares PHLX Semiconductor ETF

iShares Preferred and Income Securities FTF

iShares Russell 1000 ETF

iShares Russell 1000 Growth ETF

iShares Russell 1000 Pure U.S. Revenue ETF

iShares Russell 1000 Value ETF

iShares Russell 2000 ETF

iShares Russell 2000 Growth ETF

iShares Russell 2000 Value FTF

iShares Russell 3000 ETF

iShares Russell Mid-Cap ETF

iShares Russell Mid-Cap Growth ETF

iShares Russell Mid-Cap Value ETF

iShares Russell Top 200 ETF

iShares Russell Top 200 Growth ETF

iShares Russell Top 200 Value ETF

iShares S&P 100 ETF

iShares S&P 500 Growth FTF

iShares S&P 500 Value ETF

iShares U.S. Aerospace & Defense ETF

iShares U.S. Broker-Dealers & Securities Exchanges ETF

iShares U.S. Healthcare Providers ETF

iShares U.S. Home Construction ETF

iShares U.S. Infrastructure ETF

iShares U.S. Insurance ETF

iShares U.S. Medical Devices ETF

iShares U.S. Oil & Gas Exploration & Production ETF

iShares U.S. Oil Equipment & Services ETF

iShares U.S. Pharmaceuticals ETF

iShares U.S. Regional Banks ETF

iShares U.S. Telecommunications ETF

Supplement to the Summary Prospectus and Prospectus both dated as of July 31, 2020 (as revised September 18, 2020), and to the Statement of Additional Information dated as of July 31, 2020 (as revised January 25, 2021):

iShares Residential and Multisector Real Estate ETF

Supplement to the Summary Prospectus and Prospectus both dated as of July 31, 2020 (as revised October 19, 2020), and to the Statement of Additional Information dated as of July 31, 2020 (as revised January 25, 2021):

iShares S&P Mid-Cap 400 Growth ETF iShares S&P Mid-Cap 400 Value ETF iShares S&P Small-Cap 600 Growth ETF iShares S&P Small-Cap 600 Value ETF

Supplement to the Summary Prospectus, Prospectus and Statement of Additional Information, all dated as of July 31, 2020 (as revised January 25, 2021):

iShares U.S. Real Estate ETF

Supplement to the Summary Prospectus and Prospectus both dated as of July 31, 2020 (as revised August 17, 2020), and to the Statement of Additional Information dated as of July 31, 2020 (as revised January 14, 2021):

iShares Asia 50 ETF iShares Global 100 ETF iShares Global Clean Energy ETF iShares Global Comm Services ETF iShares Global Consumer Discretionary ETF iShares Global Healthcare ETF iShares Global Materials ETF iShares Global Tech ETF iShares Global Timber & Forestry ETF iShares India 50 ETF

iShares Latin America 40 FTF

Supplement to the Summary Prospectus and Prospectus both dated as of July 31, 2020 (as revised October 30, 2020), and to the Statement of Additional Information dated as of July 31, 2020 (as revised January 14, 2021):

iShares Emerging Markets Infrastructure ETF

Supplement to the Summary Prospectus and Prospectus both dated as of July 31, 2020 (as revised December 17, 2020), and to the Statement of Additional Information dated as of July 31, 2020 (as revised January 14, 2021):

iShares International Dividend Growth ETF

Supplement to the Summary Prospectus dated as of September 23, 2020, and to the Prospectus and Statement of Additional Information both dated as of September 18, 2020:

iShares ESG Screened S&P 500 ETF iShares ESG Screened S&P Mid-Cap ETF iShares ESG Screened S&P Small-Cap ETF

Supplement to the Summary Prospectus dated as of October 28, 2020 (as revised November 9, 2020), and to the Prospectus and Statement of Additional Information both dated as of October 22, 2020 (as revised November 9, 2020):

iShares US Small Cap Value Factor ETF

Supplement to the Summary Prospectus, Prospectus and Statement of Additional Information, all dated as of July 31, 2020 (as revised August 17, 2020):

iShares Russell 2500 ETF

Supplement to the Summary Prospectus, Prospectus and Statement of Additional Information, all dated as of September 1, 2020 (as revised September 30, 2020):

iShares Asia/Pacific Dividend FTF

Supplement to the Summary Prospectus and Prospectus both dated as of September 1, 2020 (as revised November 23, 2020), and to the Statement of Additional Information dated as of September 1, 2020 (as revised January 14, 2021):

iShares Emerging Markets Dividend ETF

Supplement to the Summary Prospectus and Prospectus both dated as of September 1, 2020, and to the Statement of Additional Information dated as of September 1, 2020 (as revised January 14, 2021):

iShares Global REIT ETF

Supplement to the Summary Prospectus dated as of September 1, 2020, to the Prospectus dated as of September 1, 2020 (as revised December 7, 2020), and to the Statement of Additional Information dated as of September 1, 2020 (as revised January 14, 2021):

iShares International Select Dividend ETF

Supplement to the Summary Prospectus and Prospectus both dated as of September 1, 2020, and to the Statement of Additional Information dated as of September 1, 2020 (as revised February 9, 2021):

iShares Cohen & Steers REIT ETF

iShares Core Dividend Growth ETF

iShares Core High Dividend ETF

iShares Core U.S. REIT ETF

iShares Dow Jones U.S. ETF

iShares International Developed Real Estate ETF

iShares Morningstar Large-Cap ETF

iShares Morningstar Large-Cap Growth ETF

iShares Morningstar Large-Cap Value ETF

iShares Morningstar Mid-Cap ETF

iShares Morningstar Mid-Cap Growth ETF

iShares Morningstar Mid-Cap Value ETF

iShares Morningstar Small-Cap ETF

iShares Morningstar Small-Cap Growth ETF

iShares Morningstar Small-Cap Value ETF

iShares MSCI KLD 400 Social ETF

iShares MSCI USA ESG Select ETF

iShares Select Dividend ETF

iShares Transportation Average ETF

iShares U.S. Basic Materials FTF

iShares U.S. Consumer Goods ETF

iShares U.S. Consumer Services ETF

iShares U.S. Energy ETF

iShares U.S. Financial Services ETF

iShares U.S. Financials ETF

iShares U.S. Healthcare ETF

iShares U.S. Industrials ETF

iShares U.S. Technology ETF

iShares U.S. Utilities ETF

Supplement to the Summary Prospectus and Prospectus both dated as of September 1, 2020 (as revised December 7, 2020), and to the Statement of Additional Information dated as of September 1, 2020 (as revised February 9, 2021):

iShares U.S. Dividend and Buyback ETF

## Supplement to the Summary Prospectus, Prospectus and the Statement of Additional Information all dated as of December 1, 2020:

iShares Core Aggressive Allocation ETF
iShares Core Conservative Allocation ETF
iShares Core Growth Allocation ETF
iShares Core Moderate Allocation ETF
iShares Core MSCI Europe ETF
iShares Core MSCI Pacific ETF
iShares ESG Aware Aggressive Allocation ETF
iShares ESG Aware Conservative Allocation ETF
iShares ESG Aware Growth Allocation ETF
iShares ESG Aware Moderate Allocation ETF
iShares MSCI Kokusai FTF

Supplement to the Summary Prospectus dated as of September 30, 2020, to the Prospectus dated as of September 22, 2020, and to the Statement of Additional Information dated as of September 22, 2020 (as revised January 14, 2021):

iShares Virtual Work and Life Multisector FTF

Supplement to the Summary Prospectus and Prospectus both dated as of December 1, 2020, and to the Statement of Additional Information dated as of December 1, 2020 (as revised January 14, 2021):

iShares Core MSCI EAFE ETF

iShares Core MSCI International Developed Markets ETF

iShares Core MSCI Total International Stock ETF

iShares Cybersecurity and Tech ETF

iShares Exponential Technologies ETF

iShares Genomics Immunology and Healthcare ETF

iShares MSCI ACWI ETF

iShares MSCI ACWI ex U.S. ETF

iShares MSCI ACWI Low Carbon Target ETF

iShares MSCI All Country Asia ex Japan ETF

iShares MSCI China A ETF

iShares MSCI Global Multifactor ETF

## iShares Robotics and Artificial Intelligence Multisector ETF iShares Self-Driving EV and Tech ETF

## Supplement to the Summary Prospectus and Prospectus both dated as of December 1, 2020, and to the Statement of Additional Information dated as of December 1, 2020 (as revised December 17, 2020):

iShares China Large-Cap ETF

iShares MSCI EAFE ETF

iShares MSCI EAFE Growth ETF

iShares MSCI EAFE Min Vol Factor ETF

iShares MSCI EAFE Small-Cap ETF

iShares MSCI EAFE Value ETF

iShares MSCI Europe Financials ETF

iShares MSCI Europe Small-Cap ETF

iShares MSCI Intl Momentum Factor ETF

iShares MSCI Intl Multifactor ETF

iShares MSCI Intl Quality Factor ETF

iShares MSCI Intl Size Factor ETF

iShares MSCI Intl Small-Cap Multifactor ETF

iShares MSCI Intl Value Factor ETF

iShares MSCI USA Mid-Cap Multifactor ETF

iShares MSCI USA Min Vol Factor ETF

iShares MSCLUSA Momentum Factor FTF

iShares MSCI USA Multifactor ETF

iShares MSCI USA Quality Factor ETF

iShares MSCI USA Size Factor ETF

iShares MSCI USA Small-Cap Min Vol Factor ETF

iShares MSCI USA Small-Cap Multifactor ETF

iShares MSCLUSA Value Factor FTF

iShares U.S. Tech Breakthrough Multisector ETF

## Supplement to the Summary Prospectus, Prospectus and Statement of Additional Information, all dated as of December 30, 2020:

iShares ESG Advanced MSCI EAFE ETF

iShares ESG Advanced MSCI USA ETF

iShares ESG Aware MSCLEAFE ETF

iShares ESG Aware MSCI USA ETF

iShares ESG Aware MSCI USA Small-Cap ETF

iShares ESG MSCI USA Leaders ETF

iShares MSCI Australia ETF

iShares MSCI Austria ETF

iShares MSCI Belgium ETF

iShares MSCI Canada ETF

iShares MSCI Denmark ETF

iShares MSCI Eurozone ETF

iShares MSCI Finland ETF

iShares MSCI France ETF

iShares MSCI Germany ETF

iShares MSCI Germany Small-Cap ETF

iShares MSCI Hong Kong ETF

iShares MSCI Indonesia ETF

iShares MSCI Ireland ETF

iShares MSCI Israel ETF

iShares MSCI Italy ETF

iShares MSCI Japan Equal Weighted ETF

iShares MSCI Japan ETF

iShares MSCI Japan Small-Cap ETF

iShares MSCI Japan Value ETF

iShares MSCI Mexico ETF

iShares MSCI Netherlands ETF

iShares MSCI New Zealand ETF

iShares MSCI Norway ETF

iShares MSCI Pacific ex Japan ETF

iShares MSCI Philippines ETF

iShares MSCI Poland ETF

iShares MSCI Russia ETF

iShares MSCI Singapore ETF

iShares MSCI South Africa ETF

iShares MSCI Spain ETF

iShares MSCI Sweden ETF

iShares MSCI Switzerland ETF

iShares MSCI Thailand ETF

iShares MSCI Turkey ETF

iShares MSCI United Kingdom ETF

iShares MSCI United Kingdom Small-Cap ETF

iShares MSCI USA Equal Weighted ETF

iShares MSCI World ETF

Supplement to the Summary Prospectus and Prospectus both dated as of December 30, 2020, and to the Statement of Additional Information dated as of December 30, 2020 (as revised January 14, 2021):

iShares ESG Advanced MSCI EM ETF

iShares ESG MSCI EM Leaders ETF

iShares MSCI Argentina and Global Exposure ETF

iShares MSCI Brazil Small-Cap ETF

iShares MSCI China ETF

iShares MSCI China Small-Cap ETF

iShares MSCI Emerging Markets ex China ETF

iShares MSCI Global Impact ETF

iShares MSCI India ETF

iShares MSCI India Small-Cap ETF

iShares MSCI Kuwait ETF

iShares MSCI Peru ETF

iShares MSCI Oatar ETF

iShares MSCI Saudi Arabia ETF

iShares MSCLUAF FTF

# Supplement to the Summary Prospectus and Prospectus both dated as of December 30, 2020, and to the Statement of Additional Information dated as of December 30, 2020 (as revised March 1, 2021):

iShares Core MSCI Emerging Markets ETF

iShares ESG Aware MSCI EM ETF

iShares MSCI Brazil ETF

iShares MSCI BRIC ETF

iShares MSCI Chile ETF

iShares MSCI Colombia ETF

iShares MSCI Emerging Markets Asia ETF

iShares MSCI Emerging Markets ETF

iShares MSCI Emerging Markets Min Vol Factor ETF

iShares MSCI Emerging Markets Multifactor ETF

iShares MSCI Emerging Markets Small-Cap ETF

iShares MSCI Global Agriculture Producers ETF

iShares MSCI Global Energy Producers ETF

iShares MSCI Global Gold Miners ETF

iShares MSCI Global Metals & Mining Producers ETF

iShares MSCI Global Min Vol Factor ETF

iShares MSCI Global Silver and Metals Miners ETF

iShares MSCI Malaysia ETF

iShares MSCI South Korea ETF

iShares MSCI Taiwan FTF

# Supplement to the Summary Prospectus, Prospectus and Statement of Additional Information, all dated as of December 30, 2020 (as revised March 1, 2021):

iShares MSCI Frontier and Select EM ETF

PI EASE RETAIN THIS SLIPPI EMENT	
	IS-A-RPM-032
iShares <sup>®</sup> is a registered trademark of BlackRock Fund Advisors and its aff	iliates.
If you have any questions, please call 1-800-iShares (1-800	)-474-2737).







## iShares Trust iShares, Inc.

Supplement dated March 10, 2021 (the "Supplement") to the Prospectus (the "Prospectus") for each of the Funds Listed in Appendix 1 (each, a "Fund")

The information in this Supplement updates information in, and should be read in conjunction with, each Fund's Prospectus.

Change in each Fund's "A Further Discussion of Principal Risks"

The paragraph entitled "Concentration Risk" in the section entitled "A Further Discussion of Principal Risks" of the Prospectus for each Fund, except for the iShares J.P. Morgan USD Emerging Markets Bond ETF, is deleted in its entirety and replaced with the following:

Concentration Risk. The Fund may be susceptible to an increased risk of loss, including losses due to adverse events that affect the Fund's investments more than the market as a whole, to the extent that the Fund's investments are concentrated in the securities and/or other assets of a particular issuer or issuers, country, group of countries, region, market, industry, group of industries, sector, market segment or asset class. The Fund may be more adversely affected by the underperformance of those securities and/or other assets, may experience increased price volatility and may be more susceptible to adverse economic, market, political, sustainability-related or regulatory occurrences affecting those securities and/or other assets than a fund that does not concentrate its investments.

The paragraph entitled "Concentration Risk" in the section entitled "A Further Discussion of Other Risks" of the Prospectus for the iShares J.P. Morgan USD Emerging Markets Bond ETF is deleted in its entirety and replaced with the following:

Concentration Risk. The Fund's investments will generally follow the weightings of the Underlying Index, which may result in concentration of the Fund's investments in a particular sovereign or quasi-sovereign entity or entities in a particular country, group of countries, region, market, sector or asset class. To the extent that its investments are concentrated in a particular sovereign or quasi-sovereign entity or entities in a particular country, group of countries, region, market, sector or asset class, the Fund may be more adversely affected by the underperformance of those bonds, may be subject to increased price volatility and may be more susceptible to adverse economic, market, political, sustainability-related or regulatory occurrences affecting those securities and/or other assets than a fund that does not concentrate its investments.

### Change in each Fund's "A Further Discussion of Other Risks"

## The section of each Prospectus entitled "A Further Discussion of Other Risks" is amended to add the following:

**Sustainability Risk.** Sustainability risk is an inclusive term to designate investment risk (probability or uncertainty of occurrence of material losses relative to the expected return of an investment) that relates to environmental, social or governance issues.

Sustainability risk around environmental issues includes, but is not limited to, climate risk, both physical and transition risk. Physical risk arises from the physical effects of climate change, acute or chronic. For example, frequent and severe climate-related events can impact products and services and supply chains. Transition risk – whether policy, technology, market or reputation risk – arises from the adjustment to a low-carbon economy in order to mitigate climate change. Risks related to social issues can include but are not limited to labor rights and community relations. Governance-related risks can include but are not limited to risks around board independence, ownership and control, and audit and tax management. These risks can impact an issuer's operational effectiveness and resilience as well as its public perception and reputation, affecting its profitability and, in turn, its capital growth and ultimately impacting the value of holdings in the Fund.

These are only examples of sustainability risk factors, and sustainability risk factors do not solely determine the risk profile of the investment. The relevance, severity, materiality and time horizon of sustainability risk factors and other risks can differ significantly across funds.

Sustainability risk can manifest itself through different existing risk types including, but not limited to, market, liquidity, concentration, credit and asset-liability mismatch risk. For example, the Fund may invest in the securities of an issuer that could face potentially reduced revenues or increased expenditures from physical climate risk (e.g., decreased production capacity due to supply chain perturbations, lower sales due to demand shocks or higher operating or capital costs) or transition risk (e.g., decreased demand for carbon-intensive products and services or increased production costs due to changing input prices). As a result, sustainability risk factors may have a material impact on an investment, may increase volatility, may affect liquidity and may have an adverse impact on the value of shares of the Fund.

The impact of those risks may be higher for funds with particular sectoral or geographic concentrations. For example, funds with geographic concentration in locations susceptible to adverse weather conditions where the value of the investments in the funds may be more susceptible to adverse physical climate events, or funds with

specific sectoral concentrations, such as investing in industries or issuers with high carbon intensity or high switching costs associated with the transition to low carbon alternatives, may be more impacted by climate transition risks.

All or a combination of these factors may have an unpredictable impact on the relevant fund's investments. Under normal market conditions, such events could have a material impact on the value of shares of the Fund.

Assessments of sustainability risk are specific to the asset class and to a fund's investment objective. Different asset classes require different data and tools to apply heightened scrutiny, assess materiality, and make meaningful differentiation among issuers and assets. To the extent consistent with the Fund's investment objective, risks are considered and risk managed concurrently, by prioritizing in part based on materiality and on the Fund's objective.

The impacts of sustainability risk are likely to develop over time, and new sustainability risks may be identified as further data and information regarding sustainability factors and impacts become available.

Change in Certain Funds' "A Further Discussion of Principal Risks" or "A Further Discussion of Other Risks", as Applicable

The paragraph entitled "Commodity Risk" in the section entitled "A Further Discussion of Principal Risks" or "A Further Discussion of Other Risks," as applicable, of the Prospectus for each Fund as specified in Appendix 2 is deleted in its entirety and replaced with the following:

**Commodity Risk.** The energy, materials, and agriculture sectors account for a large portion of the exports of certain countries in which the Fund invests. Any changes in these sectors or fluctuations in the commodity markets could have an adverse impact on a country's economy. Commodity prices may be influenced or characterized by unpredictable factors, including, where applicable, high volatility, changes in supply and demand relationships, weather (including physical changes as a result of climate change), agriculture, the transition to low carbon alternatives or clean energy, trade, pestilence, political instability, catastrophic events, changes in interest rates and monetary and other governmental policies, action and inaction, including price changes due to trade relations, as well as social or governance factors. Securities of companies held by the Fund that are dependent on a single commodity, or are concentrated in a single commodity sector, may typically exhibit even higher volatility attributable to commodity prices.

The paragraph entitled "Energy Sector Risk" in the section entitled "A Further Discussion of Principal Risks" or "A Further Discussion of Other Risks," as applicable, of the Prospectus for each Fund as specified in Appendix 2 is deleted in its entirety and replaced with the following:

**Energy Sector Risk.** The success of companies in the energy sector may be cyclical and highly dependent on energy prices. The market value of securities issued by companies in the energy sector may decline for the following reasons, among others: changes in the levels and volatility of global energy prices, energy supply and demand, and capital expenditures on exploration and production of energy sources (including costs related to the transition to low carbon alternatives or clean energy); exchange rates, interest rates, economic conditions, and tax treatment; and energy conservation efforts, increased competition and technological advances. There may also be increased impacts on the value of the investments in the Fund as a result of geographic concentration in locations where the value of the investments in the Fund may be more susceptible to adverse physical climate events, as well as social and governance factors. Companies in this sector may be subject to substantial government regulation and contractual fixed pricing, which may increase the cost of doing business and limit the earnings of these companies. A significant portion of the revenues of these companies may depend on a relatively small number of customers, including governmental entities and utilities. As a result, governmental budget constraints may have a material adverse effect on the stock prices of companies in this sector. Energy companies may also operate in, or engage in, transactions involving countries with less developed regulatory regimes or a history of expropriation. nationalization or other adverse policies. Energy companies also face a significant risk of liability from accidents resulting in injury or loss of life or property, pollution or other environmental problems, equipment malfunctions or mishandling of materials and a risk of loss from terrorism, political strife or natural disasters. Any such event could have serious consequences for the general population of the affected area and could have an adverse impact on the Fund's portfolio and the performance of the Fund. Energy companies can be significantly affected by the supply of, and demand for, specific products (e.g., oil and natural gas) and services, exploration and production spending, government subsidization, world events and general economic conditions. In the context of the COVID-19 outbreak and disputes among oil-producing countries regarding potential limits on the production of crude oil, the energy sector has recently experienced increased volatility. In particular, significant market volatility in the crude oil markets as well as the oil futures markets resulted in the

market price of the front month WTI crude oil futures contract falling below zero for a period of time. Energy companies may have relatively high levels of debt and may be more likely than other companies to restructure their businesses if there are downturns in energy markets or in the global economy.

The paragraph entitled "Industrials Sector Risk" in the section entitled "A Further Discussion of Principal Risks" or "A Further Discussion of Other Risks," as applicable, of the Prospectus for each Fund as specified in Appendix 2 is deleted in its entirety and replaced with the following:

**Industrials Sector Risk.** The value of securities issued by companies in the industrials sector may be adversely affected by supply and demand changes related to their specific products or services and industrials sector products in general. The products of manufacturing companies may face obsolescence due to rapid technological developments and frequent new product introduction. Global events, trade disputes and changes in government regulations, economic conditions and exchange rates may adversely affect the performance of companies in the industrials sector. While the Fund seeks to invest in companies with positive or favorable environmental and social characteristics, companies in the industrials sector may be adversely affected by liability for environmental damage and product liability claims. The industrials sector may also be adversely affected by changes or trends in commodity prices, which may be influenced by unpredictable factors. Issuers with high carbon intensity or high switching costs associated with the transition to low carbon alternatives may be more impacted by climate transition risks. There may also be increased impacts on the value of the investments in the Fund as a result of geographic concentration in locations where the value of the investments in the Fund may be more susceptible to adverse physical climate events, as well as social and governance factors. Companies in the industrials sector, particularly aerospace and defense companies, may also be adversely affected by government spending policies because companies in this sector tend to rely to a significant extent on government demand for their products and services.

The paragraph entitled "Risk of Investing in Emerging Markets" in the section entitled "A Further Discussion of Principal Risks" of the Prospectus for each Fund as specified in Appendix 2 is deleted in its entirety and replaced with the following:

**Risk of Investing in Emerging Markets.** Investments in emerging market issuers are subject to a greater risk of loss than investments in issuers located or operating in more developed markets. This is due to,

among other things, the potential for greater market volatility, lower trading volume, higher levels of inflation, political and economic instability, greater risk of a market shutdown and more governmental limitations on foreign investments in emerging market countries than are typically found in more developed markets. Companies in many emerging markets are not subject to the same degree of regulatory requirements, accounting standards or auditor oversight as companies in more developed countries, and as a result, information about the securities in which the Fund invests may be less reliable or complete. Moreover, emerging markets often have less reliable securities valuations and greater risks associated with custody of securities than developed markets. There may be significant obstacles to obtaining information necessary for investigations into or litigation against companies and shareholders may have limited legal remedies. The Fund is not actively managed and does not select investments based on investor protection considerations. In addition, emerging markets often have greater risk of capital controls through such measures as taxes or interest rate control than developed markets. Certain emerging market countries may also lack the infrastructure necessary to attract large amounts of foreign trade and investment. Local securities markets in emerging market countries may trade a small number of securities and may be unable to respond effectively to changes in trading volume, potentially making prompt liquidation of holdings difficult or impossible at times. Settlement procedures in emerging market countries are frequently less developed and reliable than those in the U.S. (and other developed countries). In addition, significant delays may occur in certain markets in registering the transfer of securities. There could be additional impacts on the value of the Fund as a result of sustainability risks, in particular those caused by environmental changes related to climate change, social issues (including relating to labor rights) and governance risk (including but not limited to risks around board independence, ownership and control, or audit and tax management). Additionally, disclosures or third-party data coverage associated with sustainability risks is generally less available or transparent in these markets

The paragraph entitled "Risk of Investing in Frontier Markets" in the section entitled "A Further Discussion of Principal Risks" of the Prospectus for the iShares MSCI Frontier and Select EM ETF is deleted in its entirety and replaced with the following:

**Risk of Investing in Frontier Markets.** Frontier markets are those emerging markets considered to be among the smallest, least mature and the securities of the issuers of which are the least liquid. Investments in

frontier markets generally are subject to a greater risk of loss than investments in developed markets or traditional emerging markets. This is due to, among other things, smaller economies, less developed capital markets, greater market volatility, lower trading volume, political and economic instability, sustainability-related risks, greater risk of a market shutdown and more governmental limitations on foreign investments than typically found in more developed markets. Frontier markets are even more prone to economic shocks associated with political and economic risks than are emerging markets generally. Many frontier market countries may be dependent on commodities, foreign trade or foreign aid. As a result, those risks traditionally associated with investments in emerging markets may be more pronounced with respect to investments in frontier market economies.

Change in Certain Funds' "More Information About the Fund"

The section entitled "More Information About the Fund" of the Prospectus for each of the iShares ESG MSCI USA Leaders ETF and the iShares ESG MSCI EM Leaders ETF is amended to add the following:

The Fund invests in the constituents of an index. BFA or its affiliates carry out due diligence on index providers and engages with them on an ongoing basis with regard to index methodologies, including their assessment of good governance criteria set out by the Regulation (EU) 2019/2088 on sustainable finance disclosure regulation (SFDR). Such criteria include sound management structures, employee relations, remuneration of staff and tax compliance at the level of investee companies.

Change in Certain Funds' "Index Provider"

The section entitled "Index Provider" of the Prospectus for the iShares ESG MSCI USA Leaders ETF is amended to add the following:

Additional information regarding the methodology of the Underlying Index can be found on the Index Provider's website at https://www.msci.com/documents/10199/7a12fc8a-82f4-bea5-0b6f-f4c17c06f89b

The section entitled "Index Provider" of the Prospectus for the iShares ESG MSCI EM Leaders ETF is amended to add the following:

Additional information regarding the methodology of the Underlying Index can be found on the Index Provider's website at https://www.msci.com/documents/10199/05a09305-d988-b054-ffa3-28e5c7904d13.

### Appendix 1: iShares Funds

# Supplement to the Prospectus, each dated as of March 1, 2021:

iShares J.P. Morgan EM High Yield Bond ETF (EMHY)

iShares J.P. Morgan USD Emerging Markets Bond ETF (EMB)

# Supplement to the Prospectus, each dated as of June 29, 2020 (as revised August 17, 2020):

iShares Core U.S. Aggregate Bond ETF (AGG)

iShares iBoxx \$ Investment Grade Corporate Bond ETF (LQD)

iShares 20+ Year Treasury Bond ETF (TLT)

iShares 7-10 Year Treasury Bond ETF (IEF)

iShares iBoxx \$ High Yield Corporate Bond ETF (HYG)

# Supplement to the Prospectus, each dated as of June 29, 2020 (as revised September 30, 2020):

iShares 5-10 Year Investment Grade Corporate Bond ETF (IGIB)

iShares 1-5 Year Investment Grade Corporate Bond ETF (IGSB)

# Supplement to the Prospectus, each dated as of July 31, 2020 (as revised August 17, 2020):

iShares Core S&P 500 ETF (IVV)

iShares Core S&P Small-Cap ETF (IJR)

iShares Global Energy ETF (IXC)

iShares Core S&P Mid-Cap ETF (IJH)

iShares Nasdaq Biotechnology ETF (IBB)

iShares Russell 1000 Value ETF (IWD)

iShares Russell 2000 ETF (IWM)

iShares Russell 3000 ETF (IWV)

iShares Preferred and Income Securities ETF (PFF)

iShares Global Consumer Staples ETF (KXI)

iShares U.S. Regional Banks ETF (IAT)

iShares India 50 ETF (INDY)

# Supplement to the Prospectus dated as of July 31, 2020 (as revised January 25, 2021):

iShares U.S. Real Estate ETF (IYR)

# Supplement to the Prospectus dated as of September 1, 2020:

iShares Select Dividend ETF (DVY)

# Supplement to the Prospectus, each dated as of December 1, 2020:

iShares China Large-Cap ETF (FXI)

iShares Core MSCI EAFE ETF (IEFA)

iShares MSCI EAFE ETF (EFA)

iShares MSCI All Country Asia ex Japan ETF (AAXJ)

iShares MSCI ACWI ETF (ACWI)

iShares MSCI Kokusai ETF (TOK) iShares MSCI EAFE Small-Cap

ETF (SCZ)

Supplement to the Prospectus, each dated as of December 30, 2020:

iShares MSCI Brazil ETF (EWZ)

iShares MSCI Canada ETF (EWC)

iShares MSCI Emerging Markets Min Vol Factor ETF (EEMV)

iShares MSCI Japan Small-Cap ETF (SCJ)

iShares MSCI Thailand ETF (THD)

iShares MSCI BRIC ETF (BKF)

iShares MSCI USA Equal Weighted ETF (EUSA)

iShares MSCI South Korea ETF (EWY)

iShares MSCI Germany ETF (EWG)

iShares MSCI Mexico ETF (EWW)

iShares MSCI Emerging Markets ETF (EEM)

iShares MSCI India ETF (INDA)

iShares MSCI China ETF (MCHI)

iShares Core MSCI Emerging Markets ETF (IEMG)

iShares MSCI Taiwan ETF (EWT)

iShares MSCI Malaysia ETF (EWM)

iShares MSCI Japan ETF (EWJ)

iShares MSCI United Kingdom ETF (EWU)

iShares ESG MSCI USA Leaders ETF (SUSL)

iShares ESG MSCI EM Leaders ETF (LDEM)

Supplement to the Prospectus, each dated as of December 30, 2020 (as revised January 7, 2021):

iShares MSCI Hong Kong ETF (EWH)

iShares MSCI Philippines ETF (EPHE)

Supplement to the Prospectus, dated as of December 30, 2020 (as revised March 1, 2021):

iShares MSCI Frontier and Select EM ETF (FM)

### Appendix 2: Risk Factor Changes Table

The Funds listed in the below table are amending their respective risk factors as discussed in this Supplement. The below table reflects which risk factors are being amended by this Supplement for the respective Fund, with an "X" indicating that the Fund's risk factor is being amended in accordance with this Supplement. The below risk factors are not an exhaustive list of the risks of investing in each Fund. Please see the respective Fund's Prospectus for more detail on the risks of investing in the Fund.

Fund	Ticker	Commodity Risk	Energy Sector Risk	Industrials Sector Risk	Risk of Investing in Emerging Markets
iShares 1-5 Year Investment Grade Corporate Bond ETF	IGSB		Х		Х
iShares 5-10 Year Investment Grade Corporate Bond ETF	IGIB		Х		Х
iShares China Large-Cap ETF	FXI				X
iShares Core MSCI EAFE ETF	IEFA			Х	
iShares Core MSCI Emerging Markets ETF	IEMG	Х	Х		Х
iShares Core S&P 500 ETF	IVV			X	
iShares Core S&P Mid-Cap ETF	IJH			Х	
iShares Core S&P Small-Cap ETF	IJR			X	
iShares Emerging Markets High Yield Bond ETF	EMHY				Х
iShares ESG MSCI EM Leaders ETF	LDEM	X	Х	Х	X
iShares ESG MSCI USA Leaders ETF	SUSL			Х	Х
iShares Global Energy ETF	IXC	X	Х		
iShares iBoxx \$ High Yield Corporate Bond ETF	HYG			X	
iShares iBoxx \$ Investment Grade Corporate Bond ETF	LQD			X	
iShares India 50 ETF	INDY				X
iShares J.P. Morgan USD Emerging Markets Bond ETF	EMB				Х
iShares MSCI ACWI ETF	ACWI			Х	X
iShares MSCI All Country Asia ex Japan ETF	AAXJ			Х	Х
iShares MSCI Brazil ETF	EWZ	Х	X	X	Х

Fund	Ticker	Commodity Risk	Energy Sector Risk	Industrials Sector Risk	Risk of Investing in Emerging Markets
iShares MSCI BRIC ETF	BKF	X	X		X
iShares MSCI Canada ETF	EWC	X	Х	Х	
iShares MSCI China ETF	MCHI				X
iShares MSCI EAFE ETF	EFA			Х	
iShares MSCI EAFE Small-Cap ETF	SCZ			Х	
iShares MSCI Emerging Markets ETF	EEM	Х	Х		X
iShares MSCI Emerging Markets Min Vol Factor ETF	EEMV	X		Х	X
iShares MSCI Frontier and Select EM ETF	FM	X	Х	Х	X
iShares MSCI Germany ETF	EWG			Х	
iShares MSCI Hong Kong ETF	EWH			Х	
iShares MSCI India ETF	INDA		X		X
iShares MSCI Japan ETF	EWJ			Х	
iShares MSCI Japan Small-Cap ETF	SCJ			X	
iShares MSCI Kokusai ETF	TOK			Х	
iShares MSCI Malaysia ETF	EWM			X	X
iShares MSCI Mexico ETF	EWW	X		Х	X
iShares MSCI Philippines ETF	EPHE			Х	X
iShares MSCI South Korea ETF	EWY			Х	X
iShares MSCI Taiwan ETF	EWT				X
iShares MSCI Thailand ETF	THD		X	Х	X
iShares MSCI United Kingdom ETF	EWU		X	X	
iShares MSCI USA Equal Weighted ETF	EUSA			Х	
iShares Russell 1000 Value ETF	IWD			Х	
iShares Russell 2000 ETF	IWM			Х	
iShares Russell 3000 ETF	IWV			Х	
iShares Select Dividend ETF	DVY			Х	

If you have any questions, please call 1-800-iShares (1-800-474-2737).

iShares® is a registered trademark of BlackRock Fund Advisors and its affiliates.


IS-A-AIFMD-0321



# **Table of Contents**

Fund Overview	S-1
More Information About the Fund	1
A Further Discussion of Principal Risks	2
A Further Discussion of Other Risks	14
Portfolio Holdings Information	20
Management	20
Shareholder Information	23
Distribution	32
Financial Highlights	33
Index Provider	34
Disclaimers	34

<sup>&</sup>quot;MSCI Germany Index" is a servicemark of MSCI Inc. and has been licensed for use for certain purposes by BlackRock Fund Advisors or its affiliates. iShares® and BlackRock® are registered trademarks of BlackRock Fund Advisors and its affiliates. The Fund is not sponsored, endorsed, sold, or promoted by MSCI Inc., nor does MSCI Inc. make any representation regarding the advisability of investing in the Fund.



## iSHARES® MSCI GERMANY ETF

Ticker: EWG Stock Exchange: NYSE Arca

### **Investment Objective**

The iShares MSCI Germany ETF (the "Fund") seeks to track the investment results of an index composed of German equities.

### Fees and Expenses

The following table describes the fees and expenses that you will incur if you buy, hold and sell shares of the Fund. The investment advisory agreement between iShares, Inc. (the "Company") and BlackRock Fund Advisors ("BFA") (the "Investment Advisory Agreement") provides that BFA will pay all operating expenses of the Fund, except the management fees, interest expenses, taxes, expenses incurred with respect to the acquisition and disposition of portfolio securities and the execution of portfolio transactions, including brokerage commissions, distribution fees or expenses, litigation expenses and any extraordinary expenses.

You may pay other fees, such as brokerage commissions and other fees to financial intermediaries, which are not reflected in the tables and examples below.

Annual Fund Operating Expenses (ongoing expenses that you pay each year as a percentage of the value of your investments)

Management Fees	Distribution and Service (12b-1) Fees	Other Expenses <sup>1</sup>	Total Annual Fund Operating Expenses
0.51%	None	0.00%	0.51%

<sup>&</sup>lt;sup>1</sup> The amount rounded to 0.00%.

**Example.** This Example is intended to help you compare the cost of owning shares of the Fund with the cost of investing in other funds. The Example assumes that you invest \$10,000 in the Fund for the time periods indicated and then sell all of your shares at the end of those periods. The Example also assumes that your investment has a 5% return each year and that the Fund's operating expenses remain the same. Although your actual costs may be higher or lower, based on these assumptions, your costs would be:

1 Year	3 Years	5 Years	10 Years
\$52	\$164	\$285	\$640

Portfolio Turnover. The Fund may pay transaction costs, such as commissions, when it buys and sells securities (or "turns over" its portfolio). A higher portfolio turnover rate may indicate higher transaction costs and may result in higher taxes when Fund shares are held in a taxable account. These costs, which are not reflected in the Annual Fund Operating Expenses or in the Example, affect the Fund's performance. During the most recent fiscal year, the Fund's portfolio turnover rate was 4% of the average value of its portfolio.

# Principal Investment Strategies

The Fund seeks to track the investment results of the MSCI Germany Index (the "Underlying Index"), which primarily consists of stocks traded on the Frankfurt Stock Exchange. The Underlying Index includes large- and mid-capitalization companies and may change over time. As of August 31, 2020, a significant portion of the Underlying Index is represented by securities of companies in the consumer discretionary, financials, industrials and information technology industries or sectors. The components of the Underlying Index are likely to change over time.

BFA uses a "passive" or indexing approach to try to achieve the Fund's investment objective. Unlike many investment companies, the Fund does not try to "beat" the index it tracks and does not seek temporary defensive positions when markets decline or appear overvalued.

Indexing may eliminate the chance that the Fund will substantially outperform the Underlying Index but also may reduce some of the risks of active management, such as poor security selection. Indexing seeks to achieve lower costs and better after-tax performance by aiming to keep portfolio turnover low in comparison to actively managed investment companies.

BFA uses a representative sampling indexing strategy to manage the Fund. "Representative sampling" is an indexing strategy that involves investing in a representative sample of securities that collectively has an investment profile similar to that of an applicable underlying index. The securities selected are expected to have, in the aggregate, investment characteristics (based on factors such as market capitalization and industry weightings), fundamental characteristics (such as return variability and yield) and liquidity measures similar to those of an applicable underlying index. The Fund may or may not hold all of the securities in the Underlying Index.

The Fund will at all times invest at least 80% of its assets in the securities of its Underlying Index and in depositary receipts representing securities in its Underlying Index. The Fund may invest the remainder of its assets in other securities, including securities not in the Underlying Index, but which BFA believes will help the Fund track the Underlying Index, and in other investments, including futures contracts, options on futures contracts, other types of options and swaps related to its Underlying Index, as well as cash and cash equivalents, including shares of money market funds advised by BFA or its affiliates. The Fund seeks to track the investment results of the Underlying Index before fees and expenses of the Fund.

The Fund may lend securities representing up to one-third of the value of the Fund's total assets (including the value of any collateral received).

The Underlying Index is sponsored by MSCI Inc. (the "Index Provider" or "MSCI"), which is independent of the Fund and BFA. The Index Provider determines the composition and relative weightings of the securities in the Underlying Index and publishes information regarding the market value of the Underlying Index.

Industry Concentration Policy. The Fund will concentrate its investments (i.e., hold 25% or more of its total assets) in a particular industry or group of industries to approximately the same extent that the Underlying Index is concentrated. For purposes of this limitation, securities of the U.S. government (including its agencies and instrumentalities) and repurchase agreements collateralized by U.S. government securities are not considered to be issued by members of any industry.

## **Summary of Principal Risks**

As with any investment, you could lose all or part of your investment in the Fund, and the Fund's performance could trail that of other investments. The Fund is subject to certain risks, including the principal risks noted below, any of which may adversely affect the Fund's net asset value per share ("NAV"), trading price, yield, total return and ability to meet its investment objective. The order of the below risk factors does not indicate the significance of any particular risk factor.

**Asset Class Risk.** Securities and other assets in the Underlying Index or in the Fund's portfolio may underperform in

comparison to the general financial markets, a particular financial market or other asset classes.

Authorized Participant Concentration Risk. Only an Authorized Participant (as defined in the Creations and *Redemptions* section of this prospectus (the "Prospectus")) may engage in creation or redemption transactions directly with the Fund, and none of those Authorized Participants is obligated to engage in creation and/or redemption transactions. The Fund has a limited number of institutions that may act as Authorized Participants on an agency basis (i.e., on behalf of other market participants). To the extent that Authorized Participants exit the business or are unable to proceed with creation or redemption orders with respect to the Fund and no other Authorized Participant is able to step forward to create or redeem, Fund shares may be more likely to trade at a premium or discount to NAV and possibly face trading halts or delisting. Authorized Participant concentration risk may be heightened for exchangetraded funds ("ETFs"), such as the Fund, that invest in securities issued by non-U.S. issuers or other securities or instruments that have lower trading volumes.

Concentration Risk. The Fund may be susceptible to an increased risk of loss, including losses due to adverse events that affect the Fund's investments more than the market as a whole, to the extent that the Fund's investments are concentrated in the securities and/or other assets of a particular issuer or issuers, country, group of countries, region, market, industry, group of industries, sector, market segment or asset class.

#### Consumer Discretionary Sector Risk.

The consumer discretionary sector may be affected by changes in domestic and international economies, exchange and interest rates, competition, consumers' disposable income, consumer preferences, social trends and marketing campaigns.

Currency Risk. Because the Fund's NAV is determined in U.S. dollars, the Fund's NAV could decline if the currency of a non-U.S. market in which the Fund invests depreciates against the U.S. dollar or if there are delays or limits on repatriation of such currency. Currency exchange rates can be very volatile and can change quickly and unpredictably. As a result, the Fund's NAV may change quickly and without warning.

Cybersecurity Risk. Failures or breaches of the electronic systems of the Fund, the Fund's adviser, distributor. the Index Provider and other service providers, market makers, Authorized Participants or the issuers of securities in which the Fund invests have the ability to cause disruptions, negatively impact the Fund's business operations and/or potentially result in financial losses to the Fund and its shareholders. While the Fund has established business. continuity plans and risk management systems seeking to address system breaches or failures, there are inherent limitations in such plans and systems. Furthermore, the Fund cannot control the cybersecurity plans and systems of the Fund's Index Provider and other service providers, market makers. Authorized Participants or issuers of securities in which the Fund invests.

**Equity Securities Risk.** Equity securities are subject to changes in value, and their values may be more volatile than those of other asset

classes. The Underlying Index is comprised of common stocks, which generally subject their holders to more risks than preferred stocks and debt securities because common stockholders' claims are subordinated to those of holders of preferred stocks and debt securities upon the bankruptcy of the issuer.

Financials Sector Risk. Performance of companies in the financials sector may be adversely impacted by many factors, including, among others, changes in government regulations, economic conditions, and interest rates, credit rating downgrades, and decreased liquidity in credit markets. The extent to which the Fund may invest in a company that engages in securities-related activities or banking is limited by applicable law. The impact of changes in capital requirements and recent or future regulation of any individual financial company, or of the financials sector as a whole, cannot be predicted. In recent years, cyberattacks and technology malfunctions and failures have become increasingly frequent in this sector and have caused significant losses to companies in this sector, which may negatively impact the Fund.

Index-Related Risk. There is no guarantee that the Fund's investment results will have a high degree of correlation to those of the Underlying Index or that the Fund will achieve its investment objective. Market disruptions and regulatory restrictions could have an adverse effect on the Fund's ability to adjust its exposure to the required levels in order to track the Underlying Index. Errors in index data, index computations or the construction of the Underlying Index in accordance with its methodology may occur from time to time and may not be identified

and corrected by the Index Provider for a period of time or at all, which may have an adverse impact on the Fund and its shareholders. Unusual market conditions may cause the Index Provider to postpone a scheduled rebalance, which could cause the Underlying Index to vary from its normal or expected composition.

Industrials Sector Risk. Companies in the industrials sector may be adversely affected by changes in the supply of and demand for products and services, product obsolescence, claims for environmental damage or product liability and changes in general economic conditions, among other factors.

Infectious Illness Risk. An outbreak of an infectious respiratory illness, COVID-19, caused by a novel coronavirus has resulted in travel restrictions, disruption of healthcare systems, prolonged quarantines, cancellations, supply chain disruptions, lower consumer demand, layoffs, ratings downgrades, defaults and other significant economic impacts. Certain markets have experienced temporary closures, extreme volatility, severe losses, reduced liquidity and increased trading costs. These events will have an impact on the Fund and its investments and could impact the Fund's ability to purchase or sell securities or cause elevated tracking error and increased premiums or discounts to the Fund's NAV. Other infectious illness outbreaks in the future may result in similar impacts.

Information Technology Sector Risk.
Information technology companies face intense competition and potentially rapid product obsolescence. They are also heavily dependent on intellectual property rights and may be adversely

affected by the loss or impairment of those rights. Companies in the information technology sector are facing increased government and regulatory scrutiny and may be subject to adverse government or regulatory action. Companies in the software industry may be adversely affected by, among other things, the decline or fluctuation of subscription renewal rates for their products and services and actual or perceived vulnerabilities in their products or services.

Issuer Risk. The performance of the Fund depends on the performance of individual securities to which the Fund has exposure. Changes in the financial condition or credit rating of an issuer of those securities may cause the value of the securities to decline.

Large-Capitalization Companies Risk.
Large-capitalization companies may be less able than smaller capitalization companies to adapt to changing market conditions. Large-capitalization companies may be more mature and subject to more limited growth potential compared with smaller capitalization companies. During different market cycles, the performance of large-capitalization companies has trailed the overall performance of the broader securities markets.

**Management Risk.** As the Fund will not fully replicate the Underlying Index, it is subject to the risk that BFA's investment strategy may not produce the intended results.

Market Risk. The Fund could lose money over short periods due to short-term market movements and over longer periods during more prolonged market downturns. Local, regional or global events such as war, acts of terrorism, the spread of infectious

illness or other public health issues, recessions, or other events could have a significant impact on the Fund and its investments and could result in increased premiums or discounts to the Fund's NAV.

Market Trading Risk. The Fund faces numerous market trading risks, including the potential lack of an active market for Fund shares, losses from trading in secondary markets, periods of high volatility and disruptions in the creation/redemption process. ANY OF THESE FACTORS, AMONG OTHERS, MAY LEAD TO THE FUND'S SHARES TRADING AT A PREMIUM OR DISCOUNT TO NAV.

## **National Closed Market Trading Risk.**To the extent that the underlying

To the extent that the underlying securities and/or other assets held by the Fund trade on foreign exchanges or in foreign markets that may be closed when the securities exchange on which the Fund's shares trade is open, there are likely to be deviations between the current price of such an underlying security and the last quoted price for the underlying security (i.e., the Fund's quote from the closed foreign market). The impact of a closed foreign market on the Fund is likely to be greater where a large portion of the Fund's underlying securities and/or other assets trade on that closed foreign market or when the foreign market is closed for unscheduled reasons. These deviations could result in premiums or discounts to the Fund's NAV that may be greater than those experienced by other ETFs.

**Non-Diversification Risk.** The Fund may invest a large percentage of its assets in securities issued by or representing a small number of issuers. As a result, the Fund's performance may

depend on the performance of a small number of issuers.

Non-U.S. Securities Risk. Investments in the securities of non-U.S. issuers are subject to the risks associated with investing in those non-U.S. markets, such as heightened risks of inflation or nationalization. The Fund may lose money due to political, economic and geographic events affecting issuers of German securities or German markets. In addition, non-U.S. securities markets may trade a small number of securities and may be unable to respond effectively to changes in trading volume, potentially making prompt liquidation of holdings difficult or impossible at times. The Fund is specifically exposed to European Economic Risk.

Operational Risk. The Fund is exposed to operational risks arising from a number of factors, including, but not limited to, human error, processing and communication errors, errors of the Fund's service providers, counterparties or other third-parties, failed or inadequate processes and technology or systems failures. The Fund and BFA seek to reduce these operational risks through controls and procedures. However, these measures do not address every possible risk and may be inadequate to address significant operational risks.

Passive Investment Risk. The Fund is not actively managed, and BFA generally does not attempt to take defensive positions under any market conditions, including declining markets.

#### Reliance on Trading Partners Risk.

The Fund invests in a country whose economy is heavily dependent upon trading with key partners. Any reduction in this trading may have an adverse impact on the Fund's investments.

Through its holdings of securities of certain issuers, the Fund is specifically exposed to Asian Economic Risk, European Economic Risk and U.S. Economic Risk.

Risk of Investing in Germany. The Fund's investments in German issuers subjects the Fund to legal, regulatory, political, currency, security, and economic risks specific to Germany. Recently, new concerns have emerged in relation to the economic health of the European Union (the "EU"), which have led to downward pressure on the earnings of certain financial institutions, including German financial services companies. Germany has an industrial and export dependent economy and therefore relies heavily on trade with key trading partners, including the Netherlands, China, the U.S., the United Kingdom (the "U.K."), France, Italy and other European countries. Germany is dependent on the economies of these other countries, and a decline in the price or demand for German exports may have an adverse impact on its economy.

Securities Lending Risk. The Fund may engage in securities lending. Securities lending involves the risk that the Fund may lose money because the borrower of the loaned securities fails to return the securities in a timely manner or at all. The Fund could also lose money in the event of a decline in the value of collateral provided for loaned securities or a decline in the value of any investments made with cash collateral. These events could also trigger adverse tax consequences for the Fund.

**Tracking Error Risk.** The Fund may be subject to tracking error, which is the divergence of the Fund's performance from that of the Underlying Index.

Tracking error may occur because of differences between the securities and other instruments held in the Fund's portfolio and those included in the Underlying Index, pricing differences (including, as applicable, differences between a security's price at the local market close and the Fund's valuation of a security at the time of calculation of the Fund's NAV), transaction costs incurred by the Fund, the Fund's holding of uninvested cash, differences in timing of the accrual of or the valuation of dividends or interest, the requirements to maintain passthrough tax treatment, portfolio transactions carried out to minimize the distribution of capital gains to shareholders, acceptance of custom baskets, changes to the Underlying Index or the costs to the Fund of complying with various new or existing regulatory requirements. This risk may be heightened during times of increased market volatility or other unusual market conditions. Tracking error also may result because the Fund incurs fees and expenses, while the Underlying Index does not.

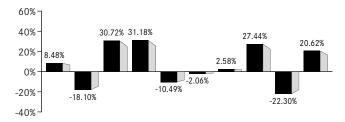
Valuation Risk. The price the Fund could receive upon the sale of a security or other asset may differ from the Fund's valuation of the security or other asset and from the value used by the Underlying Index, particularly for securities or other assets that trade in low volume or volatile markets or that are valued using a fair value methodology as a result of trade suspensions or for other reasons. In addition, the value of the securities or other assets in the Fund's portfolio may change on days or during time periods when shareholders will not be able to purchase or sell the Fund's shares. Authorized Participants who purchase or redeem Fund shares on days when the Fund is holding fair-valued securities may receive fewer or more shares, or lower or higher redemption proceeds, than they would have received had the Fund not fair-valued securities or used a

different valuation methodology. The Fund's ability to value investments may be impacted by technological issues or errors by pricing services or other third-party service providers.

#### **Performance Information**

The bar chart and table that follow show how the Fund has performed on a calendar year basis and provide an indication of the risks of investing in the Fund. Both assume that all dividends and distributions have been reinvested in the Fund. Past performance (before and after taxes) does not necessarily indicate how the Fund will perform in the future.

### Year by Year Returns<sup>1</sup> (Years Ended December 31)



2010 2011 2012 2013 2014 2015 2016 2017 2018 2019

The best calendar quarter return during the periods shown above was 20.75% in the 1st quarter of 2012; the worst was -30.99% in the 3rd quarter of 2011.

Updated performance information, including the Fund's current NAV, may be obtained by visiting our website at www.iShares.com or by calling 1-800-iShares (1-800-474-2737) (toll free).

<sup>&</sup>lt;sup>1</sup> The Fund's year-to-date return as of September 30, 2020 was -0.03%.

## Average Annual Total Returns (for the periods ended December 31, 2019)

	One Year	Five Years	Ten Years
(Inception Date: 3/12/1996)			
Return Before Taxes	20.62%	3.71%	5.05%
Return After Taxes on Distributions <sup>1</sup>	20.29%	3.46%	4.88%
Return After Taxes on Distributions and Sale of Fund			
Shares <sup>1</sup>	13.08%	3.14%	4.33%
MSCI Germany Index (Index returns do not reflect			
deductions for fees, expenses, or taxes)	20.77%	3.89%	5.18%

<sup>&</sup>lt;sup>1</sup> After-tax returns in the table above are calculated using the historical highest individual U.S. federal marginal income tax rates and do not reflect the impact of state or local taxes. Actual after-tax returns depend on an investor's tax situation and may differ from those shown, and after-tax returns shown are not relevant to tax-exempt investors or investors who hold shares through tax-deferred arrangements, such as 401(k) plans or individual retirement accounts ("IRAs"). Fund returns after taxes on distributions and sales of Fund shares are calculated assuming that an investor has sufficient capital gains of the same character from other investments to offset any capital losses from the sale of Fund shares. As a result, Fund returns after taxes on distributions and sales of Fund shares may exceed Fund returns before taxes and/or returns after taxes on distributions.

### Management

**Investment Adviser.** BlackRock Fund Advisors.

Portfolio Managers. Rachel Aguirre, Jennifer Hsui, Alan Mason, Greg Savage and Amy Whitelaw (the "Portfolio Managers") are primarily responsible for the day-to-day management of the Fund. Each Portfolio Manager supervises a portfolio management team. Ms. Hsui, Mr. Mason and Mr. Savage have been Portfolio Managers of the Fund since 2012, 2016 and 2008, respectively. Ms. Aguirre and Ms. Whitelaw have been Portfolio Managers of the Fund since 2018.

# Purchase and Sale of Fund Shares

The Fund is an FTF. Individual shares of the Fund may only be bought and sold in the secondary market through a brokerdealer. Because ETF shares trade at market prices rather than at NAV, shares may trade at a price greater than NAV (a premium) or less than NAV (a discount). An investor may incur costs attributable to the difference between the highest price a buyer is willing to pay to purchase shares of the Fund (bid) and the lowest price a seller is willing to accept for shares of the Fund (ask) when buying or selling shares in the secondary market (the "bid-ask spread").

### **Tax Information**

The Fund intends to make distributions that may be taxable to you as ordinary income or capital gains, unless you are investing through a tax-deferred arrangement such as a 401(k) plan or an IRA, in which case, your distributions generally will be taxed when withdrawn.

# Payments to Broker-Dealers and Other Financial Intermediaries

If you purchase shares of the Fund through a broker-dealer or other financial intermediary (such as a bank), BFA or other related companies may pay the intermediary for marketing activities and presentations, educational training programs, conferences, the development of technology platforms and reporting systems or other services related to the sale or promotion of the Fund. These payments may create a conflict of interest by influencing the broker-dealer or other intermediary and your salesperson to recommend the Fund over another investment. Ask your salesperson or visit your financial intermediary's website for more information.

### More Information About the Fund

This Prospectus contains important information about investing in the Fund. Please read this Prospectus carefully before you make any investment decisions. Additional information regarding the Fund is available at www.iShares.com.

BFA is the investment adviser to the Fund. Shares of the Fund are listed for trading on NYSE Arca, Inc. ("NYSE Arca"). The market price for a share of the Fund may be different from the Fund's most recent NAV.

ETFs are funds that trade like other publicly-traded securities. The Fund is designed to track an index. Similar to shares of an index mutual fund, each share of the Fund represents an ownership interest in an underlying portfolio of securities and other instruments intended to track a market index. Unlike shares of a mutual fund, which can be bought and redeemed from the issuing fund by all shareholders at a price based on NAV, shares of the Fund may be purchased or redeemed directly from the Fund at NAV solely by Authorized Participants and only in aggregations of a specified number of shares ("Creation Units"). Also unlike shares of a mutual fund, shares of the Fund are listed on a national securities exchange and trade in the secondary market at market prices that change throughout the day.

The Fund invests in a particular segment of the securities markets and seeks to track the performance of a securities index that is not representative of the market as a whole. The Fund is designed to be used as part of broader asset allocation strategies. Accordingly, an investment in the Fund should not constitute a complete investment program.

An index is a financial calculation, based on a grouping of financial instruments, and is not an investment product, while the Fund is an actual investment portfolio. The performance of the Fund and the Underlying Index may vary for a number of reasons, including transaction costs, non-U.S. currency valuations, asset valuations, corporate actions (such as mergers and spin-offs), timing variances and differences between the Fund's portfolio and the Underlying Index resulting from the Fund's use of representative sampling or from legal restrictions (such as diversification requirements) that apply to the Fund but not to the Underlying Index. From time to time, the Index Provider may make changes to the methodology or other adjustments to the Underlying Index. Unless otherwise determined by BFA, any such change or adjustment will be reflected in the calculation of the Underlying Index performance on a going-forward basis after the effective date of such change or adjustment. Therefore, the Underlying Index performance shown for periods prior to the effective date of any such change or adjustment will generally not be recalculated or restated to reflect such change or adjustment.

"Tracking error" is the divergence of the Fund's performance from that of the Underlying Index. BFA expects that, over time, the Fund's tracking error will not exceed 5%. Because the Fund uses a representative sampling indexing strategy, it can be expected to have a larger tracking error than if it used a replication indexing strategy. "Replication" is an indexing strategy in which a fund invests in substantially all of the

securities in its underlying index in approximately the same proportions as in the underlying index.

An investment in the Fund is not a bank deposit and it is not insured or guaranteed by the Federal Deposit Insurance Corporation or any other government agency, BFA or any of its affiliates.

The Fund's investment objective and the Underlying Index may be changed without shareholder approval.

## A Further Discussion of Principal Risks

The Fund is subject to various risks, including the principal risks noted below, any of which may adversely affect the Fund's NAV, trading price, yield, total return and ability to meet its investment objective. You could lose all or part of your investment in the Fund, and the Fund could underperform other investments. The order of the below risk factors does not indicate the significance of any particular risk factor.

Asian Economic Risk. Many Asian economies have experienced rapid growth and industrialization in recent years, but there is no assurance that this growth rate will be maintained. Other Asian economies, however, have experienced high inflation, high unemployment, currency devaluations and restrictions, and over-extension of credit. Geopolitical hostility, political instability, and economic or environmental events in any one Asian country may have a significant economic effect on the entire Asian region, as well as on major trading partners outside Asia. Any adverse event in the Asian markets may have a significant adverse effect on some or all of the economies of the countries in which the Fund invests. Many Asian countries are subject to political risk, including political instability, corruption and regional conflict with neighboring countries. North Korea and South Korea each have substantial military capabilities, and historical tensions between the two countries present the risk of war. Escalated tensions involving the two countries and any outbreak of hostilities between the two countries, or even the threat of an outbreak of hostilities, could have a severe adverse effect on the entire Asian region. Certain Asian countries have developed increasingly strained relationships with the U.S., and if these relations were to worsen, they could adversely affect Asian issuers that rely on the U.S. for trade. In addition, many Asian countries are subject to social and labor risks associated with demands for improved political, economic and social conditions. These risks, among others, may adversely affect the value of the Fund's investments.

Asset Class Risk. The securities and other assets in the Underlying Index or in the Fund's portfolio may underperform in comparison to other securities or indexes that track other countries, groups of countries, regions, industries, groups of industries, markets, market segments, asset classes or sectors. Various types of securities, currencies and indexes may experience cycles of outperformance and underperformance in comparison to the general financial markets depending upon a number of factors including, among other things, inflation, interest rates, productivity, global demand for local products or resources, and regulation and governmental controls. This may cause the Fund to underperform other investment vehicles that invest in different asset classes.

Authorized Participant Concentration Risk. Only an Authorized Participant may engage in creation or redemption transactions directly with the Fund, and none of those Authorized Participants is obligated to engage in creation and/or redemption transactions. The Fund has a limited number of institutions that may act as Authorized Participants on an agency basis (*i.e.*, on behalf of other market participants). To the extent that Authorized Participants exit the business or are unable to proceed with creation or redemption orders with respect to the Fund and no other Authorized Participant is able to step forward to create or redeem Creation Units, Fund shares may be more likely to trade at a premium or discount to NAV and possibly face trading halts or delisting. Authorized Participant concentration risk may be heightened because ETFs, such as the Fund, that invest in securities issued by non-U.S. issuers or other securities or instruments that are less widely traded often involve greater settlement and operational issues and capital costs for Authorized Participants, which may limit the availability of Authorized Participants.

Concentration Risk. The Fund may be susceptible to an increased risk of loss, including losses due to adverse events that affect the Fund's investments more than the market as a whole, to the extent that the Fund's investments are concentrated in the securities and/or other assets of a particular issuer or issuers, country, group of countries, region, market, industry, group of industries, sector, market segment or asset class. The Fund may be more adversely affected by the underperformance of those securities and/or other assets, may experience increased price volatility and may be more susceptible to adverse economic, market, political or regulatory occurrences affecting those securities and/or other assets than a fund that does not concentrate its investments.

Consumer Discretionary Sector Risk. The success of consumer product manufacturers and retailers is tied closely to the performance of domestic and international economies, interest rates, exchange rates, competition, consumer confidence, changes in demographics and consumer preferences. Companies in the consumer discretionary sector depend heavily on disposable household income and consumer spending, and may be strongly affected by social trends and marketing campaigns. These companies may be subject to severe competition, which may have an adverse impact on their profitability.

**Currency Risk.** Because the Fund's NAV is determined on the basis of the U.S. dollar, investors may lose money if the currency of a non-U.S. market in which the Fund invests depreciates against the U.S. dollar or if there are delays or limits on repatriation of such currency, even if such currency value of the Fund's holdings in that market increases. Currency exchange rates can be very volatile and can change quickly and unpredictably. As a result, the Fund's NAV may change quickly and without warning.

**Cybersecurity Risk.** With the increased use of technologies such as the internet to conduct business, the Fund, Authorized Participants, service providers and the relevant listing exchange are susceptible to operational, information security and related "cyber" risks both directly and through their service providers. Similar types of cybersecurity risks are also present for issuers of securities in which the Fund invests, which could result in material adverse consequences for such issuers and may cause

the Fund's investment in such portfolio companies to lose value. Unlike many other types of risks faced by the Fund, these risks typically are not covered by insurance. In general, cyber incidents can result from deliberate attacks or unintentional events. Cyber incidents include, but are not limited to, gaining unauthorized access to digital systems (e.g., through "hacking" or malicious software coding) for purposes of misappropriating assets or sensitive information, corrupting data, or causing operational disruption. Cyberattacks may also be carried out in a manner that does not require gaining unauthorized access, such as causing denial-of-service attacks on websites (i.e., efforts to make network services unavailable to intended users). Recently, geopolitical tensions may have increased the scale and sophistication of deliberate attacks, particularly those from nation-states or from entities with nation-state backing.

Cybersecurity failures by or breaches of the systems of the Fund's adviser, distributor and other service providers (including, but not limited to, index and benchmark providers, fund accountants, custodians, transfer agents and administrators), market makers, Authorized Participants or the issuers of securities in which the Fund invests, have the ability to cause disruptions and impact business operations, potentially resulting in: financial losses, interference with the Fund's ability to calculate its NAV, disclosure of confidential trading information, impediments to trading, submission of erroneous trades or erroneous creation or redemption orders, the inability of the Fund or its service providers to transact business, violations of applicable privacy and other laws, regulatory fines, penalties, reputational damage, reimbursement or other compensation costs, or additional compliance costs. In addition, cyberattacks may render records of Fund assets and transactions, shareholder ownership of Fund shares, and other data integral to the functioning of the Fund inaccessible or inaccurate or incomplete. Substantial costs may be incurred by the Fund in order to resolve or prevent cyber incidents in the future. While the Fund has established business continuity plans in the event of, and risk management systems to prevent, such cyber incidents, there are inherent limitations in such plans and systems, including the possibility that certain risks have not been identified and that prevention and remediation efforts will not be successful or that cyberattacks will go undetected. Furthermore, the Fund cannot control the cybersecurity plans and systems put in place by service providers to the Fund, issuers in which the Fund invests, the Index Provider, market makers or Authorized Participants. The Fund and its shareholders could be negatively impacted as a result.

**Equity Securities Risk.** The Fund invests in equity securities, which are subject to changes in value that may be attributable to market perception of a particular issuer or to general stock market fluctuations that affect all issuers. Investments in equity securities may be more volatile than investments in other asset classes. The Underlying Index is comprised of common stocks, which generally subject their holders to more risks than preferred stocks and debt securities because common stockholders' claims are subordinated to those of holders of preferred stocks and debt securities upon the bankruptcy of the issuer.

**European Economic Risk.** The Economic and Monetary Union (the "eurozone") of the EU requires compliance by member states that are members of the eurozone with restrictions on inflation rates, deficits, interest rates and debt levels, as well as fiscal

and monetary controls, each of which may significantly affect every country in Europe, including those countries that are not members of the eurozone. Changes in imports or exports, changes in governmental or EU regulations on trade, changes in the exchange rate of the euro (the common currency of eurozone countries), the default or threat of default by an EU member state on its sovereign debt and/or an economic recession in an EU member state may have a significant adverse effect on the economies of other EU member states and their trading partners. The European financial markets have historically experienced volatility and adverse trends due to concerns about economic downturns or rising government debt levels in several European countries, including, but not limited to, Austria, Belgium, Cyprus, France, Greece, Ireland, Italy, Portugal, Spain and Ukraine. These events have adversely affected the exchange rate of the euro and may continue to significantly affect European countries.

Responses to financial problems by European governments, central banks and others, including austerity measures and reforms, may not produce the desired results, may result in social unrest, may limit future growth and economic recovery or may have other unintended consequences. Further defaults or restructurings by governments and other entities of their debt could have additional adverse effects on economies, financial markets and asset valuations around the world. In addition, one or more countries may abandon the euro and/or withdraw from the EU. The U.K. left the EU ("Brexit") on January 31, 2020, subject to a transitional period ending December 31, 2020. During the transitional period, although the U.K. is no longer a member state of the EU, it remains subject to EU law and regulations as if it were still a member state. The U.K. and the EU are to negotiate the terms of their future trading relationship during the transitional period. Accordingly, the terms of such trading relationship remain uncertain. The outcome of such negotiations may give rise to significant uncertainties and instability in the financial markets as the U.K. negotiates the terms of its future relationship with the EU. The Fund will face risks associated with the potential uncertainty and consequences leading up to and that may follow Brexit, including with respect to volatility in exchange rates and interest rates. Brexit could adversely affect European or worldwide political, regulatory, economic or market conditions and could contribute to instability in global political institutions, regulatory agencies and financial markets. Brexit has also led to legal uncertainty and could lead to politically divergent national laws and regulations as a new relationship between the U.K. and EU is defined and the U.K. determines which EU laws to replace or replicate. Any of these effects of Brexit could adversely affect any of the companies to which the Fund has exposure and any other assets in which the Fund invests. The political, economic and legal consequences of Brexit are not yet fully known. In the short term, financial markets may experience heightened volatility, particularly those in the U.K. and Europe, but possibly worldwide. The U.K. and Europe may be less stable than they have been in recent years, and investments in the U.K. and the EU may be difficult to value, or subject to greater or more frequent volatility. In the longer term, there is likely to be a period of significant political, regulatory and commercial uncertainty as the U.K. seeks to negotiate the terms of its future trading relationships.

Secessionist movements, such as the Catalan movement in Spain and the independence movement in Scotland, as well as governmental or other responses to such movements, may also create instability and uncertainty in the region. In addition,

the national politics of countries in the EU have been unpredictable and subject to influence by disruptive political groups and ideologies. The governments of EU countries may be subject to change and such countries may experience social and political unrest. Unanticipated or sudden political or social developments may result in sudden and significant investment losses. The occurrence of terrorist incidents throughout Europe could also impact financial markets. The impact of these events is not clear but could be significant and far-reaching and could adversely affect the value and liquidity of the Fund's investments.

Financials Sector Risk. Companies in the financials sector of an economy are subject to extensive governmental regulation and intervention, which may adversely affect the scope of their activities, the prices they can charge, the amount of capital they must maintain and, potentially, their size. The extent to which the Fund may invest in a company that engages in securities-related activities or banking is limited by applicable law. Governmental regulation may change frequently and may have significant adverse consequences for companies in the financials sector, including effects not intended by such regulation. Recently enacted legislation in the U.S. has relaxed capital requirements and other regulatory burdens on certain U.S. banks. While the effect of the legislation may benefit certain companies in the financials sector, including non-U.S. financials sector companies, increased risk taking by affected banks may also result in greater overall risk in the U.S. and global financials sector. The impact of changes in capital requirements, or recent or future regulation in various countries, on any individual financial company or on the financials sector as a whole cannot be predicted. Certain risks may impact the value of investments in the financials sector more severely than those of investments outside this sector, including the risks associated with companies that operate with substantial financial leverage. Companies in the financials sector may also be adversely affected by increases in interest rates and loan losses, decreases in the availability of money or asset valuations, credit rating downgrades and adverse conditions in other related markets. Insurance companies, in particular, may be subject to severe price competition and/or rate regulation, which may have an adverse impact on their profitability. The financials sector is particularly sensitive to fluctuations in interest rates. The financials sector is also a target for cyberattacks, and may experience technology malfunctions and disruptions. In recent years, cyberattacks and technology malfunctions and failures have become increasingly frequent in this sector and have reportedly caused losses to companies in this sector, which may negatively impact the Fund.

Index-Related Risk. The Fund seeks to achieve a return that corresponds generally to the price and yield performance, before fees and expenses, of the Underlying Index as published by the Index Provider. There is no assurance that the Index Provider or any agents that may act on its behalf will compile the Underlying Index accurately, or that the Underlying Index will be determined, composed or calculated accurately. While the Index Provider provides descriptions of what the Underlying Index is designed to achieve, neither the Index Provider nor its agents provide any warranty or accept any liability in relation to the quality, accuracy or completeness of the Underlying Index or its related data, and they do not guarantee that the Underlying Index will be in line with the Index Provider's methodology. BFA's mandate as described in this Prospectus is to manage the Fund consistently with the Underlying Index provided by the Index Provider

to BFA. BFA does not provide any warranty or guarantee against the Index Provider's or any agent's errors. Errors in respect of the quality, accuracy and completeness of the data used to compile the Underlying Index may occur from time to time and may not be identified and corrected by the Index Provider for a period of time or at all, particularly where the indices are less commonly used as benchmarks by funds or managers. Such errors may negatively or positively impact the Fund and its shareholders. For example, during a period where the Underlying Index contains incorrect constituents, the Fund would have market exposure to such constituents and would be underexposed to the Underlying Index's other constituents. Shareholders should understand that any gains from Index Provider errors will be kept by the Fund and its shareholders and any losses or costs resulting from Index Provider errors will be borne by the Fund and its shareholders.

Unusual market conditions may cause the Index Provider to postpone a scheduled rebalance to the Underlying Index, which could cause the Underlying Index to vary from its normal or expected composition. The postponement of a scheduled rebalance in a time of market volatility could mean that constituents of the Underlying Index that would otherwise be removed at rebalance due to changes in market capitalizations, issuer credit ratings, or other reasons may remain, causing the performance and constituents of the Underlying Index to vary from those expected under normal conditions. Apart from scheduled rebalances, the Index Provider or its agents may carry out additional ad hoc rebalances to the Underlying Index due to reaching certain weighting constraints, unusual market conditions or corporate events or in order, for example, to correct an error in the selection of index constituents. When the Underlying Index is rebalanced and the Fund in turn rebalances its portfolio to attempt to increase the correlation between the Fund's portfolio and the Underlying Index, any transaction costs and market exposure arising from such portfolio rebalancing will be borne directly by the Fund and its shareholders. Therefore, errors and additional ad hoc rebalances carried out by the Index Provider or its agents to the Underlying Index may increase the costs to and the tracking error risk of the Fund.

Industrials Sector Risk. The value of securities issued by companies in the industrials sector may be adversely affected by supply and demand changes related to their specific products or services and industrials sector products in general. The products of manufacturing companies may face obsolescence due to rapid technological developments and frequent new product introduction. Global events, trade disputes and changes in government regulations, economic conditions and exchange rates may adversely affect the performance of companies in the industrials sector. Companies in the industrials sector may be adversely affected by liability for environmental damage and product liability claims. The industrials sector may also be adversely affected by changes or trends in commodity prices, which may be influenced by unpredictable factors. Companies in the industrials sector, particularly aerospace and defense companies, may also be adversely affected by government spending policies because companies in this sector tend to rely to a significant extent on government demand for their products and services.

**Infectious Illness Risk.** An outbreak of an infectious respiratory illness, COVID-19, caused by a novel coronavirus that was first detected in December 2019 has spread

globally. The impact of this outbreak has adversely affected the economies of many nations and the global economy, and may impact individual issuers and capital markets in ways that cannot be foreseen. The duration of the outbreak and its effects cannot be predicted with certainty. Any market or economic disruption can be expected to result in elevated tracking error and increased premiums or discounts to the Fund's NAV.

- General Impact. This outbreak has resulted in travel restrictions, closed international borders, enhanced health screenings at ports of entry and elsewhere, disruption of and delays in healthcare service preparation and delivery, prolonged quarantines, cancellations, supply chain disruptions, lower consumer demand, temporary closures of stores, restaurants and other commercial establishments, layoffs, defaults and other significant economic impacts, as well as general concern and uncertainty.
- Market Volatility. The outbreak has also resulted in extreme volatility, severe losses, and disruptions in markets which can adversely impact the Fund and its investments, including impairing hedging activity to the extent a Fund engages in such activity, as expected correlations between related markets or instruments may no longer apply. In addition, to the extent the Fund invests in short-term instruments that have negative yields, the Fund's value may be impaired as a result. Certain issuers of equity securities have cancelled or announced the suspension of dividends. The outbreak has, and may continue to, negatively affect the credit ratings of some fixed income securities and their issuers.
- Market Closures. Certain local markets have been or may be subject to closures, and there can be no assurance that trading will continue in any local markets in which the Fund may invest, when any resumption of trading will occur or, once such markets resume trading, whether they will face further closures. Any suspension of trading in markets in which the Fund invests will have an impact on the Fund and its investments and will impact the Fund's ability to purchase or sell securities in such markets.
- Operational Risk. The outbreak could also impair the information technology and other operational systems upon which the Fund's service providers, including BFA, rely, and could otherwise disrupt the ability of employees of the Fund's service providers to perform critical tasks relating to the Fund, for example, due to the service providers' employees performing tasks in alternate locations than under normal operating conditions or the illness of certain employees of the Fund's service providers.
- Governmental Interventions. Governmental and quasi-governmental authorities and regulators throughout the world have responded to the outbreak and the resulting economic disruptions with a variety of fiscal and monetary policy changes, including direct capital infusions into companies and other issuers, new monetary policy tools, and lower interest rates. An unexpected or sudden reversal of these policies, or the ineffectiveness of such policies, is likely to increase market volatility, which could adversely affect the Fund's investments.
- Pre-Existing Conditions. Public health crises caused by the outbreak may exacerbate
  other pre-existing political, social and economic risks in certain countries or
  globally.

Other infectious illness outbreaks that may arise in the future could have similar or other unforeseen effects.

Information Technology Sector Risk. Information technology companies face intense competition, both domestically and internationally, which may have an adverse effect on their profit margins. Like other technology companies, information technology companies may have limited product lines, markets, financial resources or personnel. The products of information technology companies may face obsolescence due to rapid technological developments, frequent new product introduction, unpredictable changes in growth rates and competition for the services of qualified personnel. Companies in the information technology sector are heavily dependent on patent and intellectual property rights. The loss or impairment of these rights may adversely affect the profitability of these companies. Companies in the information technology sector are facing increased government and regulatory scrutiny and may be subject to adverse government or regulatory action. Companies in the application software industry, in particular, may also be negatively affected by the decline or fluctuation of subscription renewal rates for their products and services, which may have an adverse effect on profit margins. Companies in the systems software industry may be adversely affected by, among other things, actual or perceived security vulnerabilities in their products and services, which may result in individual or class action lawsuits, state or federal enforcement actions and other remediation costs.

**Issuer Risk.** The performance of the Fund depends on the performance of individual securities to which the Fund has exposure. Any issuer of these securities may perform poorly, causing the value of its securities to decline. Poor performance may be caused by poor management decisions, competitive pressures, changes in technology, expiration of patent protection, disruptions in supply, labor problems or shortages, corporate restructurings, fraudulent disclosures, credit deterioration of the issuer or other factors. Issuers may, in times of distress or at their own discretion, decide to reduce or eliminate dividends, which may also cause their stock prices to decline. An issuer may also be subject to risks associated with the countries, states and regions in which the issuer resides, invests, sells products, or otherwise conducts operations.

Large-Capitalization Companies Risk. Large-capitalization companies may be less able than smaller capitalization companies to adapt to changing market conditions. Large-capitalization companies may be more mature and subject to more limited growth potential compared with smaller capitalization companies. During different market cycles, the performance of large-capitalization companies has trailed the overall performance of the broader securities markets.

**Management Risk.** Because BFA uses a representative sampling indexing strategy, the Fund will not fully replicate the Underlying Index and may hold securities not included in the Underlying Index. As a result, the Fund is subject to the risk that BFA's investment strategy, the implementation of which is subject to a number of constraints, may not produce the intended results.

**Market Risk.** The Fund could lose money over short periods due to short-term market movements and over longer periods during more prolonged market downturns. The value of a security or other asset may decline due to changes in general market conditions, economic trends or events that are not specifically related to the issuer of

the security or other asset, or factors that affect a particular issuer or issuers, exchange or exchanges, country, group of countries, region, market, industry, group of industries, sector or asset class. Local, regional or global events such as war, acts of terrorism, the spread of infectious illness or other public health issues, recessions, or other events could have a significant impact on the Fund and its investments and could result in increased premiums or discounts to the Fund's NAV. During a general market downturn, multiple asset classes may be negatively affected. Changes in market conditions and interest rates generally do not have the same impact on all types of securities and instruments.

#### **Market Trading Risk**

Absence of Active Market. Although shares of the Fund are listed for trading on one or more stock exchanges, there can be no assurance that an active trading market for such shares will develop or be maintained by market makers or Authorized Participants.

Risk of Secondary Listings. The Fund's shares may be listed or traded on U.S. and non-U.S. stock exchanges other than the U.S. stock exchange where the Fund's primary listing is maintained, and may otherwise be made available to non-U.S. investors through funds or structured investment vehicles similar to depositary receipts. There can be no assurance that the Fund's shares will continue to trade on any such stock exchange or in any market or that the Fund's shares will continue to meet the requirements for listing or trading on any exchange or in any market. The Fund's shares may be less actively traded in certain markets than in others, and investors are subject to the execution and settlement risks and market standards of the market where they or their broker direct their trades for execution. Certain information available to investors who trade Fund shares on a U.S. stock exchange during regular U.S. market hours may not be available to investors who trade in other markets, which may result in secondary market prices in such markets being less efficient.

Secondary Market Trading Risk. Shares of the Fund may trade in the secondary market at times when the Fund does not accept orders to purchase or redeem shares. At such times, shares may trade in the secondary market with more significant premiums or discounts than might be experienced at times when the Fund accepts purchase and redemption orders.

Secondary market trading in Fund shares may be halted by a stock exchange because of market conditions or for other reasons. In addition, trading in Fund shares on a stock exchange or in any market may be subject to trading halts caused by extraordinary market volatility pursuant to "circuit breaker" rules on the stock exchange or market.

Shares of the Fund, similar to shares of other issuers listed on a stock exchange, may be sold short and are therefore subject to the risk of increased volatility and price decreases associated with being sold short.

Shares of the Fund May Trade at Prices Other Than NAV. Shares of the Fund trade on stock exchanges at prices at, above or below the Fund's most recent NAV. The NAV of the Fund is calculated at the end of each business day and fluctuates with changes in the market value of the Fund's holdings. The trading price of the Fund's shares

fluctuates continuously throughout trading hours based on both market supply of and demand for Fund shares and the underlying value of the Fund's portfolio holdings or NAV. As a result, the trading prices of the Fund's shares may deviate significantly from NAV during periods of market volatility. ANY OF THESE FACTORS, AMONG OTHERS, MAY LEAD TO THE FUND'S SHARES TRADING AT A PREMIUM OR DISCOUNT TO NAV. However, because shares can be created and redeemed in Creation Units at NAV, BFA believes that large discounts or premiums to the NAV of the Fund are not likely to be sustained over the long term (unlike shares of many closed-end funds, which frequently trade at appreciable discounts from, and sometimes at premiums to, their NAVs). While the creation/redemption feature is designed to make it more likely that the Fund's shares normally will trade on stock exchanges at prices close to the Fund's next calculated NAV, exchange prices are not expected to correlate exactly with the Fund's NAV due to timing reasons, supply and demand imbalances and other factors. In addition, disruptions to creations and redemptions, including disruptions at market makers, Authorized Participants, or other market participants, and during periods of significant market volatility, may result in trading prices for shares of the Fund that differ significantly from its NAV. Authorized Participants may be less willing to create or redeem Fund shares if there is a lack of an active market for such shares or its underlying investments, which may contribute to the Fund's shares trading at a premium or discount to NAV.

Costs of Buying or Selling Fund Shares. Buying or selling Fund shares on an exchange involves two types of costs that apply to all securities transactions. When buying or selling shares of the Fund through a broker, you will likely incur a brokerage commission and other charges. In addition, you may incur the cost of the "spread"; that is, the difference between what investors are willing to pay for Fund shares (the "bid" price) and the price at which they are willing to sell Fund shares (the "ask" price). The spread, which varies over time for shares of the Fund based on trading volume and market liquidity, is generally narrower if the Fund has more trading volume and market liquidity and wider if the Fund has less trading volume and market liquidity. In addition, increased market volatility may cause wider spreads. There may also be regulatory and other charges that are incurred as a result of trading activity. Because of the costs inherent in buying or selling Fund shares, frequent trading may detract significantly from investment results and an investment in Fund shares may not be advisable for investors who anticipate regularly making small investments through a brokerage account.

**National Closed Market Trading Risk.** To the extent that the underlying securities and/or other assets held by the Fund trade on foreign exchanges or in foreign markets that may be closed when the securities exchange on which the Fund's shares trade is open, there are likely to be deviations between the current price of an underlying security and the last quoted price for the underlying security (*i.e.*, the Fund's quote from the closed foreign market). The impact of a closed foreign market on the Fund is likely to be greater where a large portion of the Fund's underlying securities and/or other assets trade on that closed foreign market or when the foreign market is closed for unscheduled reasons. These deviations could result in premiums or discounts to the Fund's NAV that may be greater than those experienced by other ETFs.

**Non-Diversification Risk.** The Fund is classified as "non-diversified." This means that the Fund may invest a large percentage of its assets in securities issued by or representing a small number of issuers. As a result, the Fund may be more susceptible to the risks associated with these particular issuers or to a single economic, political or regulatory occurrence affecting these issuers.

**Non-U.S. Securities Risk.** Investments in the securities of non-U.S. issuers are subject to the risks of investing in the markets where such issuers are located, including heightened risks of inflation, nationalization and market fluctuations caused by economic and political developments. As a result of investing in non-U.S. securities, the Fund may be subject to increased risk of loss caused by any of the factors listed below:

- A lack of market liquidity and market efficiency;
- Greater securities price volatility;
- Exchange rate fluctuations and exchange controls;
- Less availability of public information about issuers;
- Limitations on foreign ownership of securities;
- Imposition of withholding or other taxes;
- Imposition of restrictions on the expatriation of the funds or other assets of the Fund;
- Higher transaction and custody costs and delays in settlement procedures;
- Difficulties in enforcing contractual obligations;
- Lower levels of regulation of the securities markets;
- Weaker accounting, disclosure and reporting requirements; and
- Legal principles relating to corporate governance, directors' fiduciary duties and liabilities and stockholders' rights in markets in which the Fund invests may differ from and/or may not be as extensive or protective as those that apply in the U.S.

Withholding Tax Reclaims Risk. The Fund may file claims to recover withholding tax on dividend and interest income (if any) received from issuers in certain countries where such withholding tax reclaim is possible. Whether or when the Fund will receive a withholding tax refund in the future is within the control of the tax authorities in such countries. Where the Fund expects to recover withholding tax based on a continuous assessment of probability of recovery, the NAV of the Fund generally includes accruals for such tax refunds. The Fund continues to evaluate tax developments for potential impact to the probability of recovery. If the likelihood of receiving refunds materially decreases, for example due to a change in tax regulation or approach, accruals in the Fund's NAV for such refunds may need to be written down partially or in full, which will adversely affect that Fund's NAV. Investors in the Fund at the time an accrual is written down will bear the impact of any resulting reduction in NAV regardless of whether they were investors during the accrual period. Conversely, if a Fund receives a tax refund that has not been previously accrued, investors in the Fund at the time the claim is successful will benefit from any resulting increase in the Fund's NAV. Investors who sold their shares prior to such time will not benefit from such NAV increase.

**Operational Risk.** The Fund is exposed to operational risks arising from a number of factors, including, but not limited to, human error, processing and communication errors, errors of the Fund's service providers, counterparties or other third-parties, failed or inadequate processes and technology or systems failures. The Fund and BFA seek to reduce these operational risks through controls and procedures. However, these measures do not address every possible risk and may be inadequate to address significant operational risks.

**Passive Investment Risk.** The Fund is not actively managed and may be affected by a general decline in market segments related to the Underlying Index. The Fund invests in securities included in, or representative of, the Underlying Index, regardless of their investment merits. BFA generally does not attempt to invest the Fund's assets in defensive positions under any market conditions, including declining markets.

**Reliance on Trading Partners Risk.** Exports account for more than one-third of national output and are a key element in German macroeconomic expansion. The German economy is dependent on the economies of Europe, China and the U.S. Reduction in spending by these economies on German products and services or negative changes in any of these economies may cause an adverse impact on the German economy and therefore, on the Fund's investments.

Risk of Investing in Germany. Investment in German issuers subjects the Fund to legal, regulatory, political, currency, security, and economic risks specific to Germany. Recently, new concerns have emerged in relation to the economic health of the EU. These concerns have led to downward pressure on the earnings of certain financial institutions, including German financial services companies. Germany has a large export-reliant manufacturing and industrials sector and the German economy is dependent to a significant extent on the economies of certain key trading partners, including the Netherlands, China, the U.S., the U.K., France, Italy and other European countries. Reduction in spending on German products and services, or a decline in any of the economies may have an adverse impact on the German economy. In addition, heavy regulation of labor, energy and product markets in Germany may have an adverse impact on German issuers. Such regulations may negatively impact economic growth or cause prolonged periods of recession.

Securities Lending Risk. The Fund may engage in securities lending. Securities lending involves the risk that the Fund may lose money because the borrower of the loaned securities fails to return the securities in a timely manner or at all. The Fund could also lose money in the event of a decline in the value of collateral provided for loaned securities or a decline in the value of any investments made with cash collateral. These events could also trigger adverse tax consequences for the Fund. BlackRock Institutional Trust Company, N.A. ("BTC"), the Fund's securities lending agent, will take into account the tax impact to shareholders of substitute payments for dividends when managing the Fund's securities lending program.

**Tracking Error Risk.** The Fund may be subject to tracking error, which is the divergence of the Fund's performance from that of the Underlying Index. Tracking error may occur because of differences between the securities and other instruments held in the Fund's portfolio and those included in the Underlying Index, pricing differences (including, as applicable, differences between a security's price at the local

market close and the Fund's valuation of a security at the time of calculation of the Fund's NAV), transaction costs incurred by the Fund, the Fund's holding of uninvested cash, differences in timing of the accrual of or the valuation of dividends or interest, the requirements to maintain pass-through tax treatment, portfolio transactions carried out to minimize the distribution of capital gains to shareholders, changes to the Underlying Index or the costs to the Fund of complying with various new or existing regulatory requirements. This risk may be heightened during times of increased market volatility or other unusual market conditions. Tracking error also may result because the Fund incurs fees and expenses, while the Underlying Index does not.

**U.S. Economic Risk.** The U.S. is a significant, and in some cases the most significant, trading partner of, or foreign investor in, Germany. As a result, economic conditions of Germany may be particularly affected by changes in the U.S. economy. A decrease in U.S. imports or exports, new trade and financial regulations or tariffs, changes in the U.S. dollar exchange rate or an economic slowdown in the U.S. may have a material adverse effect on the economic conditions of Germany and, as a result, securities to which the Fund has exposure.

Valuation Risk. The price the Fund could receive upon the sale of a security or other asset may differ from the Fund's valuation of the security or other asset and from the value used by the Underlying Index, particularly for securities or other assets that trade in low volume or volatile markets or that are valued using a fair value methodology as a result of trade suspensions or for other reasons. Because non-U.S. exchanges may be open on days when the Fund does not price its shares, the value of the securities or other assets in the Fund's portfolio may change on days or during time periods when shareholders will not be able to purchase or sell the Fund's shares. In addition, for purposes of calculating the Fund's NAV, the value of assets denominated in non-U.S. currencies is converted into U.S. dollars using prevailing market rates on the date of valuation as quoted by one or more data service providers. This conversion may result in a difference between the prices used to calculate the Fund's NAV and the prices used by the Underlying Index, which, in turn, could result in a difference between the Fund's performance and the performance of the Underlying Index. Authorized Participants who purchase or redeem Fund shares on days when the Fund is holding fair-valued securities may receive fewer or more shares, or lower or higher redemption proceeds, than they would have received had the Fund not fair-valued securities or used a different valuation methodology. The Fund's ability to value investments may be impacted by technological issues or errors by pricing services or other third-party service providers.

## A Further Discussion of Other Risks

The Fund may also be subject to certain other risks associated with its investments and investment strategies. The order of the below risk factors does not indicate the significance of any particular risk factor.

**Close-Out Risk for Qualified Financial Contracts.** Regulations adopted by global prudential regulators that are now in effect require counterparties that are part of U.S. or foreign global systemically important banking organizations to include contractual restrictions on close-out and cross-default in agreements relating to qualified financial

contracts. Qualified financial contracts include agreements relating to swaps, currency forwards and other derivatives as well as repurchase agreements and securities lending agreements. The restrictions prevent the Fund from closing out a qualified financial contract during a specified time period if the counterparty is subject to resolution proceedings and also prohibit the Fund from exercising default rights due to a receivership or similar proceeding of an affiliate of the counterparty. These requirements may increase credit risk and other risks to the Fund.

Communication Services Sector Risk. The communication services sector consists of both companies in the telecommunication services industry as well as those in the media and entertainment industry. Examples of companies in the telecommunication services industry group include providers of fiber-optic, fixed-line, cellular and wireless telecommunications networks. Companies in the media and entertainment industry group encompass a variety of services and products including television broadcasting, gaming products, social media, networking platforms, online classifieds, online review websites, and Internet search engines. Companies in the communication services sector may be affected by industry competition, substantial capital requirements, government regulation, and obsolescence of communications products and services due to technological advancement. Fluctuating domestic and international demand, shifting demographics and often unpredictable changes in consumer tastes can drastically affect a communication services company's profitability. In addition, while all companies may be susceptible to network security breaches, certain companies in the communication services sector may be particular targets of hacking and potential theft of proprietary or consumer information or disruptions in service, which could have a material adverse effect on their businesses.

The communication services sector of a country's economy is often subject to extensive government regulation. The costs of complying with governmental regulations, delays or failure to receive required regulatory approvals, or the enactment of new regulatory requirements may negatively affect the business of communications companies. Government actions around the world, specifically in the area of pre-marketing clearance of products and prices, can be arbitrary and unpredictable. The communications services industry can also be significantly affected by intense competition for market share, including competition with alternative technologies such as wireless communications, product compatibility and standardization, consumer preferences, rapid product obsolescence, research and development of new products, lack of standardization or compatibility with existing technologies, and a dependency on patent and copyright protections. Companies in the communication services sector may encounter distressed cash flows due to the need to commit substantial capital to meet increasing competition, particularly in developing new products and services using new technology. Technological innovations may make the products and services of certain communications companies obsolete.

Telecommunications providers with exposure to the U.S. are generally required to obtain franchises or licenses in order to provide services in a given location. Licensing and franchise rights in the telecommunications sector are limited, which may provide an advantage to certain participants. Limited availability of such rights, high barriers to

market entry and regulatory oversight, among other factors, have led to consolidation of companies within the sector, which could lead to further regulation or other negative effects in the future. Telecommunication providers investing in non-U.S. countries may be subject to similar risks. Additional risks include those related to competitive challenges in the U.S. from non-U.S. competitors engaged in strategic joint ventures with U.S. companies and in non-U.S. markets from both U.S. and non-U.S. competitors.

Companies in the media and entertainment industries can be significantly affected by several factors, including competition, particularly in formulation of products and services using new technologies, cyclicality of revenues and earnings, a potential decrease in the discretionary income of targeted individuals, changing consumer tastes and interests, and the potential increase in government regulation. Companies in the media and entertainment industries may become obsolete quickly. Advertising spending can be an important revenue source for media and entertainment companies. During economic downturns advertising spending typically decreases and, as a result, media and entertainment companies tend to generate less revenue.

**Dividend Risk.** There is no guarantee that issuers of the stocks held by the Fund will declare dividends in the future or that, if declared, they will be paid, or that they will either remain at current levels or increase over time.

Healthcare Sector Risk. The profitability of companies in the healthcare sector may be adversely affected by the following factors, among others: extensive government regulations, restrictions on government reimbursement for medical expenses, rising costs of medical products and services, pricing pressure, an increased emphasis on outpatient services, changes in the demand for medical products and services, a limited number of products, industry innovation, changes in technologies and other market developments. A number of issuers in the healthcare sector have recently merged or otherwise experienced consolidation. The effects of this trend toward consolidation are unknown and may be far-reaching. Many healthcare companies are heavily dependent on patent protection. The expiration of a company's patents may adversely affect that company's profitability. Many healthcare companies are subject to extensive litigation based on product liability and similar claims. Healthcare companies are subject to competitive forces that may make it difficult to raise prices and, in fact, may result in price discounting. Many new products in the healthcare sector may be subject to regulatory approvals. The process of obtaining such approvals may be long and costly, and such efforts ultimately may be unsuccessful. Companies in the healthcare sector may be thinly capitalized and may be susceptible to product obsolescence.

**Illiquid Investments Risk.** The Fund may invest up to an aggregate amount of 15% of its net assets in illiquid investments. An illiquid investment is any investment that the Fund reasonably expects cannot be sold or disposed of in current market conditions in seven calendar days or less without significantly changing the market value of the investment. To the extent the Fund holds illiquid investments, the illiquid investments may reduce the returns of the Fund because the Fund may be unable to transact at advantageous times or prices. An investment may be illiquid due to, among other things, the reduced number and capacity of traditional market participants to make a

market in securities or instruments or the lack of an active market for such securities or instruments. To the extent that the Fund invests in securities or instruments with substantial market and/or credit risk, the Fund will tend to have increased exposure to the risks associated with illiquid investments. Liquid investments may become illiquid after purchase by the Fund, particularly during periods of market turmoil. There can be no assurance that a security or instrument that is deemed to be liquid when purchased will continue to be liquid for as long as it is held by the Fund, and any security or instrument held by the Fund may be deemed an illiquid investment pursuant to the Fund's liquidity risk management program. Illiquid investments may be harder to value, especially in changing markets. Although the Fund primarily seeks to redeem shares of the Fund on an in-kind basis, if the Fund is forced to sell underlying investments at reduced prices or under unfavorable conditions to meet redemption requests or for other cash needs, the Fund may suffer a loss. This may be magnified in a rising interest rate environment or other circumstances where redemptions from the Fund may be greater than normal. Other market participants may be attempting to liquidate holdings at the same time as the Fund, causing increased supply of the Fund's underlying investments in the market and contributing to illiquid investments risk and downward pricing pressure. During periods of market volatility, liquidity in the market for the Fund's shares may be impacted by the liquidity in the market for the underlying securities or instruments held by the Fund, which could lead to the Fund's shares trading at a premium or discount to the Fund's NAV.

Materials Sector Risk. Companies in the materials sector may be adversely affected by commodity price volatility, exchange rate fluctuations, social and political unrest, import controls, increased competition, depletion of resources, technical advances, labor relations, over-production, decreases in the demand for materials, litigation and government regulations, among other factors. Companies in the materials sector are also at risk of liability for environmental damage and product liability claims. Production of materials may exceed demand as a result of market imbalances or economic downturns, leading to poor investment returns.

Mid-Capitalization Companies Risk. Stock prices of mid-capitalization companies may be more volatile than those of large-capitalization companies and, therefore, the Fund's share price may be more volatile than those of funds that invest a larger percentage of their assets in stocks issued by large-capitalization companies. Stock prices of mid-capitalization companies are also more vulnerable than those of large-capitalization companies to adverse business or economic developments, and the stocks of mid-capitalization companies may be less liquid than those of large-capitalization companies, making it difficult for the Fund to buy and sell shares of mid-capitalization companies. In addition, mid-capitalization companies generally have less diverse product lines than large-capitalization companies and are more susceptible to adverse developments related to their products.

**Real Estate Investment Risk.** Companies that invest in real estate ("Real Estate Companies"), such as real estate investment trusts ("REITs"), real estate holding and operating companies, or real estate management or development companies, expose investors to the risks of owning real estate directly, as well as to risks that relate specifically to the way in which Real Estate Companies are organized and operated.

Real estate is highly sensitive to general and local economic conditions and developments and is characterized by intense competition and periodic overbuilding. Many Real Estate Companies, including REITs, utilize leverage (and some may be highly leveraged), which increases investment risk and the risk normally associated with debt financing, and could potentially increase the Fund's losses. Rising interest rates could result in higher costs of capital for Real Estate Companies, which could negatively affect a Real Estate Company's ability to meet its payment obligations or its financing activity and could decrease the market prices for REITs and for properties held by such REITs. In addition, to the extent a Real Estate Company has its own expenses, the Fund (and indirectly, its shareholders) will bear its proportionate share of such expenses.

Concentration Risk. Real Estate Companies may own a limited number of properties and concentrate their investments in a particular geographic region, industry or property type. Economic downturns affecting a particular region, industry or property type may lead to a high volume of defaults within a short period.

Equity REITs Risk. Certain REITs may make direct investments in real estate. These REITs are often referred to as "Equity REITs." Equity REITs invest primarily in real properties and may earn rental income from leasing those properties. Equity REITs may also realize gains or losses from the sale of properties. Equity REITs will be affected by conditions in the real estate rental market and by changes in the value of the properties they own. A decline in rental income may occur because of extended vacancies, limitations on rents, the failure to collect rents, increased competition from other properties or poor management. Equity REITs also can be affected by rising interest rates. Rising interest rates may cause investors to demand a high annual yield from future distributions that, in turn, could decrease the market prices for such REITs and for the properties held by such REITs. In addition, rising interest rates also increase the costs of obtaining financing for real estate projects. Because many real estate projects are dependent upon receiving financing, this could cause the value of the Equity REITs in which the Fund invests to decline.

Illiquidity Risk. Investing in Real Estate Companies may involve risks similar to those associated with investing in small-capitalization companies. Real Estate Company securities may be volatile. There may be less trading in Real Estate Company shares, which means that purchase and sale transactions in those shares could have a magnified impact on share price, resulting in abrupt or erratic price fluctuations. In addition, real estate is relatively illiquid and, therefore, a Real Estate Company may have a limited ability to vary or liquidate its investments in properties in response to changes in economic or other conditions.

Interest Rate Risk. Rising interest rates could result in higher costs of capital for Real Estate Companies, which could negatively affect a Real Estate Company's ability to meet its payment obligations. Declining interest rates could result in increased prepayment on loans and require redeployment of capital in less desirable investments.

Leverage Risk. Real Estate Companies may use leverage (and some may be highly leveraged), which increases investment risk and the risks normally associated with debt financing and could adversely affect a Real Estate Company's operations and market value in periods of rising interest rates. Financial covenants related to a Real

Estate Company's leveraging may affect the ability of the Real Estate Company to operate effectively. In addition, investments may be subject to defaults by borrowers and tenants. Leveraging may also increase repayment risk.

Loan Foreclosure Risk. Real Estate Companies may foreclose on loans that the Real Estate Company originated and/or acquired. Foreclosure may generate negative publicity for the underlying property that affects its market value. In addition to the length and expense of such proceedings, the validity of the terms of the applicable loan may not be recognized in foreclosure proceedings.

Operational Risk. Real Estate Companies are dependent upon management skills and may have limited financial resources. Real Estate Companies are generally not diversified and may be subject to heavy cash flow dependency, default by borrowers and self-liquidation. In addition, transactions between Real Estate Companies and their affiliates may be subject to conflicts of interest, which may adversely affect a Real Estate Company's shareholders. A Real Estate Company may also have joint ventures in certain of its properties and, consequently, its ability to control decisions relating to such properties may be limited.

Property Risk. Real Estate Companies may be subject to risks relating to functional obsolescence or reduced desirability of properties; extended vacancies due to economic conditions and tenant bankruptcies; property damage due to events such as earthquakes, hurricanes, tornadoes, rodent, insect or disease infestations and terrorist acts; eminent domain seizures; and casualty or condemnation losses. Real estate income and values also may be greatly affected by demographic trends, such as population shifts, changing tastes and values, increasing vacancies or declining rents resulting from legal, cultural, technological, global or local economic developments and changes in tax law.

Regulatory Risk. Real estate income and values may be adversely affected by applicable domestic and foreign laws (including tax laws). Government actions, such as tax increases, zoning law changes, reduced funding for schools, parks, garbage collection and other public services or environmental regulations also may have a major impact on real estate income and values.

Repayment Risk. The prices of Real Estate Company securities may drop because of the failure of borrowers to repay their loans, poor management, or the inability to obtain financing either on favorable terms or at all. If the properties in which Real Estate Companies invest do not generate sufficient income to meet operating expenses, including, where applicable, debt service, ground lease payments, tenant improvements, third-party leasing commissions and other capital expenditures, the income and ability of the Real Estate Companies to make payments of interest and principal on their loans will be adversely affected.

**Threshold/Underinvestment Risk.** If certain aggregate and/or fund-level ownership thresholds are reached through transactions undertaken by BFA, its affiliates or the Fund, or as a result of third-party transactions or actions by an issuer or regulator, the ability of BFA and its affiliates on behalf of clients (including the Fund) to purchase or dispose of investments, or exercise rights or undertake business transactions, may be restricted by regulation or otherwise impaired. The capacity of the Fund to make

investments in certain securities may be affected by the relevant threshold limits, and such limitations may have adverse effects on the liquidity and performance of the Fund's portfolio holdings compared to the performance of the Underlying Index. This may increase the risk of the Fund being underinvested to the Underlying Index and increase the risk of tracking error.

For example, in certain circumstances where the Fund invests in securities issued by companies that operate in certain regulated industries or in certain emerging or international markets, is subject to corporate or regulatory ownership restrictions, or invests in certain futures or other derivative transactions, there may be limits on the aggregate and/or fund-level amount invested or voted by BFA and its affiliates for their proprietary accounts and for client accounts (including the Fund) that may not be exceeded without the grant of a license or other regulatory or corporate consent or, if exceeded, may cause BFA and its affiliates, the Fund or other client accounts to suffer disadvantages or business restrictions.

# Portfolio Holdings Information

A description of the Company's policies and procedures with respect to the disclosure of the Fund's portfolio securities is available in the Fund's Statement of Additional Information ("SAI"). The Fund discloses its portfolio holdings daily at *www.iShares.com*. Fund fact sheets provide information regarding the Fund's top holdings and may be requested by calling 1-800-iShares (1-800-474-2737).

# Management

**Investment Adviser.** As investment adviser, BFA has overall responsibility for the general management and administration of the Fund. BFA provides an investment program for the Fund and manages the investment of the Fund's assets. In managing the Fund, BFA may draw upon the research and expertise of its asset management affiliates with respect to certain portfolio securities. In seeking to achieve the Fund's investment objective, BFA uses teams of portfolio managers, investment strategists and other investment specialists. This team approach brings together many disciplines and leverages BFA's extensive resources.

Pursuant to the Investment Advisory Agreement between BFA and the Company (entered into on behalf of the Fund), BFA is responsible for substantially all expenses of the Fund, except the management fees, interest expenses, taxes, expenses incurred with respect to the acquisition and disposition of portfolio securities and the execution of portfolio transactions, including brokerage commissions, distribution fees or expenses, litigation expenses and any extraordinary expenses (as determined by a majority of the Directors who are not "interested persons" of the Company).

For its investment advisory services to the Fund, BFA is paid a management fee from the Fund corresponding to the Fund's allocable portion of an aggregate management fee calculated based on the aggregate average daily net assets of the following iShares funds: iShares MSCI Australia ETF, iShares MSCI Australia ETF, iShares MSCI Belgium ETF, iShares MSCI Canada ETF, iShares MSCI Eurozone ETF, iShares MSCI France ETF, iShares MSCI Germany ETF, iShares MSCI Hong Kong ETF, iShares MSCI Ireland ETF, iShares MSCI Italy ETF, iShares MSCI Japan ETF, iShares MSCI Japan Small-Cap ETF,

iShares MSCI Malaysia ETF, iShares MSCI Mexico ETF, iShares MSCI Netherlands ETF, iShares MSCI New Zealand ETF, iShares MSCI Singapore ETF, iShares MSCI Spain ETF, iShares MSCI Sweden ETF, iShares MSCI Switzerland ETF and iShares MSCI United Kingdom ETF. The aggregate management fee is calculated as follows: 0.59% per annum of the aggregate net assets less than or equal to \$7.0 billion, plus 0.54% per annum of the aggregate net assets over \$7.0 billion, up to and including \$11.0 billion, plus 0.49% per annum of the aggregate net assets over \$11.0 billion, up to and including \$24.0 billion, plus 0.44% per annum of the aggregate net assets over \$24.0 billion, up to and including \$48.0 billion, plus 0.40% per annum of the aggregate net assets over \$48.0 billion, up to and including \$72.0 billion, plus 0.36% per annum of the aggregate net assets over \$72.0 billion, up to and including \$96.0 billion, plus 0.32% per annum of the aggregate net assets in excess of \$96.0 billion. Based on the assets of the iShares funds listed above as of August 31, 2020, for its investment advisory services to the Fund, BFA was paid a management fee from the Fund, as a percentage of the Fund's average daily net assets, at the annual rate of 0.51%. BFA may from time to time voluntarily waive and/or reimburse fees or expenses in order to limit total annual fund operating expenses (excluding acquired fund fees and expenses, if any). Any such voluntary waiver or reimbursement may be eliminated by BFA at any time.

BFA is located at 400 Howard Street, San Francisco, CA 94105. It is an indirect wholly-owned subsidiary of BlackRock, Inc. ("BlackRock"). As of September 30, 2020, BFA and its affiliates provided investment advisory services for assets in excess of \$7.81 trillion. BFA and its affiliates trade and invest for their own accounts in the actual securities and types of securities in which the Fund may also invest, which may affect the price of such securities.

A discussion regarding the basis for the approval by the Company's Board of Directors (the "Board") of the Investment Advisory Agreement with BFA is available in the Fund's Annual Report for the period ended August 31.

**Portfolio Managers.** Rachel Aguirre, Jennifer Hsui, Alan Mason, Greg Savage and Amy Whitelaw are primarily responsible for the day-to-day management of the Fund. Each Portfolio Manager is responsible for various functions related to portfolio management, including, but not limited to, investing cash inflows, coordinating with members of his or her portfolio management team to focus on certain asset classes, implementing investment strategy, researching and reviewing investment strategy and overseeing members of his or her portfolio management team that have more limited responsibilities.

Rachel Aguirre has been with BlackRock since 2006, including her years with Barclays Global Investors ("BGI"), which merged with BlackRock in 2009. Ms. Aguirre has been employed by BFA or its affiliates as a portfolio manager since 2006 and has been a Portfolio Manager of the Fund since 2018.

Jennifer Hsui has been employed by BFA or its affiliates as a senior portfolio manager since 2007. Prior to that, Ms. Hsui was a portfolio manager from 2006 to 2007 for Barclays Global Fund Advisors ("BGFA"). Ms. Hsui has been a Portfolio Manager of the Fund since 2012.

Alan Mason has been employed by BFA or its affiliates as a portfolio manager since 1991. Mr. Mason has been a Portfolio Manager of the Fund since 2016.

Greg Savage has been employed by BFA or its affiliates as a senior portfolio manager since 2006. Prior to that, Mr. Savage was a portfolio manager from 2001 to 2006 for BGFA. Mr. Savage has been a Portfolio Manager of the Fund since 2008.

Amy Whitelaw has been with BlackRock since 1999, including her years with BGI, which merged with BlackRock in 2009. Ms. Whitelaw has been employed by BFA or its affiliates as a portfolio manager since 2009 and has been a Portfolio Manager of the Fund since 2018.

The Fund's SAI provides additional information about the Portfolio Managers' compensation, other accounts managed by the Portfolio Managers and the Portfolio Managers' ownership (if any) of shares in the Fund.

**Administrator, Custodian and Transfer Agent.** State Street Bank and Trust Company ("State Street") is the administrator, custodian and transfer agent for the Fund.

Conflicts of Interest. The investment activities of BFA and its affiliates (including BlackRock and its subsidiaries (collectively, the "Affiliates")), and their respective directors, officers or employees, in the management of, or their interest in, their own accounts and other accounts they manage, may present conflicts of interest that could disadvantage the Fund and its shareholders. BFA and its Affiliates provide investment management services to other funds and discretionary managed accounts that may follow investment programs similar to that of the Fund. BFA and its Affiliates are involved worldwide with a broad spectrum of financial services and asset management activities and may engage in the ordinary course of business in activities in which their interests or the interests of their clients may conflict with those of the Fund. BFA or one or more Affiliates act, or may act, as an investor, research provider, investment manager, commodity pool operator, commodity trading advisor, financier, underwriter, adviser, trader, lender, index provider, agent and/or principal, and have other direct and indirect interests in securities, currencies, commodities, derivatives and other instruments in which the Fund may directly or indirectly invest. The Fund may invest in securities of, or engage in other transactions with, companies with which an Affiliate has significant debt or equity investments or other interests. The Fund may also invest in issuances (such as structured notes) by entities for which an Affiliate provides and is compensated for cash management services relating to the proceeds from the sale of such issuances. The Fund also may invest in securities of, or engage in other transactions with, companies for which an Affiliate provides or may in the future provide research coverage. An Affiliate may have business relationships with, and purchase or distribute or sell services or products from or to, distributors, consultants or others who recommend the Fund or who engage in transactions with or for the Fund, and may receive compensation for such services. BFA or one or more Affiliates may engage in proprietary trading and advise accounts and funds that have investment objectives similar to those of the Fund and/or that engage in and compete for transactions in the same types of securities, currencies and other instruments as the Fund. This may include transactions in securities issued by other open-end and closedend investment companies (which may include investment companies that are

affiliated with the Fund and BFA, to the extent permitted under the Investment Company Act of 1940, as amended (the "1940 Act")). The trading activities of BFA and these Affiliates are carried out without reference to positions held directly or indirectly by the Fund and may result in BFA or an Affiliate having positions in certain securities that are senior or junior to, or have interests different from or adverse to, the securities that are owned by the Fund.

Neither BlackRock nor any Affiliate is under any obligation to share any investment opportunity, idea or strategy with the Fund. As a result, an Affiliate may compete with the Fund for appropriate investment opportunities. The results of the Fund's investment activities, therefore, may differ from those of an Affiliate and of other accounts managed by BlackRock or an Affiliate, and it is possible that the Fund could sustain losses during periods in which one or more Affiliates and other accounts achieve profits on their trading for proprietary or other accounts. The opposite result is also possible.

In addition, the Fund may, from time to time, enter into transactions in which BFA or an Affiliate or its or their directors, officers or employees or other clients have an adverse interest. Furthermore, transactions undertaken by clients advised or managed by BFA or its Affiliates may adversely impact the Fund. Transactions by one or more clients or by BFA or its Affiliates or their directors, officers or employees, may have the effect of diluting or otherwise disadvantaging the values, prices or investment strategies of the Fund.

The Fund's activities may be limited because of regulatory restrictions applicable to BFA or one or more Affiliates and/or their internal policies designed to comply with such restrictions.

Under a securities lending program approved by the Board, the Fund has retained BTC, an Affiliate of BFA, to serve as the securities lending agent for the Fund to the extent that the Fund participates in the securities lending program. For these services, the securities lending agent will receive a fee from the Fund, including a fee based on the returns earned on the Fund's investment of the cash received as collateral for the loaned securities. In addition, one or more Affiliates may be among the entities to which the Fund may lend its portfolio securities under the securities lending program.

The activities of BFA and its Affiliates and their respective directors, officers or employees, may give rise to other conflicts of interest that could disadvantage the Fund and its shareholders. BFA has adopted policies and procedures designed to address these potential conflicts of interest. See the SAI for further information.

## Shareholder Information

Additional shareholder information, including how to buy and sell shares of the Fund, is available free of charge by calling toll-free: 1-800-iShares (1-800-474-2737) or visiting our website at www.iShares.com.

**Buying and Selling Shares.** Shares of the Fund may be acquired or redeemed directly from the Fund only in Creation Units or multiples thereof, as discussed in the *Creations and Redemptions* section of this Prospectus. Only an Authorized Participant may

engage in creation or redemption transactions directly with the Fund. Once created, shares of the Fund generally trade in the secondary market in amounts less than a Creation Unit.

Shares of the Fund are listed on a national securities exchange for trading during the trading day. Shares can be bought and sold throughout the trading day like shares of other publicly-traded companies. The Company does not impose any minimum investment for shares of the Fund purchased on an exchange or otherwise in the secondary market. The Fund's shares trade under the ticker symbol "EWG."

Buying or selling Fund shares on an exchange or other secondary market involves two types of costs that may apply to all securities transactions. When buying or selling shares of the Fund through a broker, you may incur a brokerage commission and other charges. The commission is frequently a fixed amount and may be a significant proportional cost for investors seeking to buy or sell small amounts of shares. In addition, you may incur the cost of the "spread," that is, any difference between the bid price and the ask price. The spread varies over time for shares of the Fund based on the Fund's trading volume and market liquidity, and is generally lower if the Fund has high trading volume and market liquidity, and higher if the Fund has little trading volume and market liquidity (which is often the case for funds that are newly launched or small in size). The Fund's spread may also be impacted by the liquidity or illiquidity of the underlying securities held by the Fund, particularly for newly launched or smaller funds or in instances of significant volatility of the underlying securities.

The Board has adopted a policy of not monitoring for frequent purchases and redemptions of Fund shares ("frequent trading") that appear to attempt to take advantage of a potential arbitrage opportunity presented by a lag between a change in the value of the Fund's portfolio securities after the close of the primary markets for the Fund's portfolio securities and the reflection of that change in the Fund's NAV ("market timing"), because the Fund sells and redeems its shares directly through transactions that are in-kind and/or for cash, subject to the conditions described below under *Creations and Redemptions*. The Board has not adopted a policy of monitoring for other frequent trading activity because shares of the Fund are listed for trading on a national securities exchange.

The national securities exchange on which the Fund's shares are listed is open for trading Monday through Friday and is closed on weekends and the following holidays (or the days on which they are observed): New Year's Day, Martin Luther King, Jr. Day, Presidents' Day, Good Friday, Memorial Day, Independence Day, Labor Day, Thanksgiving Day and Christmas Day. The Fund's primary listing exchange is NYSE Arca.

Section 12(d)(1) of the 1940 Act restricts investments by investment companies, including foreign investment companies, in the securities of other investment companies. Registered investment companies are permitted to invest in the Fund beyond the limits set forth in Section 12(d)(1), subject to certain terms and conditions set forth in SEC rules or in an SEC exemptive order issued to the Company. In order for a registered investment company to invest in shares of the Fund beyond the limitations of Section 12(d)(1) pursuant to the exemptive relief obtained by the Company, the registered investment company must enter into an agreement with the Company.

Foreign investment companies are permitted to invest in the Fund only up to the limits set forth in Section 12(d)(1), subject to any applicable SEC no-action relief.

**Book Entry.** Shares of the Fund are held in book-entry form, which means that no stock certificates are issued. The Depository Trust Company ("DTC") or its nominee is the record owner of, and holds legal title to, all outstanding shares of the Fund.

Investors owning shares of the Fund are beneficial owners as shown on the records of DTC or its participants. DTC serves as the securities depository for shares of the Fund. DTC participants include securities brokers and dealers, banks, trust companies, clearing corporations and other institutions that directly or indirectly maintain a custodial relationship with DTC. As a beneficial owner of shares, you are not entitled to receive physical delivery of stock certificates or to have shares registered in your name, and you are not considered a registered owner of shares. Therefore, to exercise any right as an owner of shares, you must rely upon the procedures of DTC and its participants. These procedures are the same as those that apply to any other securities that you hold in book-entry or "street name" form.

**Share Prices.** The trading prices of the Fund's shares in the secondary market generally differ from the Fund's daily NAV and are affected by market forces such as the supply of and demand for ETF shares and shares of underlying securities held by the Fund, economic conditions and other factors.

**Determination of Net Asset Value.** The NAV of the Fund normally is determined once daily Monday through Friday, generally as of the regularly scheduled close of business of the New York Stock Exchange ("NYSE") (normally 4:00 p.m., Eastern time) on each day that the NYSE is open for trading, based on prices at the time of closing, provided that (i) any Fund assets or liabilities denominated in currencies other than the U.S. dollar are translated into U.S. dollars at the prevailing market rates on the date of valuation as quoted by one or more data service providers (as detailed below) and (ii) U.S. fixed-income assets may be valued as of the announced closing time for trading in fixed-income instruments in a particular market or exchange. The NAV of the Fund is calculated by dividing the value of the net assets of the Fund (*i.e.*, the value of its total assets less total liabilities) by the total number of outstanding shares of the Fund, generally rounded to the nearest cent.

The value of the securities and other assets and liabilities held by the Fund are determined pursuant to valuation policies and procedures approved by the Board.

Equity investments and other instruments for which market quotations are readily available, as well as investments in an underlying fund, if any, are valued at market value, which is generally determined using the last reported official closing price or, if a reported closing price is not available, the last traded price on the exchange or market on which the security is primarily traded at the time of valuation.

The Fund invests in non-U.S. securities. Foreign currency exchange rates with respect to the portfolio securities denominated in non-U.S. currencies are generally determined as of 4:00 p.m., London time. Non-U.S. securities held by the Fund may trade on weekends or other days when the Fund does not price its shares. As a result, the Fund's NAV may change on days when Authorized Participants will not be able to purchase or redeem Fund shares.

Generally, trading in non-U.S. securities, U.S. government securities, money market instruments and certain fixed-income securities is substantially completed each day at various times prior to the close of business on the NYSE. The values of such securities used in computing the NAV of the Fund are determined as of such times.

When market quotations are not readily available or are believed by BFA to be unreliable, the Fund's investments are valued at fair value. Fair value determinations are made by BFA in accordance with policies and procedures approved by the Board. BFA may conclude that a market quotation is not readily available or is unreliable if a security or other asset or liability does not have a price source due to its lack of trading or other reasons, if a market quotation differs significantly from recent price quotations or otherwise no longer appears to reflect fair value, where the security or other asset or liability is thinly traded, when there is a significant event subsequent to the most recent market quotation, or if the trading market on which a security is listed is suspended or closed and no appropriate alternative trading market is available. A "significant event" is deemed to occur if BFA determines, in its reasonable business judgment prior to or at the time of pricing the Fund's assets or liabilities, that the event is likely to cause a material change to the closing market price of one or more assets or liabilities held by the Fund. Non-U.S. securities whose values are affected by volatility that occurs in the local markets or in related or highly correlated assets (e.g., American Depositary Receipts, Global Depositary Receipts or substantially identical ETFs) on a trading day after the close of non-U.S. securities markets may be fair valued.

Fair value represents a good faith approximation of the value of an asset or liability. The fair value of an asset or liability held by the Fund is the amount the Fund might reasonably expect to receive from the current sale of that asset or the cost to extinguish that liability in an arm's-length transaction. Valuing the Fund's investments using fair value pricing will result in prices that may differ from current market valuations and that may not be the prices at which those investments could have been sold during the period in which the particular fair values were used. Use of fair value prices and certain current market valuations could result in a difference between the prices used to calculate the Fund's NAV and the prices used by the Underlying Index, which, in turn, could result in a difference between the Fund's performance and the performance of the Underlying Index.

The value of assets or liabilities denominated in non-U.S. currencies will be converted into U.S. dollars using prevailing market rates on the date of valuation as quoted by one or more data service providers. Use of a rate different from the rate used by the Index Provider may adversely affect the Fund's ability to track the Underlying Index.

#### **Dividends and Distributions**

General Policies. Dividends from net investment income, if any, generally are declared and paid at least once a year by the Fund. Distributions of net realized securities gains, if any, generally are declared and paid once a year, but the Company may make distributions on a more frequent basis for the Fund. The Company reserves the right to declare special distributions if, in its reasonable discretion, such action is necessary or advisable to preserve its status as a regulated investment company ("RIC") or to avoid imposition of income or excise taxes on undistributed income or realized gains.

Dividends and other distributions on shares of the Fund are distributed on a *pro rata* basis to beneficial owners of such shares. Dividend payments are made through DTC participants and indirect participants to beneficial owners then of record with proceeds received from the Fund.

Dividend Reinvestment Service. No dividend reinvestment service is provided by the Company. Broker-dealers may make available the DTC book-entry Dividend Reinvestment Service for use by beneficial owners of the Fund for reinvestment of their dividend distributions. Beneficial owners should contact their broker to determine the availability and costs of the service and the details of participation therein. Brokers may require beneficial owners to adhere to specific procedures and timetables. If this service is available and used, dividend distributions of both income and realized gains will be automatically reinvested in additional whole shares of the Fund purchased in the secondary market.

**Taxes.** As with any investment, you should consider how your investment in shares of the Fund will be taxed. The tax information in this Prospectus is provided as general information, based on current law. You should consult your own tax professional about the tax consequences of an investment in shares of the Fund.

Unless your investment in Fund shares is made through a tax-exempt entity or taxdeferred retirement account, such as an IRA, in which case your distributions generally will be taxable when withdrawn, you need to be aware of the possible tax consequences when the Fund makes distributions or you sell Fund shares.

Taxes on Distributions. Distributions from the Fund's net investment income (other than qualified dividend income), including distributions of income from securities lending and distributions out of the Fund's net short-term capital gains, if any, are taxable to you as ordinary income. Distributions by the Fund of net long-term capital gains, if any, in excess of net short-term capital losses (capital gain dividends) are taxable to you as long-term capital gains, regardless of how long you have held the Fund's shares. Distributions by the Fund that qualify as qualified dividend income are taxable to you at long-term capital gain rates. Long-term capital gains and qualified dividend income are generally eligible for taxation at a maximum rate of 15% or 20% for non-corporate shareholders, depending on whether their income exceeds certain threshold amounts. In addition, a 3.8% U.S. federal Medicare contribution tax is imposed on "net investment income," including, but not limited to, interest, dividends, and net gain, of U.S. individuals with income exceeding \$200,000 (or \$250,000 if married and filing jointly) and of estates and trusts.

Dividends will be qualified dividend income to you if they are attributable to qualified dividend income received by the Fund. Generally, qualified dividend income includes dividend income from taxable U.S. corporations and qualified non-U.S. corporations, provided that the Fund satisfies certain holding period requirements in respect of the stock of such corporations and has not hedged its position in the stock in certain ways. Substitute dividends received by the Fund with respect to dividends paid on securities lent out will not be qualified dividend income. For this purpose, a qualified non-U.S. corporation means any non-U.S. corporation that is eligible for benefits under a comprehensive income tax treaty with the U.S., which includes an exchange of information program, or if the stock with respect to which the dividend was paid is

readily tradable on an established U.S. securities market. The term excludes a corporation that is a passive foreign investment company. Under current Internal Revenue Service ("IRS") guidance, the U.S. has a comprehensive income tax treaty with Germany.

Dividends received by the Fund from a RIC generally are qualified dividend income only to the extent such dividend distributions are made out of qualified dividend income received by such RIC. Additionally, it is expected that dividends received by the Fund from a REIT and distributed to a shareholder generally will be taxable to the shareholder as ordinary income. However, for tax years beginning after December 31, 2017 and before January 1, 2026, the Fund may report dividends eligible for a 20% "qualified business income" deduction for non-corporate U.S. shareholders to the extent the Fund's income is derived from ordinary REIT dividends, reduced by allocable Fund expenses.

For a dividend to be treated as qualified dividend income, the dividend must be received with respect to a share of stock held without being hedged by the Fund, and with respect to a share of the Fund held without being hedged by you, for 61 days during the 121-day period beginning at the date which is 60 days before the date on which such share becomes ex-dividend with respect to such dividend or, in the case of certain preferred stock, 91 days during the 181-day period beginning 90 days before such date.

In general, your distributions are subject to U.S. federal income tax for the year when they are paid. Certain distributions paid in January, however, may be treated as paid on December 31 of the prior year.

If the Fund's distributions exceed current and accumulated earnings and profits, all or a portion of the distributions made in the taxable year may be recharacterized as a return of capital to shareholders. Distributions in excess of the Fund's minimum distribution requirements, but not in excess of the Fund's earnings and profits, will be taxable to shareholders and will not constitute nontaxable returns of capital. A return of capital distribution generally will not be taxable but will reduce the shareholder's cost basis and result in a higher capital gain or lower capital loss when those shares on which the distribution was received are sold. Once a shareholder's cost basis is reduced to zero, further distributions will be treated as capital gain, if the shareholder holds shares of the Fund as capital assets.

Dividends, interest and capital gains earned by the Fund with respect to securities issued by non-U.S. issuers may give rise to withholding, capital gains and other taxes imposed by non-U.S. countries. Tax conventions between certain countries and the U.S. may reduce or eliminate such taxes. If more than 50% of the total assets of the Fund at the close of a year consists of non-U.S. stocks or securities (generally, for this purpose, depositary receipts, no matter where traded, of non-U.S. companies are treated as "non-U.S."), generally the Fund may "pass through" to you certain non-U.S. income taxes (including withholding taxes) paid by the Fund. This means that you would be considered to have received as an additional dividend your share of such non-U.S. taxes, but you may be entitled to either a corresponding tax deduction in calculating your taxable income, or, subject to certain limitations, a credit in calculating your U.S. federal income tax.

For purposes of foreign tax credits for U.S. shareholders of the Fund, foreign capital gains taxes may not produce associated foreign source income, limiting the availability of such credits for U.S. persons.

If you are neither a resident nor a citizen of the U.S. or if you are a non-U.S. entity (other than a pass-through entity to the extent owned by U.S. persons), the Fund's ordinary income dividends (which include distributions of net short-term capital gains) will generally be subject to a 30% U.S. withholding tax, unless a lower treaty rate applies, provided that withholding tax will generally not apply to any gain or income realized by a non-U.S. shareholder in respect of any distributions of long-term capital gains or upon the sale or other disposition of shares of the Fund.

Separately, a 30% withholding tax is currently imposed on U.S.-source dividends, interest and other income items paid to (i) foreign financial institutions, including non-U.S. investment funds, unless they agree to collect and disclose to the IRS information regarding their direct and indirect U.S. account holders and (ii) certain other foreign entities, unless they certify certain information regarding their direct and indirect U.S. owners. To avoid withholding, foreign financial institutions will need to (i) enter into agreements with the IRS that state that they will provide the IRS information, including the names, addresses and taxpayer identification numbers of direct and indirect U.S. account holders, comply with due diligence procedures with respect to the identification of U.S. accounts, report to the IRS certain information with respect to U.S. accounts maintained, agree to withhold tax on certain payments made to noncompliant foreign financial institutions or to account holders who fail to provide the required information, and determine certain other information concerning their account holders, or (ii) in the event that an applicable intergovernmental agreement and implementing legislation are adopted, provide local revenue authorities with similar account holder information. Other foreign entities may need to report the name, address, and taxpayer identification number of each substantial U.S. owner or provide certifications of no substantial U.S. ownership unless certain exceptions apply.

If your Fund shares are loaned out pursuant to a securities lending arrangement, you may lose the ability to treat Fund dividends paid while the shares are held by the borrower as qualified dividend income. In addition, you may lose the ability to use foreign tax credits passed through by the Fund if your Fund shares are loaned out pursuant to a securities lending agreement.

If you are a resident or a citizen of the U.S., by law, backup withholding at a 24% rate will apply to your distributions and proceeds if you have not provided a taxpayer identification number or social security number and made other required certifications.

**Taxes When Shares are Sold.** Currently, any capital gain or loss realized upon a sale of Fund shares is generally treated as a long-term gain or loss if the shares have been held for more than one year. Any capital gain or loss realized upon a sale of Fund shares held for one year or less is generally treated as short-term gain or loss, except that any capital loss on the sale of shares held for six months or less is treated as long-term capital loss to the extent that capital gain dividends were paid with respect to such shares. Any such capital gains, including from sales of Fund shares or from capital gain dividends, are included in "net investment income" for purposes of the 3.8% U.S. federal Medicare contribution tax mentioned above.

The foregoing discussion summarizes some of the consequences under current U.S. federal tax law of an investment in the Fund. It is not a substitute for personal tax advice. You may also be subject to state and local taxation on Fund distributions and sales of shares. Consult your personal tax advisor about the potential tax consequences of an investment in shares of the Fund under all applicable tax laws.

Creations and Redemptions. Prior to trading in the secondary market, shares of the Fund are "created" at NAV by market makers, large investors and institutions only in block-size Creation Units or multiples thereof. Each "creator" or authorized participant (an "Authorized Participant") has entered into an agreement with the Fund's distributor, BlackRock Investments, LLC (the "Distributor"), an affiliate of BFA. An Authorized Participant is a member or participant of a clearing agency registered with the SEC, which has a written agreement with the Fund or one of its service providers that allows such member or participant to place orders for the purchase and redemption of Creation Units.

A creation transaction, which is subject to acceptance by the Distributor and the Fund, generally takes place when an Authorized Participant deposits into the Fund a designated portfolio of securities, assets or other positions (a "creation basket"), and an amount of cash (including any cash representing the value of substituted securities, assets or other positions), if any, which together approximate the holdings of the Fund in exchange for a specified number of Creation Units. Similarly, shares can be redeemed only in Creation Units, generally for a designated portfolio of securities, assets or other positions (a "redemption basket") held by the Fund and an amount of cash (including any portion of such securities for which cash may be substituted). The Fund may, in certain circumstances, offer Creation Units partially or solely for cash. Except when aggregated in Creation Units, shares are not redeemable by the Fund. Creation and redemption baskets may differ and the Fund may accept "custom baskets." More information regarding custom baskets is contained in the Fund's SAI.

The prices at which creations and redemptions occur are based on the next calculation of NAV after a creation or redemption order is received in an acceptable form under the authorized participant agreement.

Only an Authorized Participant may create or redeem Creation Units with the Fund. Authorized Participants may create or redeem Creation Units for their own accounts or for customers, including, without limitation, affiliates of the Fund.

In the event of a system failure or other interruption, including disruptions at market makers or Authorized Participants, orders to purchase or redeem Creation Units either may not be executed according to the Fund's instructions or may not be executed at all, or the Fund may not be able to place or change orders.

To the extent the Fund engages in in-kind transactions, the Fund intends to comply with the U.S. federal securities laws in accepting securities for deposit and satisfying redemptions with redemption securities by, among other means, assuring that any securities accepted for deposit and any securities used to satisfy redemption requests will be sold in transactions that would be exempt from registration under the Securities Act of 1933, as amended (the "1933 Act"). Further, an Authorized Participant that is

not a "qualified institutional buyer," as such term is defined in Rule 144A under the 1933 Act, will not be able to receive restricted securities eligible for resale under Rule 144A.

Creations and redemptions must be made through a firm that is either a member of the Continuous Net Settlement System of the National Securities Clearing Corporation or a DTC participant that has executed an agreement with the Distributor with respect to creations and redemptions of Creation Unit aggregations. Information about the procedures regarding creation and redemption of Creation Units (including the cut-off times for receipt of creation and redemption orders) is included in the Fund's SAI.

Because new shares may be created and issued on an ongoing basis, at any point during the life of the Fund a "distribution," as such term is used in the 1933 Act, may be occurring. Broker-dealers and other persons are cautioned that some activities on their part may, depending on the circumstances, result in their being deemed participants in a distribution in a manner that could render them statutory underwriters subject to the prospectus delivery and liability provisions of the 1933 Act. Any determination of whether one is an underwriter must take into account all the relevant facts and circumstances of each particular case.

Broker-dealers should also note that dealers who are not "underwriters" but are participating in a distribution (as contrasted to ordinary secondary transactions), and thus dealing with shares that are part of an "unsold allotment" within the meaning of Section 4(a)(3)(C) of the 1933 Act, would be unable to take advantage of the prospectus delivery exemption provided by Section 4(a)(3) of the 1933 Act. For delivery of prospectuses to exchange members, the prospectus delivery mechanism of Rule 153 under the 1933 Act is available only with respect to transactions on a national securities exchange.

Householding. Householding is an option available to certain Fund investors. Householding is a method of delivery, based on the preference of the individual investor, in which a single copy of certain shareholder documents can be delivered to investors who share the same address, even if their accounts are registered under different names. Please contact your broker-dealer if you are interested in enrolling in householding and receiving a single copy of prospectuses and other shareholder documents, or if you are currently enrolled in householding and wish to change your householding status.

### Distribution

The Distributor or its agent distributes Creation Units for the Fund on an agency basis. The Distributor does not maintain a secondary market in shares of the Fund. The Distributor has no role in determining the policies of the Fund or the securities that are purchased or sold by the Fund. The Distributor's principal address is 1 University Square Drive, Princeton, NJ 08540.

BFA or its affiliates make payments to broker-dealers, registered investment advisers, banks or other intermediaries (together, "intermediaries") related to marketing activities and presentations, educational training programs, conferences, the development of technology platforms and reporting systems, data provision services, or their making shares of the Fund and certain other iShares funds available to their customers generally and in certain investment programs. Such payments, which may be significant to the intermediary, are not made by the Fund. Rather, such payments are made by BFA or its affiliates from their own resources, which come directly or indirectly in part from fees paid by the iShares funds complex. Payments of this type are sometimes referred to as revenue-sharing payments. A financial intermediary may make decisions about which investment options it recommends or makes available, or the level of services provided, to its customers based on the payments or other financial incentives it is eligible to receive. Therefore, such payments or other financial incentives offered or made to an intermediary create conflicts of interest between the intermediary and its customers and may cause the intermediary to recommend the Fund or other iShares funds over another investment. More information regarding these payments is contained in the Fund's SAI. Please contact your salesperson or other investment professional for more information regarding any such payments his or her firm may receive from BFA or its affiliates.

# Financial Highlights

The financial highlights table is intended to help investors understand the Fund's financial performance for the past five years. Certain information reflects financial results for a single share of the Fund. The total returns in the table represent the rate that an investor would have earned (or lost) on an investment in the Fund, assuming reinvestment of all dividends and distributions. This information has been audited by PricewaterhouseCoopers LLP, whose report is included, along with the Fund's financial statements, in the Fund's Annual Report (available upon request).

Financial Highlights
(For a share outstanding throughout each period)

	iShares MSCI Germany ETF						
	Year Ended 08/31/20	Year Ended 08/31/19	Year Ended 08/31/18	Year Ended 08/31/17	Year Ended 08/31/16		
Net asset value, beginning of year	\$ 26.28	\$ 30.36	\$ 30.71	\$ 26.18	\$ 26.34		
Net investment income <sup>(a)</sup> Net realized and unrealized	0.50	0.65	0.64	0.59	0.49		
gain (loss) <sup>(b)</sup>	3.66	(3.99)	(0.16)	4.54	(0.04)		
Net increase (decrease) from investment operations	4.16	(3.34)	0.48	5.13	0.45		
Distributions <sup>(c)</sup>							
From net investment income	(0.28)	(0.74)	(0.83)	(0.60)	(0.61)		
Total distributions	(0.28)	(0.74)	(0.83)	(0.60)	(0.61)		
Net asset value, end of year	\$ 30.16	\$ 26.28	\$ 30.36	\$ 30.71	\$ 26.18		
Total Return							
Based on net asset value	15.98%	(11.07)%	1.52%	19.63%	1.81%		
Ratios to Average Net Assets							
Total expenses	0.51%	0.49%	0.47%	0.49%	0.48%		
Net investment income	1.85%	2.38%	1.99%	2.08%	1.90%		
Supplemental Data							
Net assets, end of year (000)	\$2,913,852	\$2,002,685	\$3,351,228	\$4,809,899	\$3,596,902		
Portfolio turnover rate <sup>(d)</sup>	4%	9%	6%	3%	3%		

<sup>(</sup>a) Based on average shares outstanding.

<sup>(</sup>b) The amounts reported for a share outstanding may not accord with the change in aggregate gains and losses in securities for the fiscal period due to the timing of capital share transactions in relation to the fluctuating market values of the Fund's underlying securities.

<sup>(</sup>c) Distributions for annual periods determined in accordance with U.S. federal income tax regulations.

<sup>(</sup>d) Portfolio turnover rate excludes in-kind transactions.

### Index Provider

MSCI is a provider of investment decision support tools to investors globally. MSCI products and services include indices, portfolio risk and performance analytics, and governance tools. MSCI is not affiliated with the Company, BFA, State Street, the Distributor or any of their respective affiliates.

BFA or its affiliates have entered into a license agreement with the Index Provider to use the Underlying Index. BFA or its affiliates sublicense rights in the Underlying Index to the Company at no charge.

### **Disclaimers**


The Fund is not sponsored, endorsed, sold or promoted by MSCI or any affiliate of MSCI. Neither MSCI nor any other party makes any representation or warranty, express or implied, to the owners of shares of the Fund or any member of the public regarding the advisability of investing in funds generally or in the Fund particularly or the ability of the Underlying Index to track general stock market performance. MSCI is the licensor of certain trademarks. service marks and trade names of MSCI and of the Underlying Index, which is determined, composed and calculated by MSCI without regard to the issuer of the Fund's securities or the Fund. MSCI has no obligation to take the needs of the issuer of the Fund's securities or the owners of shares of the Fund into consideration in determining, composing or calculating the Underlying Index. MSCI is not responsible for and has not participated in the determination of the timing of, prices at, or quantities of the Fund's shares to be issued or in the determination or calculation of the equation by which the Fund's shares are redeemable for cash. Neither MSCI nor any other party has any obligation or liability to owners of shares of the Fund in connection with the administration, marketing or trading of the Fund's shares.

ALTHOUGH MSCI SHALL OBTAIN INFORMATION FOR INCLUSION IN OR FOR USE IN THE CALCULATION OF THE INDEXES FROM SOURCES WHICH MSCI CONSIDERS RELIABLE, NEITHER MSCI NOR ANY OTHER PARTY GUARANTEES THE ACCURACY AND/OR THE COMPLETENESS OF THE INDEXES OR ANY DATA INCLUDED THEREIN. NEITHER MSCI NOR ANY OTHER PARTY MAKES ANY WARRANTY, EXPRESS OR IMPLIED, AS TO RESULTS TO BE OBTAINED BY LICENSEE, LICENSEE'S CUSTOMERS AND COUNTERPARTIES, OWNERS OF SHARES OF THE FUND, OR ANY OTHER PERSON OR ENTITY FROM THE USE OF THE INDEXES OR ANY DATA INCLUDED THEREIN IN CONNECTION WITH THE RIGHTS LICENSED HEREUNDER OR FOR ANY OTHER USE. NEITHER MSCI NOR ANY OTHER PARTY MAKES ANY EXPRESS OR IMPLIED WARRANTIES. AND MSCI HEREBY EXPRESSLY DISCLAIMS ALL WARRANTIES OF MERCHANTABILITY OR FITNESS FOR A PARTICULAR PURPOSE WITH RESPECT TO THE INDEXES OR ANY DATA INCLUDED THEREIN. WITHOUT LIMITING ANY OF THE FOREGOING, IN NO EVENT SHALL MSCI OR ANY OTHER PARTY HAVE ANY LIABILITY FOR ANY DIRECT, INDIRECT, SPECIAL, PUNITIVE, CONSEQUENTIAL OR ANY OTHER DAMAGES (INCLUDING LOST PROFITS) EVEN IF NOTIFIED OF THE POSSIBILITY OF SUCH DAMAGES.

Shares of the Fund are not sponsored, endorsed or promoted by NYSE Arca. NYSE Arca makes no representation or warranty, express or implied, to the owners of shares of the Fund or any member of the public regarding the ability of the Fund to track the total return performance of the Underlying Index or the ability of the Underlying Index to track stock market performance. NYSE Arca is not responsible for, nor has it participated in, the determination of the compilation or the calculation of the Underlying Index, nor in the determination of the timing of, prices of, or quantities of shares of the Fund to be issued, nor in the determination or calculation of the equation by which the shares are redeemable. NYSE Arca has no obligation or liability to owners of shares of the Fund in connection with the administration, marketing or trading of shares of the Fund.

NYSE Arca does not guarantee the accuracy and/or the completeness of the Underlying Index or any data included therein. NYSE Arca makes no warranty, express or implied, as to results to be obtained by the Company on behalf of the Fund as licensee, licensee's customers and counterparties, owners of shares of the Fund, or any other person or entity from the use of the Underlying Index or any data included therein in connection with the rights licensed as described herein or for any other use. NYSE Arca makes no express or implied warranties and hereby expressly disclaims all warranties of merchantability or fitness for a particular purpose with respect to the Underlying Index or any data included therein. Without limiting any of the foregoing, in no event shall NYSE Arca have any liability for any direct, indirect, special, punitive, consequential or any other damages (including lost profits) even if notified of the possibility of such damages.

The past performance of the Underlying Index is not a guide to future performance. BFA and its affiliates do not guarantee the accuracy or the completeness of the Underlying Index or any data included therein and BFA and its affiliates shall have no liability for any errors, omissions or interruptions therein. BFA and its affiliates make no warranty, express or implied, to the owners of shares of the Fund or to any other person or entity, as to results to be obtained by the Fund from the use of the Underlying Index or any data included therein. Without limiting any of the foregoing, in no event shall BFA or its affiliates have any liability for any special, punitive, direct, indirect, consequential or any other damages (including lost profits), even if notified of the possibility of such damages.



### Want to know more?

iShares.com | 1-800-474-2737

Information on the Fund's net asset value, market price, premiums and discounts, and bid-ask spreads can be found at www.iShares.com. Copies of the Prospectus, SAI and recent shareholder reports can be found on our website at www.iShares.com. For more information about the Fund, you may request a copy of the SAI. The SAI provides detailed information about the Fund and is incorporated by reference into this Prospectus. This means that the SAI, for legal purposes, is a part of this Prospectus.

Additional information about the Fund's investments is available in the Fund's Annual and Semi-Annual Reports to shareholders. In the Fund's Annual Report, you will find a discussion of the market conditions and investment strategies that significantly affected the Fund's performance during the last fiscal year.

If you have any questions about the Company or shares of the Fund or you wish to obtain the SAI, Semi-Annual or Annual Report free of charge, please:

Call: 1-800-iShares or 1-800-474-2737 (toll free)

Monday through Friday, 8:30 a.m. to 6:30 p.m. (Eastern time)

Email: iSharesETFs@blackrock.com
Write: c/o BlackRock Investments, LLC

1 University Square Drive, Princeton, NJ 08540

Reports and other information about the Fund are available on the EDGAR database on the SEC's website at www.sec.gov, and copies of this information may be obtained, after paying a duplicating fee, by electronic request at the following e-mail address: publicinfo@sec.gov.

No person is authorized to give any information or to make any representations about the Fund and its shares not contained in this Prospectus and you should not rely on any other information. Read and keep this Prospectus for future reference.

©2020 BlackRock, Inc. All rights reserved. **iSHARES**\* and **BLACKROCK**\* are registered trademarks of BFA and its affiliates. All other marks are the property of their respective owners. Investment Company Act File No.: 811-09102



