BlackRock Advantage Global Fund, Inc.

BlackRock Advantage U.S. Total Market Fund, Inc.

BlackRock Asian Dragon Fund, Inc.

BlackRock Balanced Capital Fund, Inc.

BlackRock Basic Value Fund, Inc.

#### BlackRock Bond Fund, Inc.

BlackRock Total Return Fund

#### BlackRock California Municipal Series Trust

BlackRock California Municipal Opportunities Fund

BlackRock Capital Appreciation Fund, Inc.

BlackRock Emerging Markets Fund, Inc.

**BlackRock Equity Dividend Fund** 

BlackRock EuroFund

## **BlackRock Financial Institutions Series Trust**

BlackRock Summit Cash Reserves Fund

# BlackRock Funds<sup>SM</sup>

BlackRock Advantage Emerging Markets Fund BlackRock Advantage ESG Emerging Markets Equity Fund

BlackRock Advantage ESG International Equity Fund

BlackRock Advantage ESG U.S. Equity Fund

BlackRock Advantage International Fund

BlackRock Advantage Large Cap Growth Fund

BlackRock Advantage Small Cap Core Fund

BlackRock Advantage Small Cap Growth Fund

BlackRock China A Opportunities Fund

BlackRock Commodity Strategies Fund

BlackRock Energy Opportunities Fund

BlackRock Global Impact Fund

BlackRock Global Long/Short Equity Fund

BlackRock Health Sciences Opportunities

Portfolio

BlackRock High Equity Income Fund

BlackRock International Dividend Fund

BlackRock International Impact Fund

BlackRock Mid-Cap Growth Equity Portfolio

BlackRock Real Estate Securities Fund

BlackRock Short Obligations Fund

BlackRock Tactical Opportunities Fund

BlackRock Technology Opportunities Fund

BlackRock Total Emerging Markets Fund

BlackRock Total Factor Fund

BlackRock U.S. Impact Fund

iShares Developed Real Estate Index Fund

iShares Edge MSCI Min Vol EAFE Index Fund

iShares Edge MSCI Min Vol USA Index Fund

iShares Edge MSCI Multifactor Intl Index Fund

iShares Edge MSCI Multifactor USA Index

Fund

iShares Municipal Bond Index Fund

iShares Russell Mid-Cap Index Fund

iShares Russell Small/Mid-Cap Index Fund

iShares Short-Term TIPS Bond Index Fund

iShares Total U.S. Stock Market Index Fund

#### BlackRock Funds II

BlackRock 20/80 Target Allocation Fund

BlackRock 40/60 Target Allocation Fund

BlackRock 60/40 Target Allocation Fund

BlackRock 80/20 Target Allocation Fund

BlackRock Dynamic High Income Portfolio

BlackRock Global Dividend Portfolio

BlackRock Managed Income Fund

BlackRock Multi-Asset Income Portfolio

BlackRock Retirement Income 2030 Fund

BlackRock Retirement Income 2040 Fund

#### BlackRock Funds III

BlackRock LifePath® Index Retirement Fund

BlackRock LifePath® Index 2025 Fund

BlackRock LifePath® Index 2030 Fund

BlackRock LifePath® Index 2035 Fund

BlackRock LifePath® Index 2040 Fund

BlackRock LifePath® Index 2045 Fund

BlackRock LifePath® Index 2050 Fund

BlackRock LifePath® Index 2055 Fund

BlackRock LifePath® Index 2060 Fund

BlackRock LifePath® Index 2065 Fund

iShares MSCI Total International Index Fund

iShares Russell 1000 Large-Cap Index Fund

iShares S&P 500 Index Fund

iShares U.S. Aggregate Bond Index Fund

#### BlackRock Funds IV

BlackRock Global Long/Short Credit Fund BlackRock Systematic ESG Bond Fund BlackRock Systematic Multi-Strategy Fund

#### BlackRock Funds V

BlackRock Core Bond Portfolio BlackRock Emerging Markets Bond Fund BlackRock Emerging Markets Flexible Dynamic Bond Portfolio BlackRock Floating Rate Income Portfolio
BlackRock GNMA Portfolio
BlackRock High Yield Bond Portfolio
BlackRock Income Fund
BlackRock Inflation Protected Bond Portfolio
BlackRock Low Duration Bond Portfolio
BlackRock Strategic Income Opportunities
Portfolio
BlackRock U.S. Government Bond Portfolio

#### BlackRock Funds VI

BlackRock CoreAlpha Bond Fund

BlackRock Global Allocation Fund, Inc.

#### BlackRock Index Funds, Inc.

iShares MSCI EAFE International Index Fund iShares Russell 2000 Small-Cap Index Fund

BlackRock Large Cap Focus Growth Fund, Inc.

#### BlackRock Large Cap Series Funds, Inc.

BlackRock Advantage Large Cap Core Fund BlackRock Advantage Large Cap Value Fund BlackRock Event Driven Equity Fund

BlackRock Latin America Fund, Inc.

BlackRock Long-Horizon Equity Fund

# BlackRock Mid Cap Dividend Series, Inc.

BlackRock Mid Cap Dividend Fund

BlackRock Multi-State Municipal Series Trust

BlackRock New Jersey Municipal Bond Fund BlackRock New York Municipal Opportunities Fund

BlackRock Pennsylvania Municipal Bond Fund

#### BlackRock Municipal Bond Fund, Inc.

BlackRock High Yield Municipal Fund BlackRock National Municipal Fund BlackRock Short-Term Municipal Fund

#### **BlackRock Municipal Series Trust**

BlackRock Strategic Municipal Opportunities Fund

#### BlackRock Natural Resources Trust

#### BlackRock Series, Inc.

BlackRock International Fund

#### BlackRock Strategic Global Bond Fund, Inc.

#### **Managed Account Series**

BlackRock GA Disciplined Volatility Equity Fund BlackRock GA Dynamic Equity Fund

#### **Managed Account Series II**

BlackRock U.S. Mortgage Portfolio

(each, a "Fund" and collectively, the "Funds")

Supplement dated November 23, 2020 to the Institutional Shares Summary Prospectus of each Fund (each, a "Summary Prospectus"), as supplemented to date

Effective immediately, each Summary Prospectus is amended as follows:

In the section of each Summary Prospectus entitled "Purchase and Sale of Fund Shares," the Institutional Shares column of the table is deleted in its entirety and replaced with the following:

#### **Institutional Shares**

#### Minimum Initial Investment

There is no minimum initial investment for:

- Employer-sponsored retirement plans (not including SEP IRAs, SIMPLE IRAs or SARSEPs), state sponsored 529 college savings plans, collective trust funds, investment companies or other pooled investment vehicles, unaffiliated thrifts and unaffiliated banks and trust companies, each of which may purchase shares of the Fund through a Financial Intermediary that has entered into an agreement with the Fund's distributor to purchase such shares.
- Clients of Financial Intermediaries that: (i) charge such clients a fee for advisory, investment consulting, or similar services or (ii) have entered into an agreement with the Fund's distributor to offer Institutional Shares through a no-load program or investment platform.
- Clients investing through a self-directed IRA brokerage account program sponsored by a retirement plan recordkeeper, provided that such program offers only mutual fund options and that the program maintains an account with the Fund on an omnibus basis.

\$2 million for individuals and "Institutional Investors," which include, but are not limited to, endowments, foundations, family offices, local, city, and state governmental institutions, corporations and insurance company separate accounts who may purchase shares of the Fund through a Financial Intermediary that has entered into an agreement with the Fund's distributor to purchase such shares.

#### \$1,000 for:

- Clients investing through Financial Intermediaries that offer such shares on a platform that charges a transaction based sales commission outside of the Fund.
- Tax-qualified accounts for insurance agents that are registered representatives of an insurance company's broker-dealer that has entered into an agreement with the Fund's distributor to offer Institutional Shares, and the family members of such persons.

#### **Minimum Additional Investment**

No subsequent minimum.

Shareholders should retain this Supplement for future reference.

# **BlackRock**

# **Summary Prospectus**

## BlackRock Funds<sup>™</sup> | Investor, Institutional and Class R Shares

BlackRock Advantage Large Cap Growth Fund
 Investor A: BMCAX • Investor C: BMCCX • Institutional: CMVIX • Class R: BMCRX

Before you invest, you may want to review the Fund's prospectus, which contains more information about the Fund and its risks. You can find the Fund's prospectus (including amendments and supplements), reports to shareholders and other information about the Fund, including the Fund's statement of additional information, online at http://www.blackrock.com/prospectus. You can also get this information at no cost by calling (800) 441-7762 or by sending an e-mail request to **prospectus.request@blackrock.com**, or from your financial professional. The Fund's prospectus and statement of additional information, both dated September 28, 2020, as amended and supplemented from time to time, are incorporated by reference into (legally made a part of) this Summary Prospectus.

Beginning on January 1, 2021, as permitted by regulations adopted by the Securities and Exchange Commission, paper copies of the Fund's shareholder reports will no longer be sent by mail, unless you specifically request paper copies of the reports from BlackRock or from your financial intermediary, such as a broker-dealer or bank. Instead, the reports will be made available on a website, and you will be notified by mail each time a report is posted and provided with a website link to access the report.

You may elect to receive all future reports in paper free of charge. If you hold accounts directly with BlackRock, you can call (800) 441-7762 to inform BlackRock that you wish to continue receiving paper copies of your shareholder reports. If you hold accounts through a financial intermediary, you can follow the instructions included with this disclosure, if applicable, or contact your financial intermediary to request that you continue to receive paper copies of your shareholder reports. Please note that not all financial intermediaries may offer this service. Your election to receive reports in paper will apply to all funds advised by BlackRock Advisors, LLC, BlackRock Fund Advisors or their affiliates, or all funds held with your financial intermediary, as applicable.

If you already elected to receive shareholder reports electronically, you will not be affected by this change and you need not take any action. You may elect to receive electronic delivery of shareholder reports and other communications by: (i) accessing the BlackRock website at www.blackrock.com/edelivery and logging into your accounts, if you hold accounts directly with BlackRock, or (ii) contacting your financial intermediary, if you hold accounts through a financial intermediary. Please note that not all financial intermediaries may offer this service.

This Summary Prospectus contains information you should know before investing, including information about risks. Please read it before you invest and keep it for future reference.

The Securities and Exchange Commission has not approved or disapproved these securities or passed upon the adequacy of this Summary Prospectus. Any representation to the contrary is a criminal offense.

# **Summary Prospectus**

# **Key Facts About BlackRock Advantage Large Cap Growth Fund**

# **Investment Objective**

The investment objective of BlackRock Advantage Large Cap Growth Fund (the "Fund"), a series of BlackRock Funds<sup>™</sup> (the "Trust"), is to seek long-term capital appreciation.

# Fees and Expenses of the Fund

This table describes the fees and expenses that you may pay if you buy and hold shares of the Fund. You may qualify for sales charge discounts if you and your family invest, or agree to invest in the future, at least \$25,000 in the fund complex advised by BlackRock Advisors, LLC ("BlackRock") or its affiliates. More information about these and other discounts is available from your financial professional or your selected securities dealer, broker, investment adviser, service provider or industry professional (including BlackRock and its affiliates) (each a "Financial Intermediary") and in the "Details About the Share Classes" and the "Intermediary-Defined Sales Charge Waiver Policies" sections on pages 24 and A-1, respectively, of the Fund's prospectus and in the "Purchase of Shares" section on page II-86 of Part II of the Fund's Statement of Additional Information.

Shareholder Fees (fees paid directly from your investment)	Investor A Shares	Investor C Shares	Institutional Shares	Class R Shares
Maximum Sales Charge (Load) Imposed on Purchases	F 05%	Name	Mana	Name
(as a percentage of offering price)	5.25%	None	None	None
Maximum Deferred Sales Charge (Load) (as a percentage of offering				
price or redemption proceeds, whichever is lower)	None <sup>1</sup>	1.00%2	None	None
Annual Fund Operating Expenses (expenses that you pay each year as a percentage of the value of your investment)	Investor A Shares	Investor C Shares	Institutional Shares	Class R Shares
Management Fee <sup>3</sup>	0.57%	0.57%	0.57%	0.57%
Distribution and/or Service (12b-1) Fees	0.25%	1.00%	None	0.50%
Other Expenses	0.30%	0.26%	0.29%	0.39%
Total Annual Fund Operating Expenses	1.12%	1.83%	0.86%	1.46%
Fee Waivers and/or Expense Reimbursements <sup>3,4</sup>	(0.25)%	(0.21)%	(0.24)%	(0.34)%
Total Annual Fund Operating Expenses After Fee Waivers and/or	0.87%	1 62%	0.62%	1 12%

- A contingent deferred sales charge ("CDSC") of 1.00% is assessed on certain redemptions of Investor A Shares made within 18 months after purchase where no initial sales charge was paid at time of purchase as part of an investment of \$1,000,000 or more.
- <sup>2</sup> There is no CDSC on Investor C Shares after one year.
- As described in the "Management of the Fund" section of the Fund's prospectus beginning on page 40, BlackRock has contractually agreed to waive the management fee with respect to any portion of the Fund's assets estimated to be attributable to investments in other equity and fixed-income mutual funds and exchange-traded funds managed by BlackRock or its affiliates that have a contractual management fee, through September 30, 2021. In addition, BlackRock has contractually agreed to waive its management fees by the amount of investment advisory fees the Fund pays to BlackRock indirectly through its investment in money market funds managed by BlackRock or its affiliates, through September 30, 2021. The contractual agreements may be terminated upon 90 days' notice by a majority of the non-interested trustees of the Trust or by a vote of a majority of the outstanding voting securities of the Fund.
- As described in the "Management of the Fund" section of the Fund's prospectus beginning on page 40, BlackRock has contractually agreed to waive and/or reimburse fees or expenses in order to limit Total Annual Fund Operating Expenses After Fee Waivers and/or Expense Reimbursements (excluding Dividend Expense, Interest Expense, Acquired Fund Fees and Expenses and certain other Fund expenses) as a percentage of average daily net assets to 0.87% (for Investor A Shares), 1.62% (for Investor C Shares), and 0.62% (for Institutional Shares) through September 30, 2021 and 1.12% (for Class R Shares) through September 30, 2031. On October 1 of each year, the Class R Shares waiver agreement will renew automatically for an additional year so that the agreement will have a perpetual ten-year term. The contractual agreement may be terminated upon 90 days' notice by a majority of the non-interested trustees of the Trust or by a vote of a majority of the outstanding voting securities of the Fund.

#### **Example:**

This Example is intended to help you compare the cost of investing in the Fund with the cost of investing in other mutual funds. The Example assumes that you invest \$10,000 in the Fund for the time periods indicated and then redeem all of your shares at the end of those periods. The Example also assumes that your investment has a 5%

return each year and that the Fund's operating expenses remain the same. Although your actual costs may be higher or lower, based on these assumptions your costs would be:

	1 Year	3 Years	5 Years	10 Years
Investor A Shares	\$609	\$839	\$1,087	\$1,795
Investor C Shares	\$265	\$555	\$ 971	\$2,131
Institutional Shares	\$ 63	\$250	\$ 453	\$1,039
Class R Shares	\$114	\$356	\$ 617	\$1,363

You would pay the following expenses if you did not redeem your shares:

	1 Year	3 Years	5 Years	10 Years
Investor C Shares	\$165	\$555	\$971	\$2,131

#### **Portfolio Turnover:**

The Fund pays transaction costs, such as commissions, when it buys and sells securities (or "turns over" its portfolio). A higher portfolio turnover rate may indicate higher transaction costs and may result in higher taxes when shares are held in a taxable account. These costs, which are not reflected in annual fund operating expenses or in the Example, affect the Fund's performance.

On November 13, 2019, the Board of Trustees of the Trust approved a change of the fiscal year end of the Fund from September 30 to May 31. During the fiscal year ended September 30, 2019, the Fund's portfolio turnover rate was 154% of the average value of its portfolio. For the period October 1, 2019 to May 31, 2020, the Fund's portfolio turnover rate was 70% of the average value of its portfolio.

# Principal Investment Strategies of the Fund

Under normal circumstances, the Fund seeks to invest at least 80% of its net assets plus the amount of any borrowings for investment purposes in large cap equity securities of U.S. issuers and derivatives that have similar economic characteristics to such securities. For purposes of the Fund's 80% policy, large cap equity securities are equity securities that at the time of purchase have a market capitalization within the range of companies included in the Russell 1000® Growth Index (the "Russell 1000 Growth Index"). The Fund is a growth fund and primarily intends to invest in equity securities, which include common stock, preferred stock and convertible securities, or other financial instruments that are components of, or have characteristics similar to, the securities included in the Russell 1000 Growth Index. The Russell 1000 Growth Index is a capitalization-weighted index from a broad range of industries chosen for market size, liquidity and industry group representation. The Fund primarily seeks to buy common stock and may also invest in preferred stock and convertible securities. From time to time, the Fund may invest in shares of companies through "new issues" or initial public offerings ("IPOs"). The Fund may use derivatives, including options, futures, swaps (including, but not limited to, total return swaps, some of which may be referred to as contracts for difference) and forward contracts, both to seek to increase the return of the Fund and to hedge (or protect) the value of its assets against adverse movements in interest rates and movements in the securities markets. In order to manage cash flows into or out of the Fund effectively, the Fund may buy and sell financial futures contracts or options on such contracts. Derivatives are financial instruments whose value is derived from another security, a currency or an index, including but not limited to the Russell 1000 Growth Index. The use of options, futures, swaps and forward contracts can be effective in protecting or enhancing the value of the Fund's assets.

# Principal Risks of Investing in the Fund

Risk is inherent in all investing. The value of your investment in the Fund, as well as the amount of return you receive on your investment, may fluctuate significantly from day to day and over time. You may lose part or all of your investment in the Fund or your investment may not perform as well as other similar investments. The following is a summary description of the principal risks of investing in the Fund. The order of the below risk factors does not indicate the significance of any particular risk factor.

■ Commodities Related Investments Risk — Exposure to the commodities markets may subject the Fund to greater volatility than investments in traditional securities. The value of commodity-linked derivative investments may be affected by changes in overall market movements, commodity index volatility, changes in interest rates, or factors affecting a particular industry or commodity, such as drought, floods, weather, embargoes, tariffs and international economic, political and regulatory developments.

- Convertible Securities Risk The market value of a convertible security performs like that of a regular debt security; that is, if market interest rates rise, the value of a convertible security usually falls. In addition, convertible securities are subject to the risk that the issuer will not be able to pay interest or dividends when due, and their market value may change based on changes in the issuer's credit rating or the market's perception of the issuer's creditworthiness. Since it derives a portion of its value from the common stock into which it may be converted, a convertible security is also subject to the same types of market and issuer risks that apply to the underlying common stock.
- **Derivatives Risk** The Fund's use of derivatives may increase its costs, reduce the Fund's returns and/or increase volatility. Derivatives involve significant risks, including:

*Volatility Risk* — Volatility is defined as the characteristic of a security, an index or a market to fluctuate significantly in price within a short time period. A risk of the Fund's use of derivatives is that the fluctuations in their values may not correlate with the overall securities markets.

Counterparty Risk — Derivatives are also subject to counterparty risk, which is the risk that the other party in the transaction will not fulfill its contractual obligation.

Market and Illiquidity Risk — The possible lack of a liquid secondary market for derivatives and the resulting inability of the Fund to sell or otherwise close a derivatives position could expose the Fund to losses and could make derivatives more difficult for the Fund to value accurately.

*Valuation Risk* — Valuation may be more difficult in times of market turmoil since many investors and market makers may be reluctant to purchase complex instruments or quote prices for them.

Hedging Risk — Hedges are sometimes subject to imperfect matching between the derivative and the underlying security, and there can be no assurance that the Fund's hedging transactions will be effective. The use of hedging may result in certain adverse tax consequences.

Tax Risk — Certain aspects of the tax treatment of derivative instruments, including swap agreements and commodity-linked derivative instruments, are currently unclear and may be affected by changes in legislation, regulations or other legally binding authority. Such treatment may be less favorable than that given to a direct investment in an underlying asset and may adversely affect the timing, character and amount of income the Fund realizes from its investments.

Regulatory Risk — Derivative contracts, including, without limitation, swaps, currency forwards and non-deliverable forwards, are subject to regulation under the Dodd-Frank Wall Street Reform and Consumer Protection Act (the "Dodd-Frank Act") in the United States and under comparable regimes in Europe, Asia and other non-U.S. jurisdictions. Under the Dodd-Frank Act, certain derivatives are subject to margin requirements and swap dealers are required to collect margin from the Fund with respect to such derivatives. Specifically, regulations are now in effect that require swap dealers to post and collect variation margin (comprised of specified liquid instruments and subject to a required haircut) in connection with trading of over-the-counter ("OTC") swaps with the Fund. Shares of investment companies (other than certain money market funds) may not be posted as collateral under these regulations. Requirements for posting of initial margin in connection with OTC swaps will be phased-in through at least 2021. In addition, regulations adopted by global prudential regulators that are now in effect require certain bank-regulated counterparties and certain of their affiliates to include in certain financial contracts, including many derivatives contracts, terms that delay or restrict the rights of counterparties, such as the Fund, to terminate such contracts, foreclose upon collateral, exercise other default rights or restrict transfers of credit support in the event that the counterparty and/or its affiliates are subject to certain types of resolution or insolvency proceedings. The implementation of these requirements with respect to derivatives, as well as regulations under the Dodd-Frank Act regarding clearing, mandatory trading and margining of other derivatives, may increase the costs and risks to the Fund of trading in these instruments and, as a result, may affect returns to investors in the Fund.

In November 2019, the Securities and Exchange Commission proposed new regulations governing the use of derivatives by registered investment companies. If adopted as proposed, new Rule 18f-4 would impose limits on the amount of derivatives a fund could enter into, eliminate the asset segregation framework currently used by the funds to comply with Section 18 of the Investment Company Act of 1940, as amended, treat derivatives as senior securities so that a failure to comply with the proposed limits would result in a statutory violation and require funds whose use of derivatives is more than a limited specified exposure amount to establish and maintain a comprehensive derivatives risk management program and appoint a derivatives risk manager.

- **Equity Securities Risk** Stock markets are volatile. The price of equity securities fluctuates based on changes in a company's financial condition and overall market and economic conditions.
- **High Portfolio Turnover Risk** The Fund may engage in active and frequent trading of its portfolio securities. High portfolio turnover (more than 100%) may result in increased transaction costs to the Fund, including brokerage commissions, dealer mark-ups and other transaction costs on the sale of the securities and on reinvestment in

other securities. The sale of Fund portfolio securities may result in the realization and/or distribution to shareholders of higher capital gains or losses as compared to a fund with less active trading policies. These effects of higher than normal portfolio turnover may adversely affect Fund performance.

- Investment Style Risk Under certain market conditions, growth investments have performed better during the later stages of economic expansion. Therefore, this investment style may over time go in and out of favor. At times when the investment style used by the Fund is out of favor, the Fund may underperform other equity funds that use different investment styles.
- Leverage Risk Some transactions may give rise to a form of economic leverage. These transactions may include, among others, derivatives, and may expose the Fund to greater risk and increase its costs. The use of leverage may cause the Fund to liquidate portfolio positions when it may not be advantageous to do so to satisfy its obligations or to meet any required asset segregation requirements. Increases and decreases in the value of the Fund's portfolio will be magnified when the Fund uses leverage.
- Market Risk and Selection Risk Market risk is the risk that one or more markets in which the Fund invests will go down in value, including the possibility that the markets will go down sharply and unpredictably. The value of a security or other asset may decline due to changes in general market conditions, economic trends or events that are not specifically related to the issuer of the security or other asset, or factors that affect a particular issuer or issuers, exchange, country, group of countries, region, market, industry, group of industries, sector or asset class. Local, regional or global events such as war, acts of terrorism, the spread of infectious illness or other public health issues like pandemics or epidemics, recessions, or other events could have a significant impact on the Fund and its investments. Selection risk is the risk that the securities selected by Fund management will underperform the markets, the relevant indices or the securities selected by other funds with similar investment objectives and investment strategies. The Fund seeks to pursue its investment objective by using proprietary models that incorporate quantitative analysis and is subject to "Model Risk" as described below. This means you may lose money.

A recent outbreak of an infectious coronavirus has developed into a global pandemic that has resulted in numerous disruptions in the market and has had significant economic impact leaving general concern and uncertainty. The impact of this coronavirus, and other epidemics and pandemics that may arise in the future, could affect the economies of many nations, individual companies and the market in general ways that cannot necessarily be foreseen at the present time.

■ **Model Risk** — The Fund seeks to pursue its investment objective by using proprietary models that incorporate quantitative analysis. Investments selected using these models may perform differently than as forecasted due to the factors incorporated into the models and the weighting of each factor, changes from historical trends, and issues in the construction and implementation of the models (including, but not limited to, software issues and other technological issues). There is no guarantee that BlackRock's use of these models will result in effective investment decisions for the Fund.

The information and data used in the models may be supplied by third parties. Inaccurate or incomplete data may limit the effectiveness of the models. In addition, some of the data that BlackRock uses may be historical data, which may not accurately predict future market movement. There is a risk that the models will not be successful in selecting investments or in determining the weighting of investment positions that will enable the Fund to achieve its investment objective.

- "New Issues" Risk "New issues" are IPOs of equity securities. Securities issued in IPOs have no trading history, and information about the companies may be available for very limited periods. In addition, the prices of securities sold in IPOs may be highly volatile or may decline shortly after the IPO.
- Preferred Securities Risk Preferred securities may pay fixed or adjustable rates of return. Preferred securities are subject to issuer-specific and market risks applicable generally to equity securities. In addition, a company's preferred securities generally pay dividends only after the company makes required payments to holders of its bonds and other debt. For this reason, the value of preferred securities will usually react more strongly than bonds and other debt to actual or perceived changes in the company's financial condition or prospects. Preferred securities of smaller companies may be more vulnerable to adverse developments than preferred securities of larger companies.

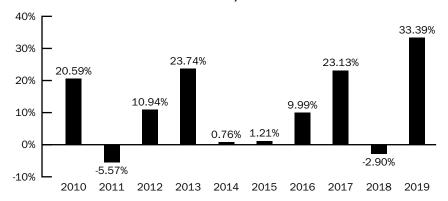
# **Performance Information**

Effective June 12, 2017, the Fund changed its name, investment objective, investment process and investment strategies. Performance for the periods between July 31, 2012 and June 11, 2017 shown below is based on the investment process and investment strategies utilized by the Fund at that time under the name "BlackRock Flexible Equity Fund."

Effective July 31, 2012, the Fund changed its investment objective and its investment strategies. Performance for the periods prior to July 31, 2012 shown below is based on the investment strategies utilized by the Fund at that time, which focused on investing in equity securities issued by U.S. mid-capitalization value companies.

The returns for Class R Shares prior to July 30, 2010 (the date Class R Shares commenced operations) are based on the Fund's Investor A Shares adjusted to reflect the class specific fees applicable to Class R Shares and do not reflect any Investor A Shares front-end sales charges, which are not applicable to Class R Shares. The information shows you how the Fund's performance has varied year by year and provides some indication of the risks of investing in the Fund. The table compares the Fund's performance to that of the Russell 1000 Growth Index. To the extent that dividends and distributions have been paid by the Fund, the performance information for the Fund in the chart and the table assumes reinvestment of the dividends and distributions. As with all such investments, past performance (before and after taxes) is not an indication of future results. Sales charges are not reflected in the bar chart. If they were, returns would be less than those shown. However, the table includes all applicable fees and sales charges. If BlackRock and its affiliates had not waived or reimbursed certain Fund expenses during these periods, the Fund's returns would have been lower. Updated information on the Fund's performance, including its current net asset value, can be obtained by visiting http://www.blackrock.com or can be obtained by phone at (800) 882-0052.

# Investor A Shares ANNUAL TOTAL RETURNS BlackRock Advantage Large Cap Growth Fund As of 12/31



During the ten-year period shown in the bar chart, the highest return for a quarter was 15.73% (quarter ended March 31, 2019) and the lowest return for a quarter was -22.13% (quarter ended September 30, 2011). The year-to-date return as of June 30, 2020 was 9.04%.

As	of	12	/31	/19

Average Annual Total Returns	1 Year	5 Years	10 Years
BlackRock Advantage Large Cap Growth Fund — Investor A Shares			
Return Before Taxes	26.38%	10.96%	10.23%
Return After Taxes on Distributions	25.14%	9.36%	8.89%
Return After Taxes on Distributions and Sale of Fund Shares	16.43%	8.23%	7.99%
BlackRock Advantage Large Cap Growth Fund — Investor C Shares			
Return Before Taxes	31.47%	11.32%	9.99%
BlackRock Advantage Large Cap Growth Fund — Institutional Shares			
Return Before Taxes	33.66%	12.48%	11.17%
BlackRock Advantage Large Cap Growth Fund — Class R Shares			
Return Before Taxes	33.10%	11.83%	10.46%
Russell 1000 Growth Index			
(Reflects no deduction for fees, expenses or taxes)	36.39%	14.63%	15.22%

After-tax returns are calculated using the historical highest individual federal marginal income tax rates and do not reflect the impact of state and local taxes. Actual after-tax returns depend on the investor's tax situation and may differ from those shown, and the after-tax returns shown are not relevant to investors who hold their shares through tax-deferred arrangements, such as 401(k) plans or individual retirement accounts. After-tax returns are shown for Investor A Shares only, and the after-tax returns for Investor C, Institutional and Class R Shares will vary.

# Investment Manager

The Fund's investment manager is BlackRock Advisors, LLC (previously defined as "BlackRock").

# **Portfolio Managers**

	Portfolio Manager	
Name	of the Fund Since	Title
Raffaele Savi	2017	Managing Director of BlackRock, Inc.
Travis Cooke, CFA	2017	Managing Director of BlackRock, Inc.
Richard Mathieson	2017	Managing Director of BlackRock, Inc.

#### **Purchase and Sale of Fund Shares**

You may purchase or redeem shares of the Fund each day the New York Stock Exchange is open. To purchase or sell shares you should contact your Financial Intermediary, or, if you hold your shares through the Fund, you should contact the Fund by phone at (800) 441-7762, by mail (c/o BlackRock Funds, P.O. Box 9819, Providence, Rhode Island 02940-8019), or by the Internet at www.blackrock.com. The Fund's initial and subsequent investment minimums generally are as follows, although the Fund may reduce or waive the minimums in some cases:

	Investor A and Investor C Shares	Institutional Shares	Class R Shares
Minimum Initial Investment	\$1,000 for all accounts except:  • \$50, if establishing an Automatic Investment Plan.  • There is no investment minimum for employer-sponsored retirement plans (not including SEP IRAs, SIMPLE IRAs or SARSEPs).  • There is no investment minimum for certain fee-based programs.	There is no minimum initial investment for:  Employer-sponsored retirement plans (not including SEP IRAs, SIMPLE IRAs or SARSEPs), state sponsored 529 college savings plans, collective trust funds, investment companies or other pooled investment vehicles, unaffiliated thrifts and unaffiliated banks and trust companies, each of which may purchase shares of the Fund through a Financial Intermediary that has entered into an agreement with the Fund's distributor to purchase such shares.  Clients of Financial Intermediaries that: (i) charge such clients a fee for advisory, investment consulting, or similar services or (ii) have entered into an agreement with the Fund's distributor to offer Institutional Shares through a no-load program or investment platform. \$2 million for individuals and "Institutional Investors," which include, but are not limited to, endowments, foundations, family offices, local, city, and state governmental institutions, corporations and insurance company separate accounts who may purchase shares of the Fund through a Financial Intermediary that has entered into an agreement with the Fund's distributor to purchase such shares. \$1,000 for:  Clients investing through Financial Intermediaries that offer such shares on a platform that charges a transaction based sales commission outside of the Fund.  Tax-qualified accounts for insurance agents that are registered representatives of an insurance company's broker-dealer that has entered into an agreement with the Fund's distributor to offer Institutional Shares, and the family members of such persons.	\$100 for all accounts.
Minimum Additional Investment	\$50 for all accounts (with the exception of certain employer-sponsored retirement plans which may have a lower minimum).	No subsequent minimum.	No subsequent minimum.

**Investor A and** 


# **Tax Information**


The Fund's dividends and distributions may be subject to U.S. federal income taxes and may be taxed as ordinary income or capital gains, unless you are a tax-exempt investor or are investing through a qualified tax-exempt plan described in section 401(a) of the Internal Revenue Code of 1986, as amended, in which case you may be subject to U.S. federal income tax when distributions are received from such tax-deferred arrangements.

# Payments to Broker/Dealers and Other Financial Intermediaries

If you purchase shares of the Fund through a Financial Intermediary, the Fund and BlackRock Investments, LLC, the Fund's distributor, or its affiliates may pay the Financial Intermediary for the sale of Fund shares and related services. These payments may create a conflict of interest by influencing the Financial Intermediary and your individual financial professional to recommend the Fund over another investment.

Ask your individual financial professional or visit your Financial Intermediary's website for more information.





INVESTMENT COMPANY ACT FILE # 811-05742 SPRO-ALCG-0920



